



Colonoscopy Report 結腸鏡檢查報告

Procedure Date	06-Aug-2019	Time Start	10:05
Referring Provider	CUMC	Sedation	MAC
Chief Endoscopist	Tom Cheung	Anesthesiologist	
Indication	Abdominal mass	Assisting Nurse	Connie Chu

INDSS This is indication optional content for the test new report preview la. How about the new preview? Do you like it?
This is indication optional content for the test new report preview la. How about the new preview? Do you like it? This is
indication optional content for the test new report preview la. How about the new preview? Do you like it?

Instrument

0105 Colonoscope CF-HQ190 -TEST 100005

Medication

hydrocortisone (sodium succinate) 12 mg (SC bolus injection)	lansoprazole 80 mg (PO)
sodium chloride 0.9% 100 ml (SC bolus injection)	gentamicin (sulfate) 100 mg (IV continuous infusion)
amiodarone hydrochloride 150 mg (haemodialysis catheter lock)	calamine null null (topical)
glucose 10% 2 ml (IV continuous infusion)	potassium chloride 12 mL (IV continuous infusion)
ketorolac tromethamine 30 mg (IV patient-controlled anesthesia)	Refer to Anaesthesia Record

Colonoscopy Quality Indicator :

Quality of Bowel Preparation : Inadequate	Boston Bowel Preparation Scale (BBPS) : 9 (LC:3, TC:3, RC:3)
Colonoscopy Withdrawal Time : 10 mins	Is Caecum reached? Yes

Findings :

This is test findings A, This is test findings B, This is test findings C, This is test findings D, This is test findings, E, This is test findings F, This is test findings G. This is test findings A, This is test findings B, This is test findings C, This is test findings D, This is test findings, E, This is test findings F, This is test findings G. This is test findings A, This is test findings B, This is test findings C, This is test findings D, This is test findings, E, This is test findings F, This is test findings G. This is test findings A, This is test findings B, This is test findings C, This is test findings D, This is test findings, E, This is test findings F, This is test findings G. This is test findings A, This is test findings B, This is test findings C, This is test findings D, This is test findings, E, This is test findings F, This is test findings G. This is test findings A, This is test findings B, This is test findings C, This is test findings D, This is test findings, E, This is test findings F, This is test findings G. This is test findings A, This is test findings B, This is test findings C, This is test findings D, This is test findings, E, This is test findings F, This is test findings G. This is test findings A, This is test findings B, This is test findings C, This is test findings D, This is test findings, E, This is test findings F, This is test findings G. This is test findings A, This is test findings B, This is test findings C, This is test findings D, This is test findings, E, This is test findings F, This is test findings G. This is test findings A, This is test findings B, This is test findings C, This is test findings D, This is test findings, E, This is test findings F, This is test findings G. This is test findings A, This is test findings B, This is test findings C, This is test findings D, This is test findings, E, This is test findings F, This is test findings G. This is test findings A, This is test findings B, This is test findings C, This is test findings D, This is test findings, E, This is test findings F, This is test findings G. This is test findings A, This is test findings B, This is test findings C, This is test findings D, This is test findings, E, This is test findings F, This is test findings G. And this is end.

Diagnosis :

J00 Acute nasopharyngitis, Diagnosis This is optional content A, This is optional content B, This is optional content C, This is optional content D, This is optional content E, This is optional content F, This is optional content G. This is optional content A, This is optional content B, This is optional content C, This is optional content D, This is optional content E, This



Chen Da Ming

陳大明

M/31y

A123456(7)

OP-20-000022-1

DOB : 01-Jan-1990

ADM :



Colonoscopy Report 結腸鏡檢查報告

Procedure Date 06-Aug-2019

Time Start

10:05

Diagnosis :

is optional content F, This is optional content G. And this is the end.

Procedure :

Colostomy, Procedure This is optional content A, This is optional content B, This is optional content C, This is optional content D, This is optional content E, This is optional content F, This is optional content G. This is optional content A, This is optional content B, This is optional content C, This is optional content D, This is optional content E, This is optional content F, This is optional content G. And this is the end.

Management Plan :

This is a management plan for test A, This is a management plan for test B, This is a management plan for test C, This is a management plan for test D, This is a management plan for test E. This is a management plan for test A2, This is a management plan for test B2, This is a management plan for test C2, This is a management plan for test D2, This is a management plan for test E2. And this is the end.



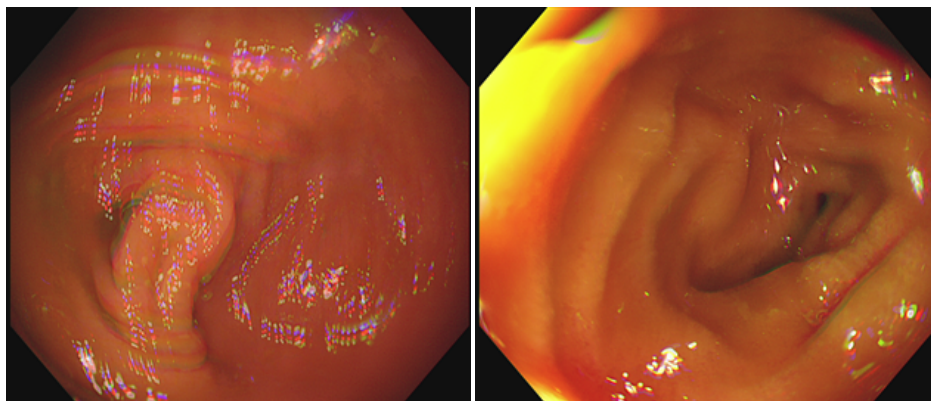
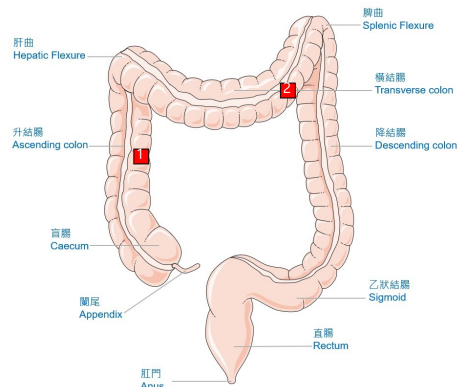


Colonoscopy Report 結腸鏡檢查報告

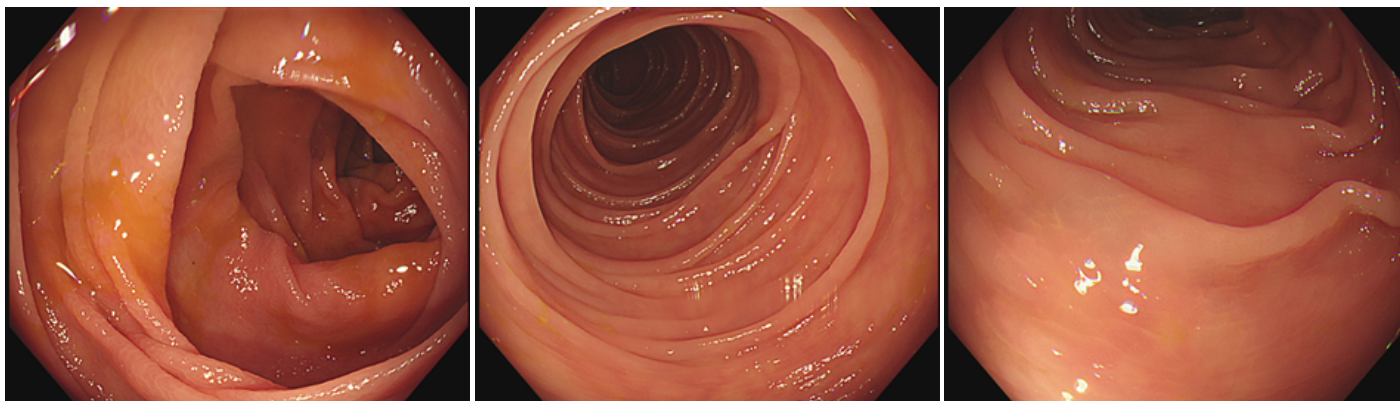
Procedure Date 06-Aug-2019

Time Start

10:05



1



2



Chen Da Ming

陳大明

M/31y

A123456(7)

OP-20-000022-1

DOB : 01-Jan-1990

ADM :

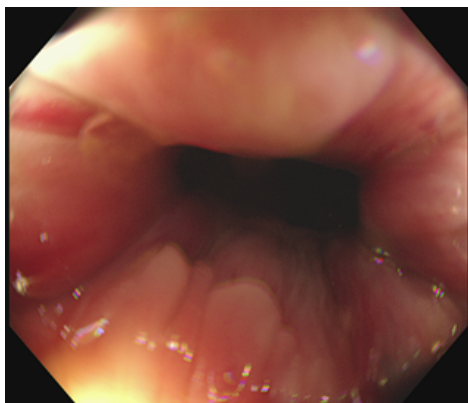


Colonoscopy Report 結腸鏡檢查報告

Procedure Date 06-Aug-2019

Time Start

10:05



Chen Da Ming

陳大明

M/31y

A123456(7)

OP-20-000022-1

DOB : 01-Jan-1990

ADM :



Colonoscopy Report 結腸鏡檢查報告

Procedure Date 06-Aug-2019

Time Start

10:05

Lab Record

Specimen No.	Lab test description	Specified location	Discipline	Preparation	Remarks
CUHSP0833205852	Frozen Section, Adrenal gland	test	APS	Fresh	test
CUHSP7386673712	Frozen Section, Adrenal gland	test	APS	Fresh	test
CUHSP9920349272	Frozen Section, Adrenal gland	test	APS	Fresh	test

Consumable Record

Item Description	Qty
GEN,RADConsumable1	1
GEN,RADConsumable2	3
Consumable Range	2
Consignment 1	10

Signature :

Endorsed by : Tom Cheung

Approved on : 26-Mar-2021 10:09:02

Page 5 of 5



EDC-COLO-004-E-V01-202003013