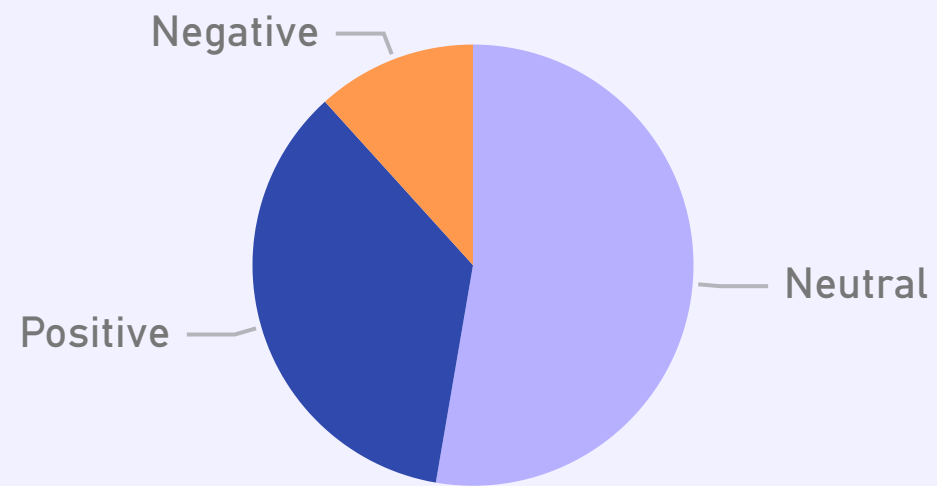



Random Tweets Analysis



Date

12/1/2022

12/6/2022



162.50K

count of tweets

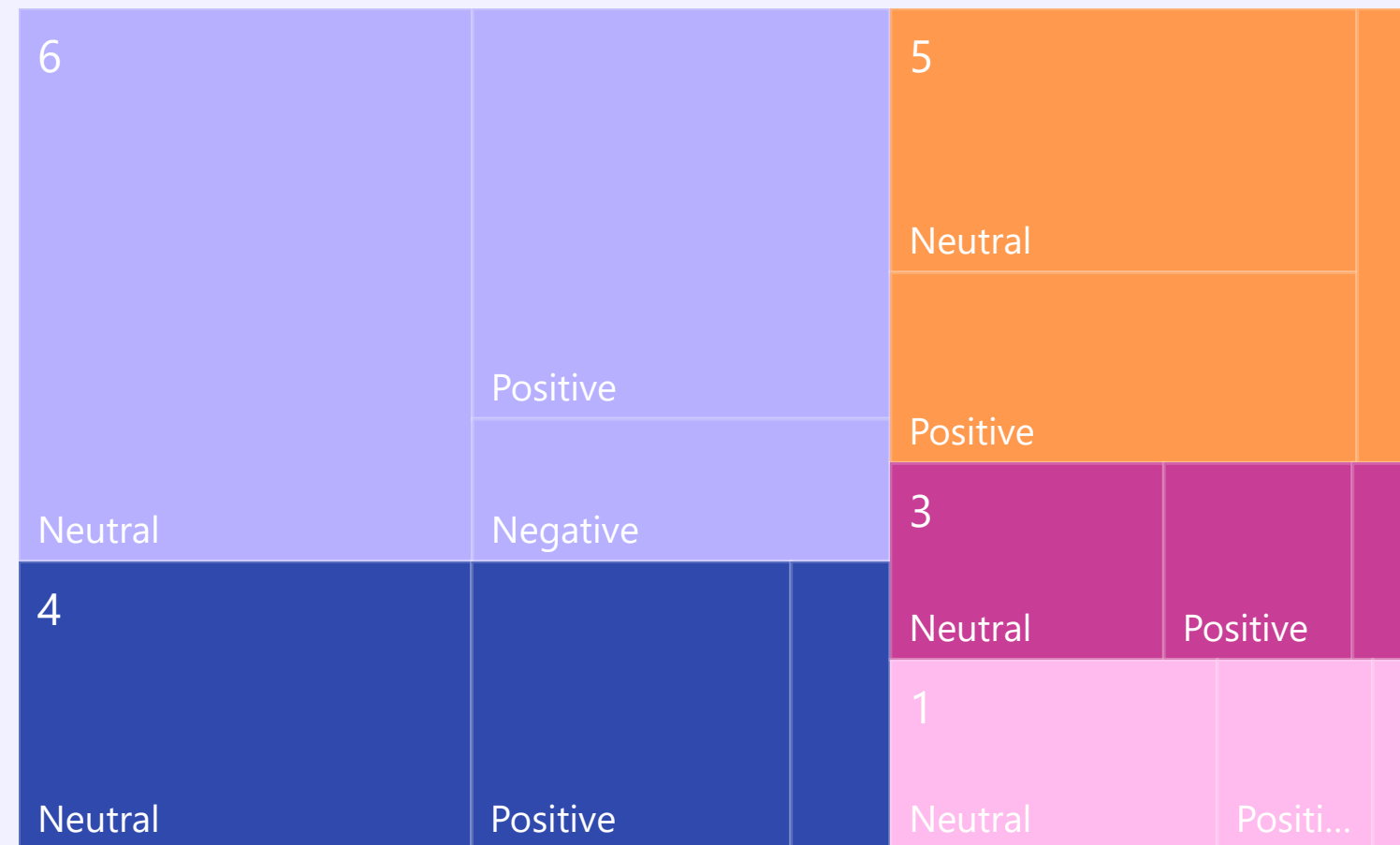
202K

count of retweets

411

count of likes

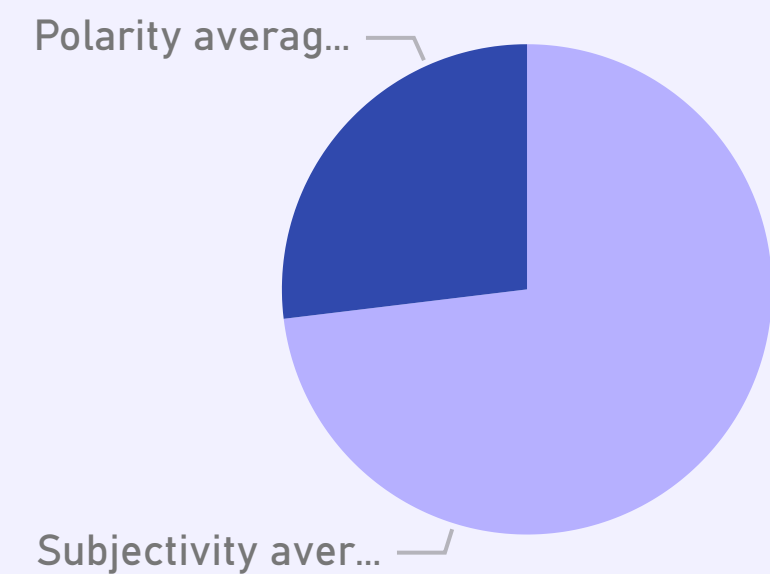
Count of Sentiment by Day



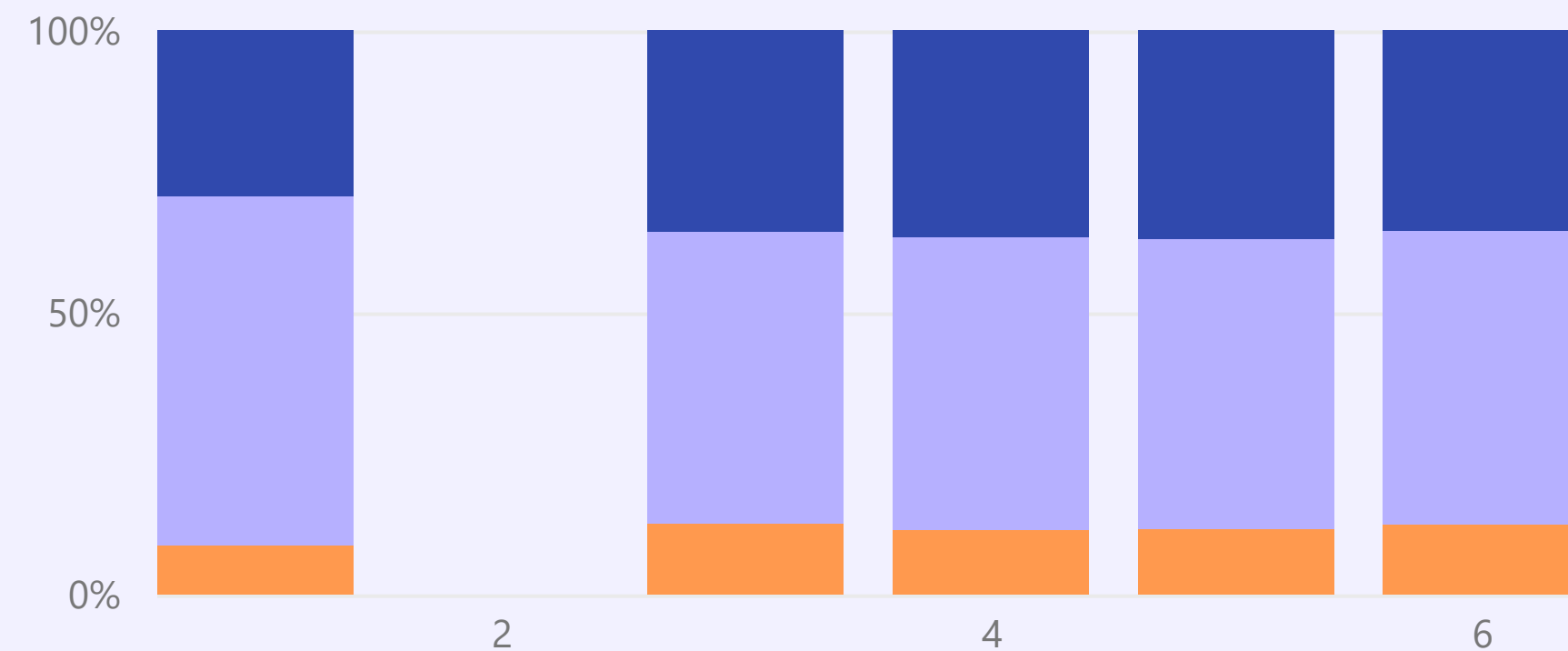
Most used words



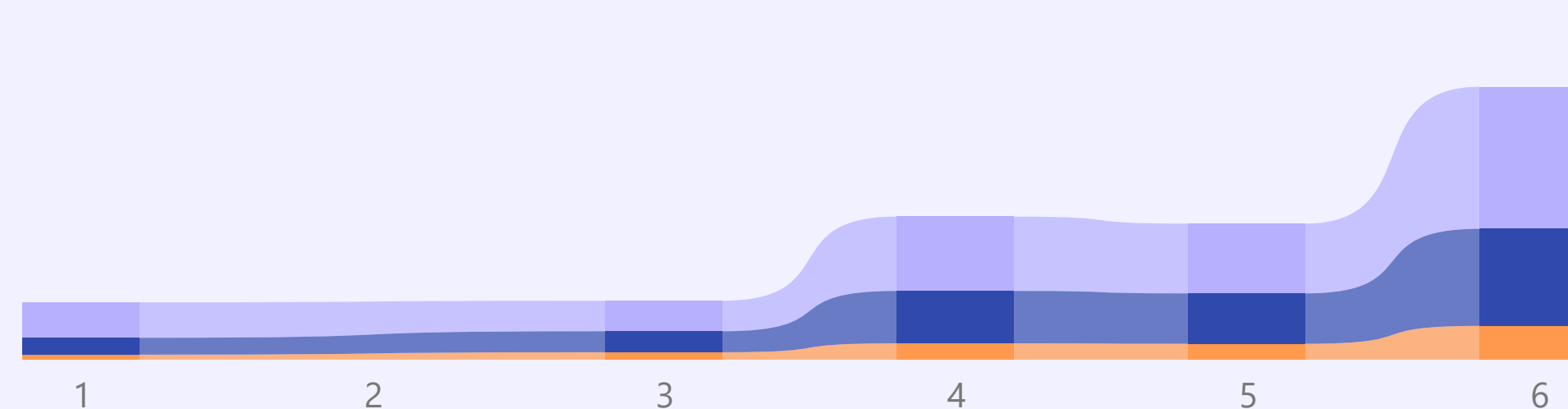
Average Subjectivity and Polarity by Tweets



Percentage of Sentiment by Day



Count of Subjectivity by Day



Analysis	Count of Subjectivity
Negative	19035
Neutral	85636
Positive	57827
Total	162498

Day	Count of cleanedTweets
1	13932
3	14314
4	34790
5	33080
6	66382
Total	162498

Day	Negative	Neutral	Positive	Total
1	1212	8621	4099	13932
3	1794	7411	5109	14314
4	3969	18077	12744	34790
5	3854	16971	12255	33080
6	8206	34556	23620	66382
Total	19035	85636	57827	162498

SUMMARY

- . The most recent Count of Subjectivity anomaly was on Thursday, January 6, 2022, when the record of Negative tweets had a high of 8,206.
- . Across Analysis, Neutral tweets had the most interesting recent trend and started trending up on Monday, January 3, 2022, rising by 366.28% (27,145) in 3 days.
- . Neutral tweets had the highest Count of Subjectivity at 85,636, followed by Positive at 57,827 and Negative at 19,035.
- . Neutral tweets accounted for 52.70% of Count of Subjectivity.
- . Count of Subjectivity for Neutral tweets jumped from 7,411 to 34,556 during its steepest incline between Monday, January 3, 2022 and Thursday, January 6, 2022.
- . Count of Subjectivity had three anomalies, a high for Negative tweets on Thursday, January 6, 2022 (8,206), a high for Neutral tweets on Thursday, January 6, 2022 (34,556), and a high for Positive tweets on Thursday, January 6, 2022 (23,620).
- . Negative tweets had the most significant Count of Subjectivity anomaly, a high of 8,206 on Thursday, January 6, 2022.
- . It is safe to say that twitter users become more aggressive by day.