



ASSESSMENT 1 – WPR 252

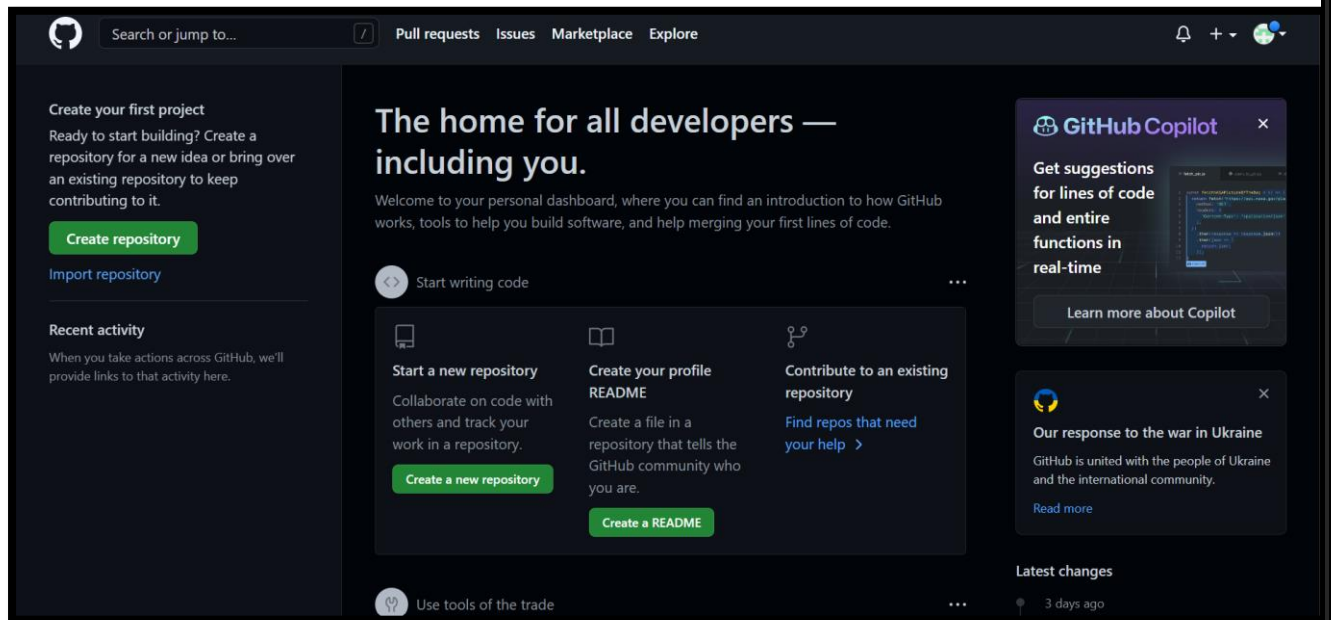
Thabsile Thusi



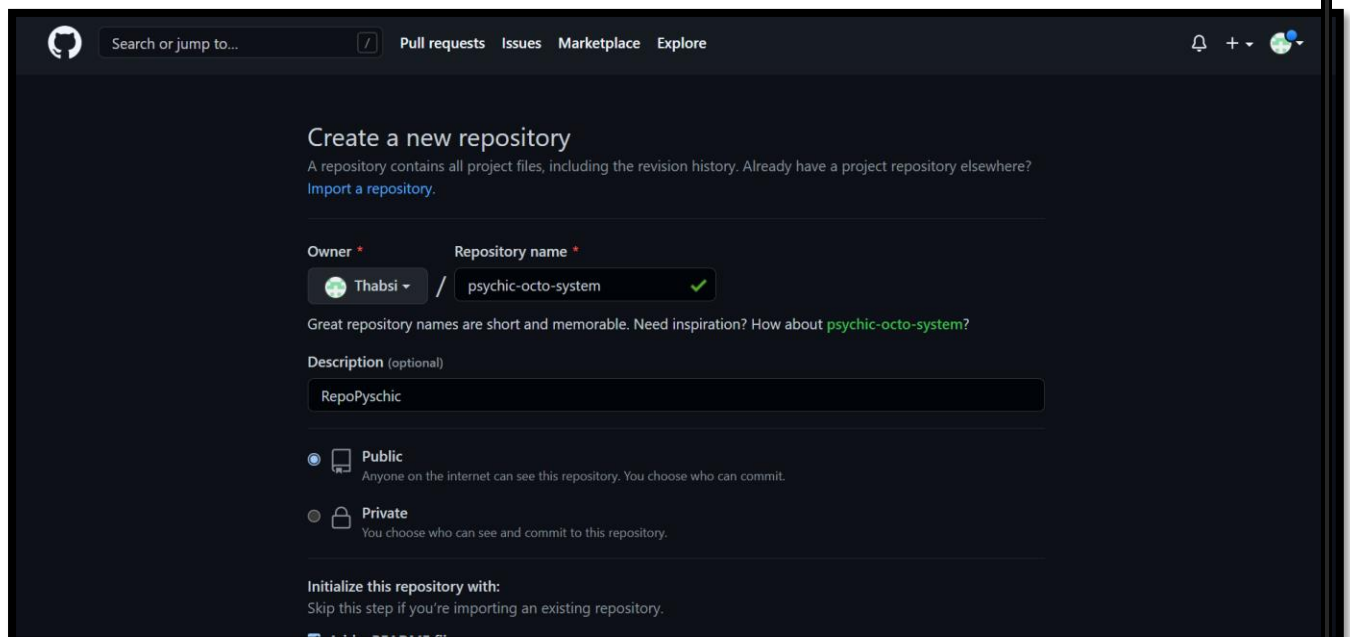
JULY 25, 2022

The steps of GitHub

Step 1: New Start



Step 2: Create a Repository



Great repository names are short and memorable. Need inspiration? How about [psychic-octo-system](#)?

Description (optional)

RepoPyschic

☒ **Public**
Anyone on the internet can see this repository. You choose who can commit.

☐ **Private**
You choose who can see and commit to this repository.

Initialize this repository with:
Skip this step if you're importing an existing repository.

☒ **Add a README file**
This is where you can write a long description for your project. [Learn more.](#)

Add .gitignore
Choose which files not to track from a list of templates. [Learn more.](#)

.gitignore template: **None**

Choose a license
A license tells others what they can and can't do with your code. [Learn more.](#)

License: **None**

This will set `main` as the default branch. Change the default name in your [settings](#).

Step 3:

Search or jump to... Pull requests Issues Marketplace Explore

Thabsi / **psychic-octo-system** Public Pin Unwatch 1 Fork 0 Star 0

<> Code Issues Pull requests Actions Projects Wiki Security Insights Settings

main 1 branch 0 tags Go to file Add file Code

Thabsi Initial commit f28d295 now 1 commit

README.md Initial commit now

README.md

psychic-octo-system

RepoPyschic

About

RepoPyschic

Readme

0 stars

1 watching

0 forks

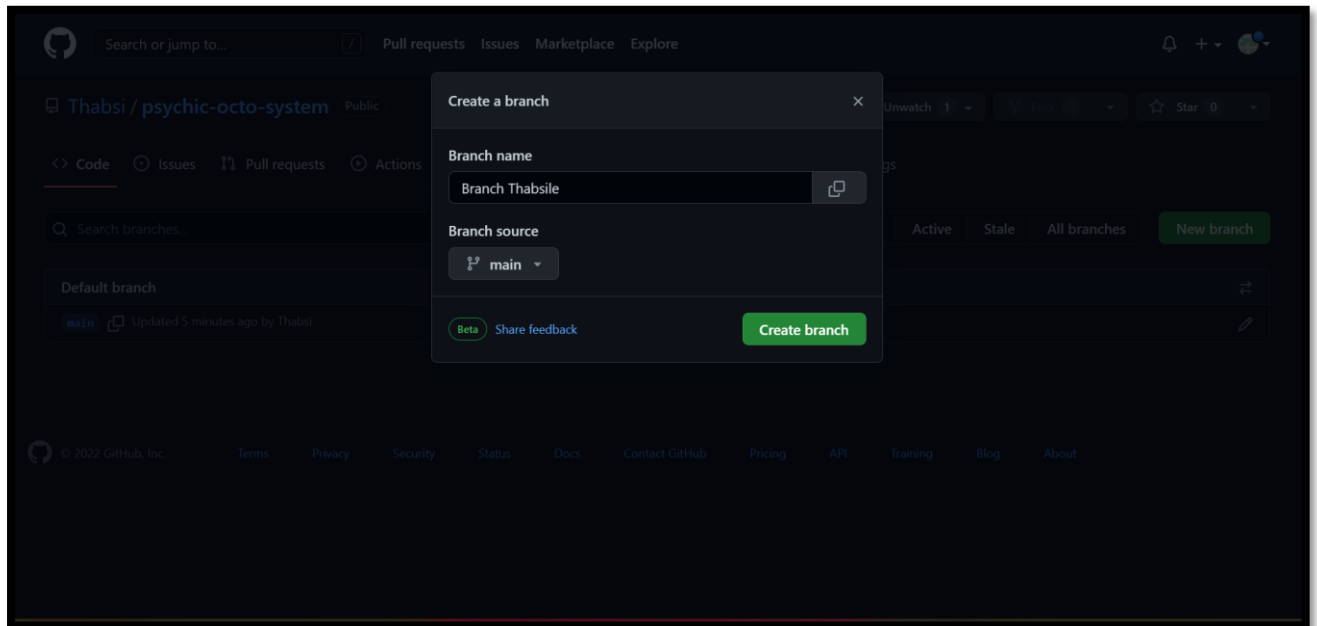
Releases

No releases published

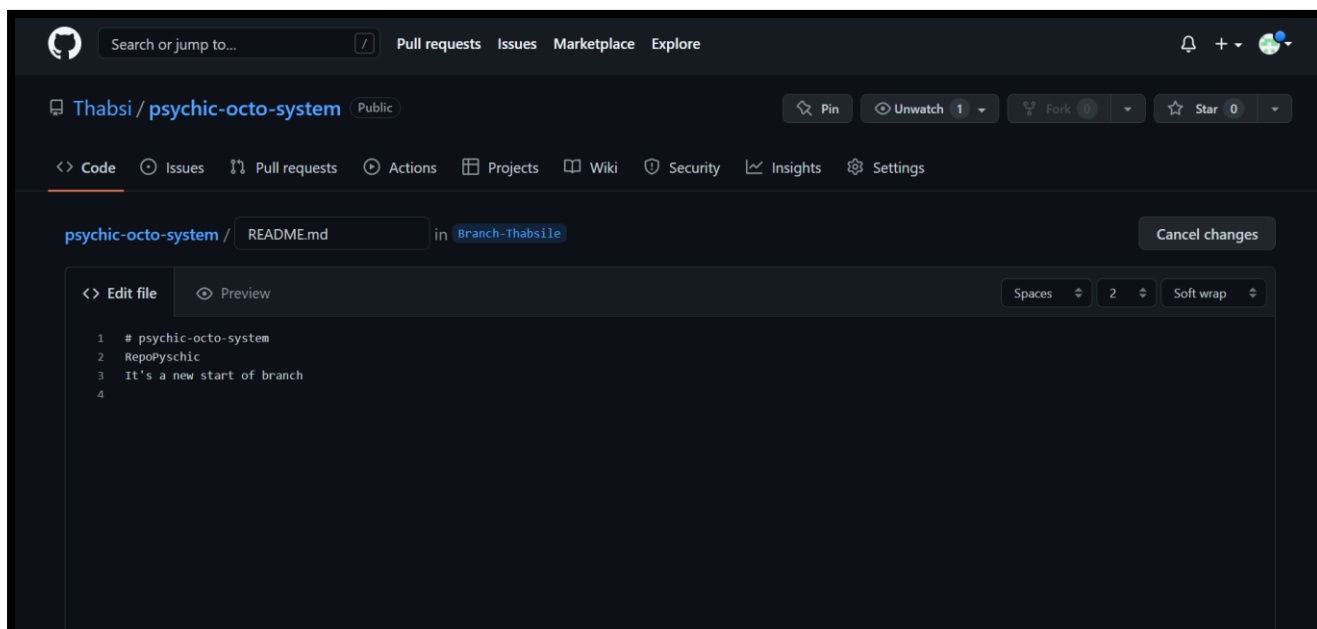
Create a new release

Packages

Step 4: Branch name




Step 5: Start Codes



Step 6: Commits changes

Attach files by dragging & dropping, selecting or pasting them.




Commit changes

Update README.md

Add an optional extended description...

☒ Commit directly to the `Branch-Thabsi1e` branch.
☐ Create a new branch for this commit and start a pull request. [Learn more about pull requests.](#)

Commit changesCancel

 © 2022 GitHub, Inc. [Terms](#) [Privacy](#) [Security](#) [Status](#) [Docs](#) [Contact GitHub](#) [Pricing](#) [API](#) [Training](#) [Blog](#) [About](#)

Discuss and review the changes in this comparison with others. [Learn about pull requests](#) Create pull request


1 commit



1 file changed

1 contributor

Commits on Jul 25, 2022

Update README.md



 Thabsi committed 2 minutes ago

Verified  c7571ff 


Showing 1 changed file with 1 addition and 0 deletions.

Split Unified

1 README.md

  ...

```
... @@ -1,2 +1,3 @@
1 1 # psychic-octo-system
2 2 RepoPsychic
3 + It's a new start of branch
```

 © 2022 GitHub, Inc. [Terms](#) [Privacy](#) [Security](#) [Status](#) [Docs](#) [Contact GitHub](#) [Pricing](#) [API](#) [Training](#) [Blog](#) [About](#)

Step 7:

base: main ← compare: Branch-Thabsile ✓ Able to merge. These branches can be automatically merged.

Update README.md

Write Preview

H B I

Leave a comment

Attach files by dragging & dropping, selecting or pasting them.

Create pull request

Remember, contributions to this repository should follow our [GitHub Community Guidelines](#).

Reviewers

No reviews

Assignees

No one—assign yourself

Labels

None yet

Projects

None yet

Milestone

No milestone

Development

Use **Closing keywords** in the description to automatically close issues.

Helpful resources

Step 8:

Open Update README.md #1

Thabsi wants to merge 1 commit into `main` from `Branch-Thabsile`

No description provided.

Update README.md

Verified c7571ff

Add more commits by pushing to the `Branch-Thabsile` branch on `Thabsi/psychic-octo-system`.

Require approval from specific reviewers before merging

Ensure specific people or teams approve pull requests before they're merged into your main branch.

Add rule Dismiss

Continuous integration has not been set up

GitHub Actions and several other apps can be used to automatically catch bugs and enforce style.

This branch has no conflicts with the base branch

Merging can be performed automatically.

Merge pull request You can also open this in [GitHub Desktop](#) or view [command line instructions](#).

Still in progress? Convert to draft

Assignees

No one—assign yourself

Labels

None yet

Projects

None yet

Milestone

No milestone

Development

Successfully merging this pull request may close these issues.

None yet

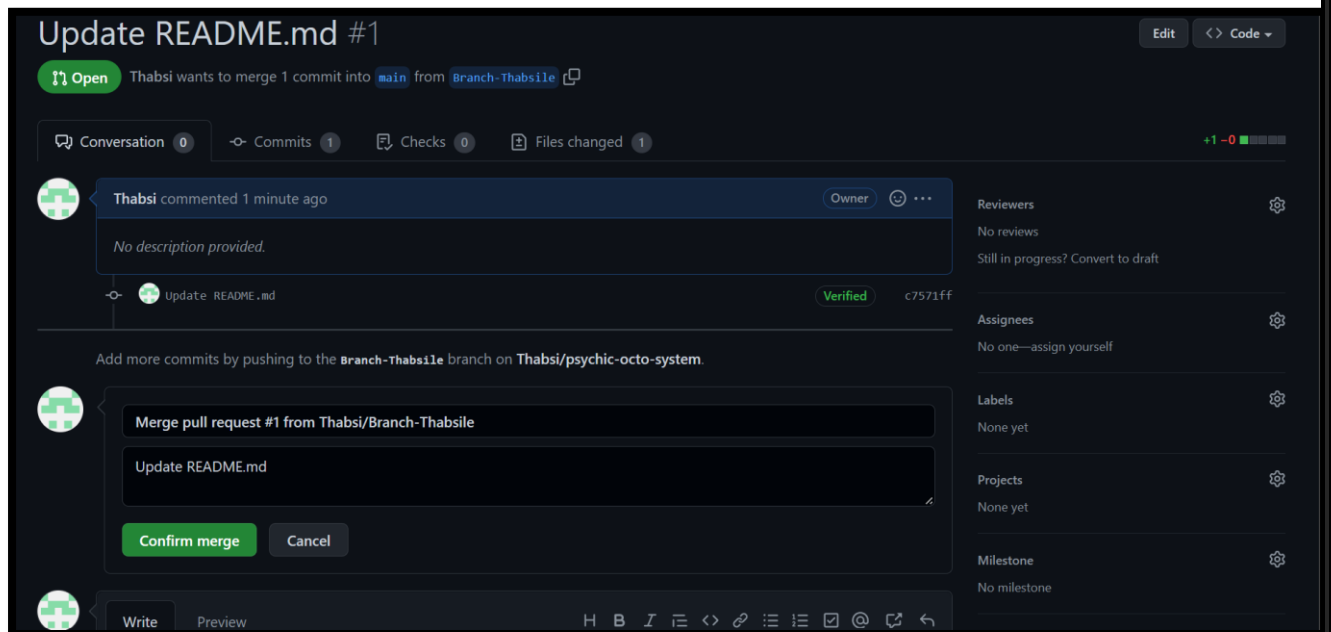
Notifications

Customize

Unsubscribe

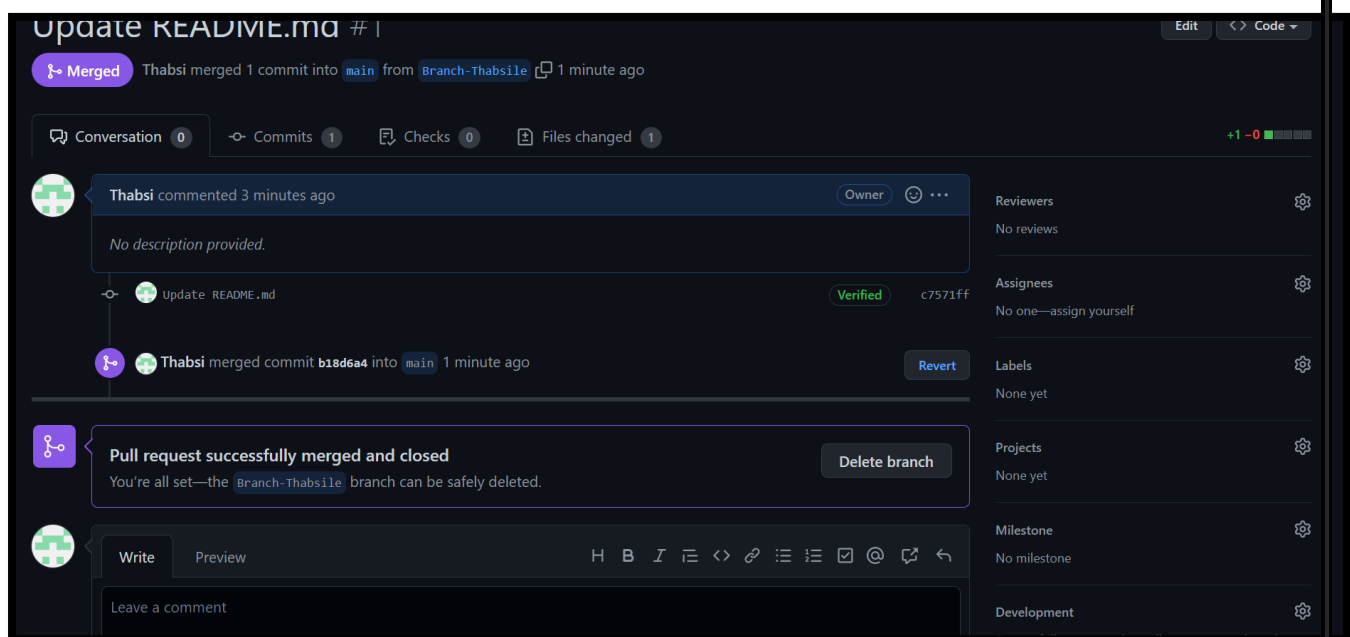
Page 5 | 7

Step 9: Merge Pull Request



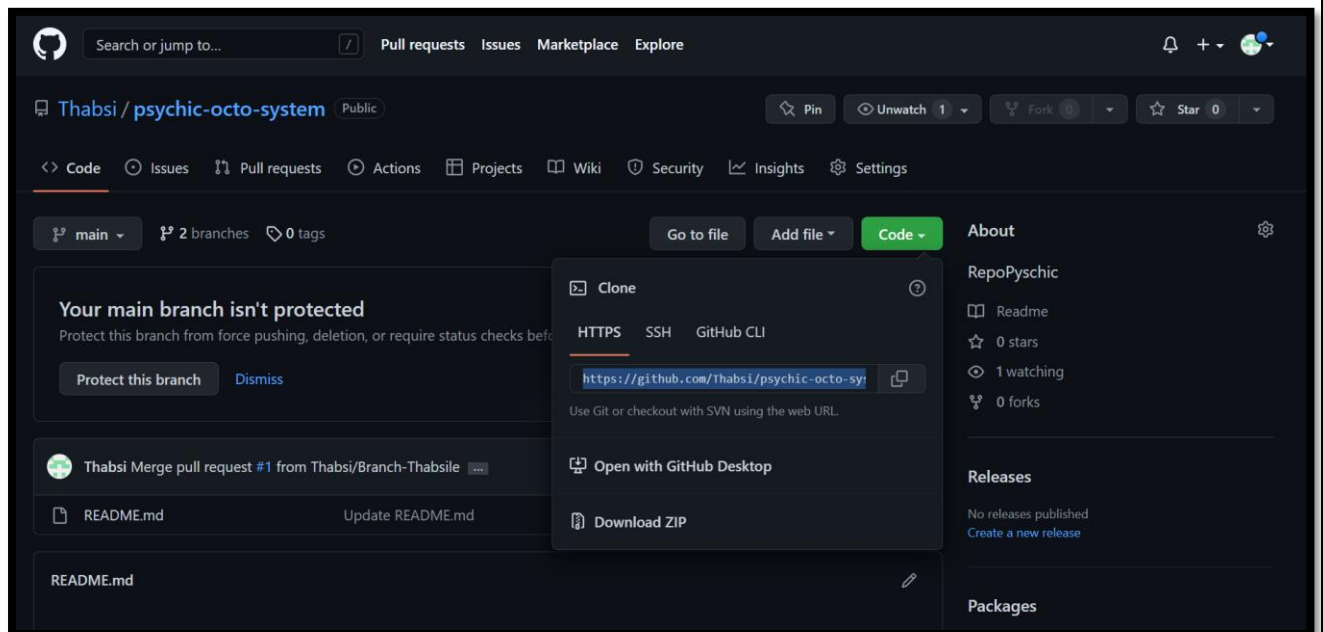
The screenshot shows a GitHub Pull Request titled "Update README.md #1". The status is "Open". The description says "Thabsi wants to merge 1 commit into `main` from `Branch-Thabsile`". The interface includes tabs for Conversation (0), Commits (1), Checks (0), and Files changed (1). A comment from Thabsi, posted 1 minute ago, states "No description provided." Below the comment, a commit titled "Update README.md" is shown with a "Verified" badge and hash `c7571ff`. A merge confirmation dialog is open, showing the merge of pull request #1 from Thabsi/branch-Thabsile, with a "Confirm merge" button and a "Cancel" button. The right sidebar contains settings for Reviewers, Assignees, Labels, Projects, Milestone, and Development.

Step 10: Request Successfully



The screenshot shows the same GitHub Pull Request, but now it is "Merged". The status bar at the top indicates "Merged" and "Thabsi merged 1 commit into `main` from `Branch-Thabsile` 1 minute ago". The commit history now includes the merged commit `b18d6a4` into `main`. A message states "Pull request successfully merged and closed" and "You're all set—the `Branch-Thabsile` branch can be safely deleted." with a "Delete branch" button. The right sidebar settings remain visible.

Step II: The copy on this link



The GitHub of this link

<https://github.com/Thabsi/psychic-octo-system.git>