

HR Analytics: Absenteeism



Avg of Absenteeism
time in hour

6.95

Workload Average/day

271.49K

Number of Children

0

4

Number of Pets

0

8



Employee and Categories

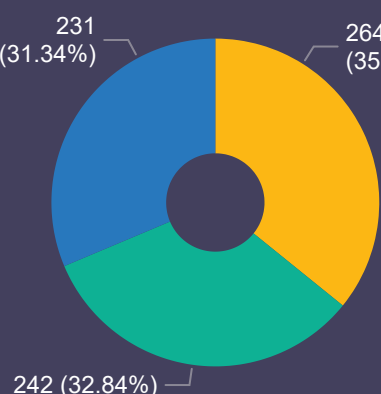
Number of Employees

737

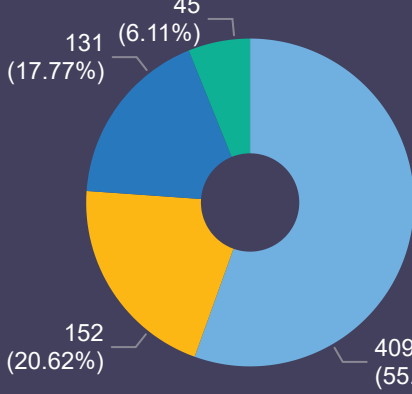
Total hours of
Absenteesim

5124

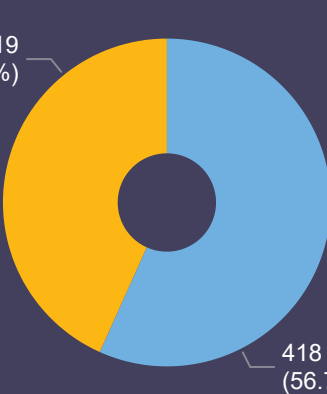
BMI



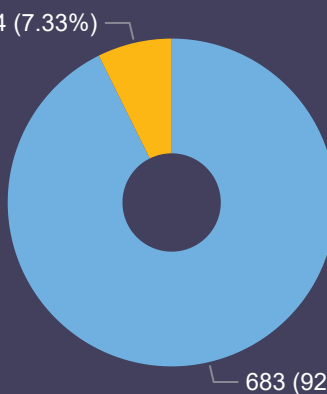
Age



Drinker



Smoker



Trends and Time

Season

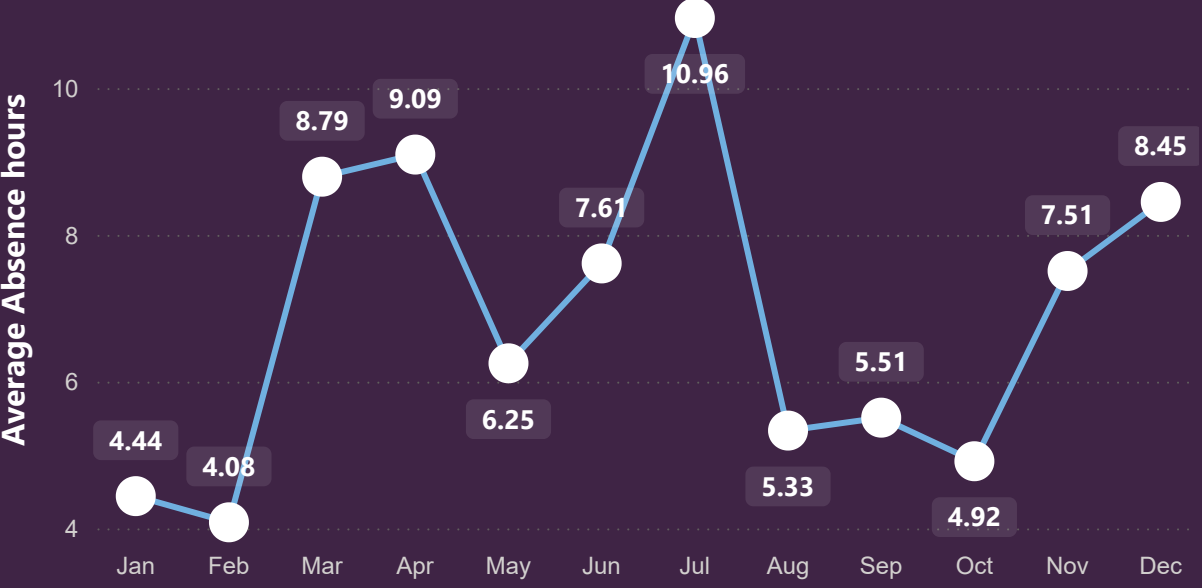
Fall

Summer

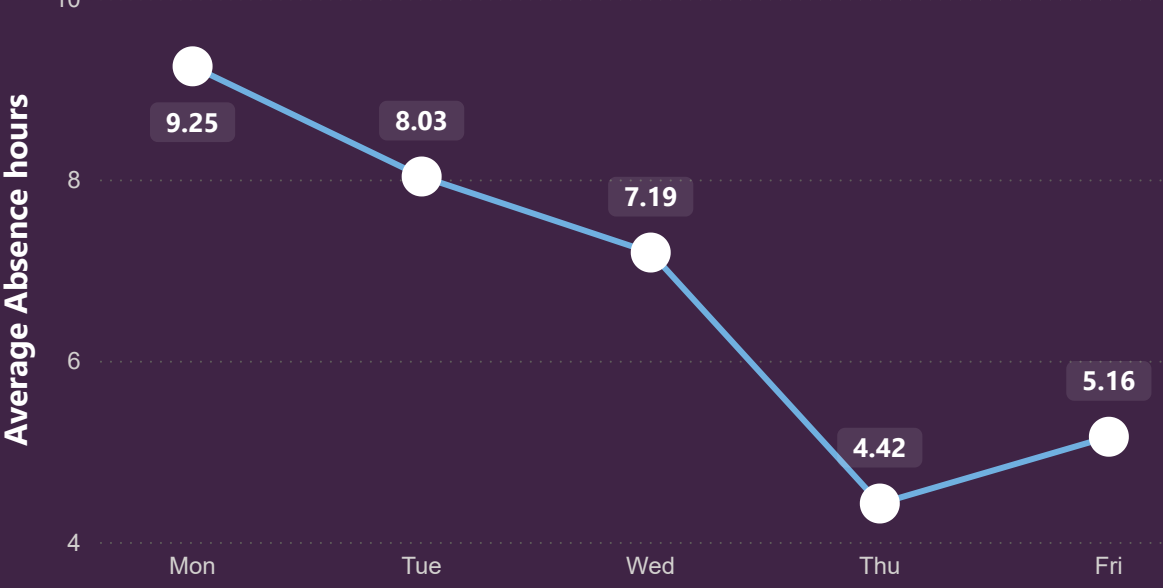
Spring

Winter

Absence by Month



Absence by Weekday



Reasons and Comparison

Seasons

Reason for Absence

Reason

Count of Reason

medical consultation	149
dental consultation	112
physiotherapy	69
Diseases of the musculoskeletal system and connective tissue	55
Injury, poisoning and certain other consequences of external causes	40
Unkown	40
patient follow-up	38
unjustified absence	33
laboratory examination	31
Diseases of the digestive system	26
Diseases of the respiratory system	25
Symptoms, signs and abnormal clinical and laboratory findings, not elsewhere classified	21
Diseases of the genitourinary system	19
Certain infectious and parasitic diseases	16
Diseases of the eye and adnexa	15
Diseases of the nervous system	8
Diseases of the skin and subcutaneous tissue	8
Diseases of the ear and mastoid process	6
Total	737

