

Financial analysis of bank

Industrial & Commercial bank of China is the top bank ..

The total assets of the bank based on country

This graph explains me about the asset proportion of the ban..

This graph explains me about the top banks according to total ass..

Country with total asset using funnel chart

Total asset analysis according to year and quarter



Financial analysis of bank

Industrial & Commercial bank of China is the top bank ..

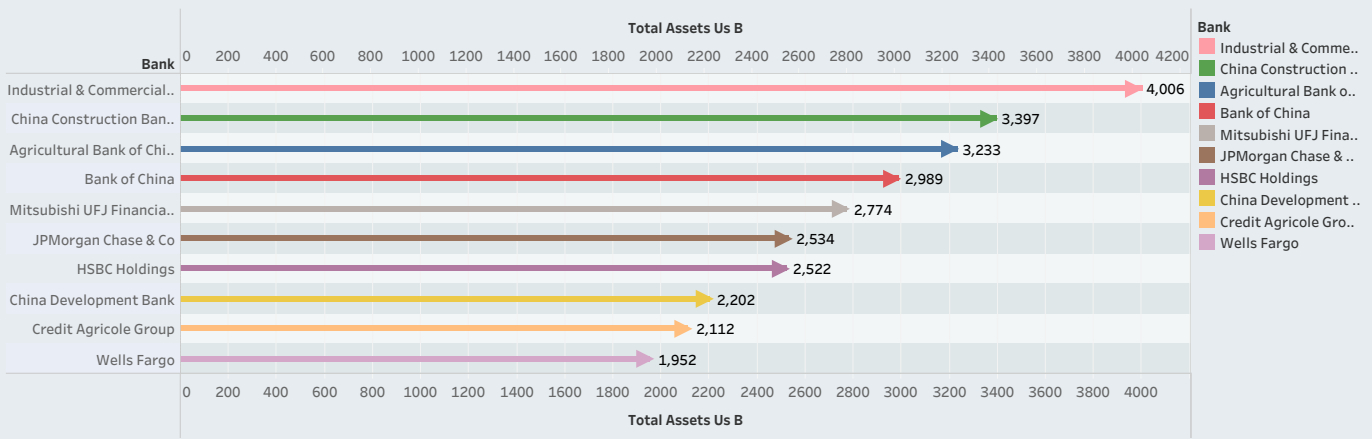
The total assets of the bank based on country

This graph explains me about the asset proportion of the ban..

This graph explains me about the top banks according to total ass..

Country with total asset using funnel chart

Total asset analysis according to year and quarter



Financial analysis of bank

Industrial & Commercial bank of China is the top bank ..

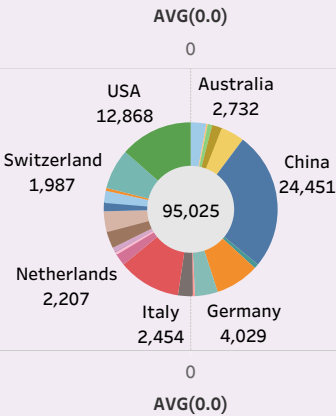
The total assets of the bank based on country

This graph explains me about the asset proportion of the ban..

This graph explains me about the top banks according to total ass..

Country with total asset using funnel chart

Total asset analysis according to year and quarter



Financial analysis of bank

Industrial & Commercial bank of China is the top bank ..

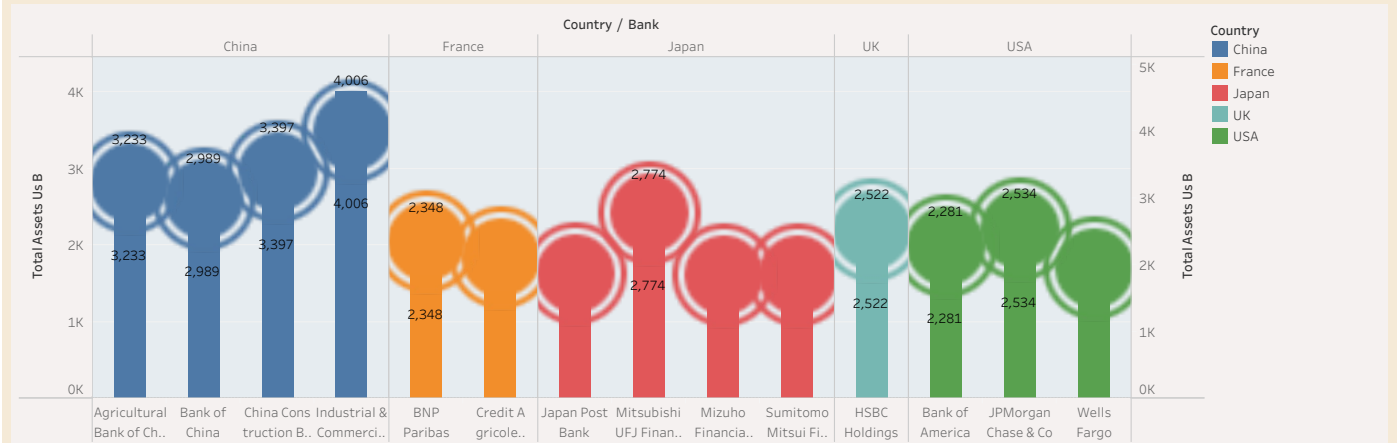
The total assets of the bank based on country

This graph explains me about the asset proportion of the ban..

This graph explains me about the top banks according to total ass..

Country with total asset using funnel chart

Total asset analysis according to year and quarter



Financial analysis of bank

Industrial & Commercial bank of China is the top bank ..

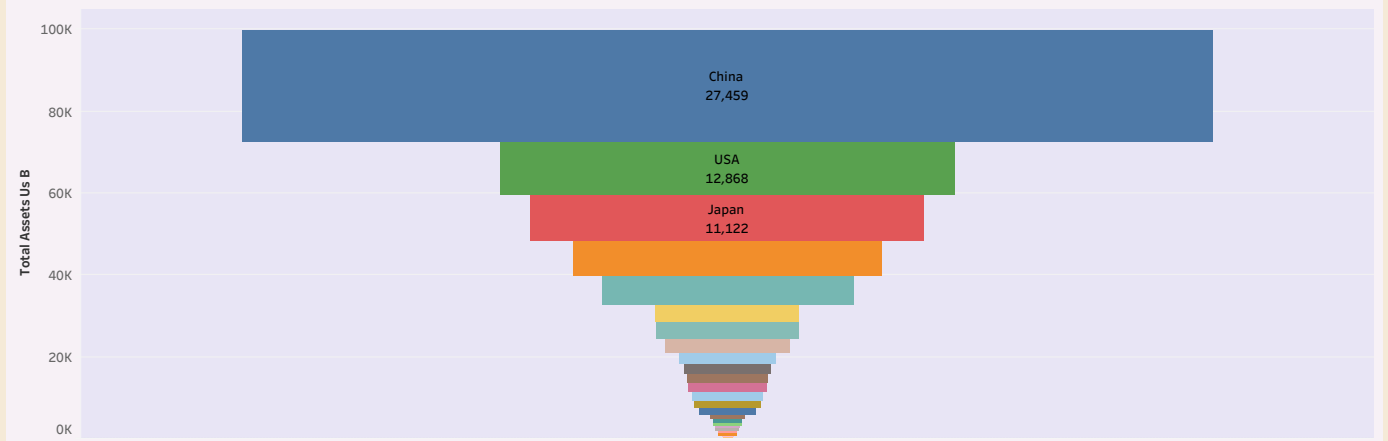
The total assets of the bank based on country

This graph explains me about the asset proportion of the ban..

This graph explains me about the top banks according to total ass..

Country with total asset using funnel chart

Total asset analysis according to year and quarter



Financial analysis of bank

- Industrial & Commercial bank of China is the top bank ..
- The total assets of the bank based on country
- This graph explains me about the asset proportion of the bank..
- This graph explains me about the top banks according to total ass..
- Country with total asset using funnel chart
- Total asset analysis according to year and quarter

