

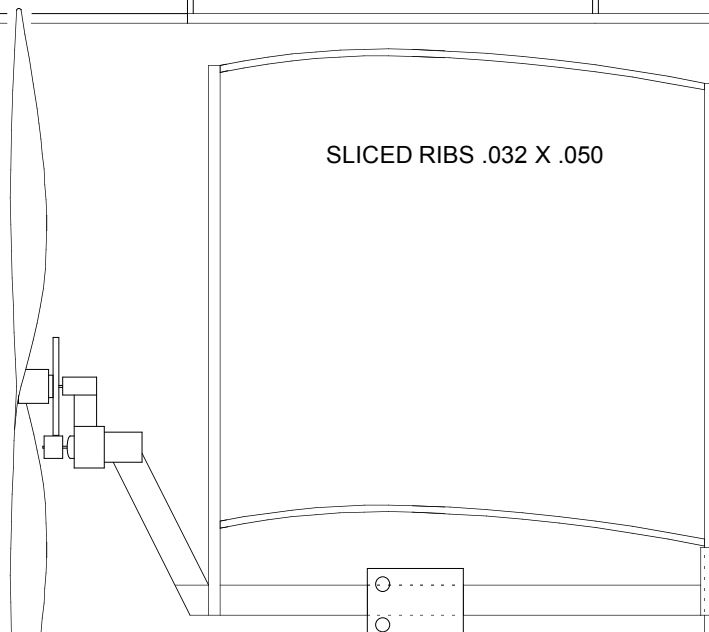
ALL WOOD 4-6 LB.  
CONTEST BALSA

MOTOR, BATTERY AND  
RADIO EQUIPMENT  
FROM PLANTRACO  
BUTTERFLY

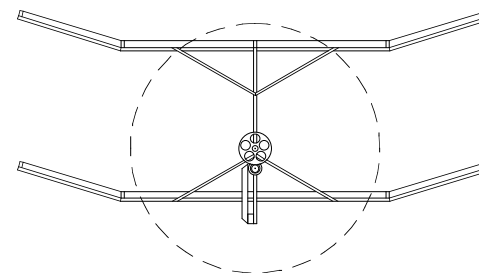
GLUE HINGEACT TO  
RUDDER AND TAIL POST  
AFTER ESTABLISHING  
PROPER DIRECTION OF  
OPERATION.

TRIM TIP RIBS  
AS SHOWN

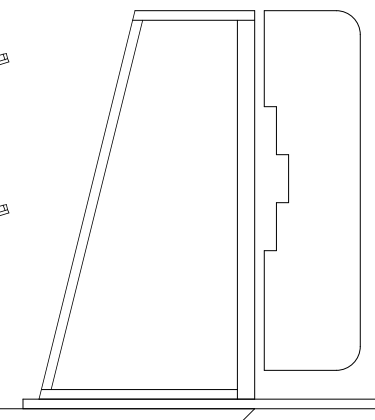
FIN OUTLINE .050 SQ.  
SPAR .050 X .090  
RUDDER .032 SHEET



BRACE WINGS FRONT AND  
REAR AS SHOWN WITH .030 SQ.



TAIL BOOM .093 X .063



WINGSPAN: 7.65 IN  
LENGTH: 8.5 IN  
WING AREA: 38 SQ IN  
WEIGHT: .12 OZ. (3.5 GM)  
WINGLOADING: .45 OZ SQ/FT

THIS PLAN MAY BE PHOTOCOPIED FOR PERSONAL USE ONLY  
ALL COMMERCIAL RIGHTS RESERVED

**PHOENIX**  
DESIGNED AND DRAWN  
BY THAYER SYME

© 2006, MAPLEGATE MEDIA MAY 2006  
AND THAYER SYME ALL RIGHTS RESERVED