

Tables

- Age (bin)
- Date of Join
- Education Qualification
- Emp ID
- first letter filter
- Gender
- Job Title
- My Leave Balance
- Name
- Starting Letter
- Measure Names
- Age
- Leave Balance
- Salary
- data (Count)
- Measure Values

Filters

Marks

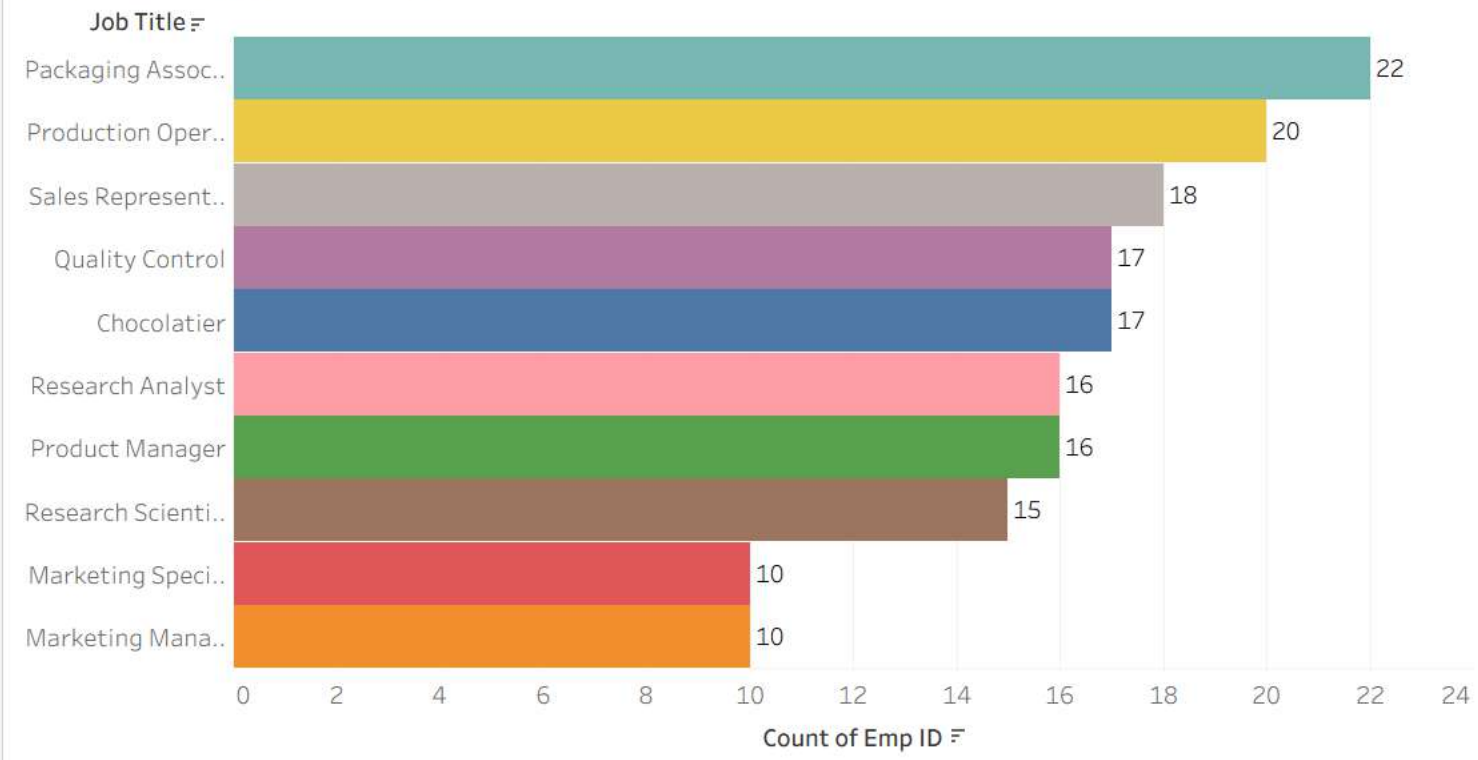
Automatic

Colour Size Label

Detail Tooltip

Job Title

1. How many people are in each job?



Job Title

- Chocolatier
- Marketing Manager
- Marketing Specialist
- Packaging Associate
- Product Manager
- Production Operator
- Quality Control
- Research Analyst
- Research Scientist
- Sales Representative

Data

Analytics

data (hr-data-analysis)

Search

## Tables

Age (bin)  
Date of Join  
Education Qualification  
Emp ID  
first letter filter  
Gender  
Job Title  
My Leave Balance  
Name  
Starting Letter  
Measure Names  
Age  
Leave Balance  
Salary  
data (Count)  
Measure Values

Pages

Columns

Rows

Filters

Marks

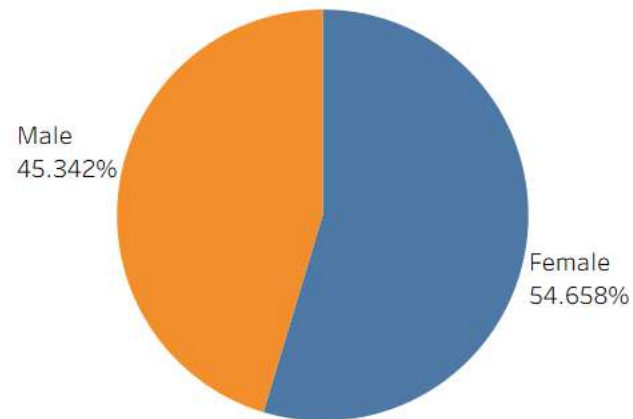
Pie

Colour  
Size  
Label

Detail  
Tooltip  
Angle

Gender  
CNT(Emp ID)  
CNT(data)  
Gender

## 2. Gender Distribution Pie Chart



Gender

Female  
Male

Tables

- Age (bin)
- Date of Join
- Education Qualification
- Emp ID
- first letter filter
- Gender
- Job Title
- My Leave Balance
- Name
- Starting Letter
- Measure Names
- Age
- Leave Balance
- Salary
- data (Count)
- Measure Values

Filters

Marks

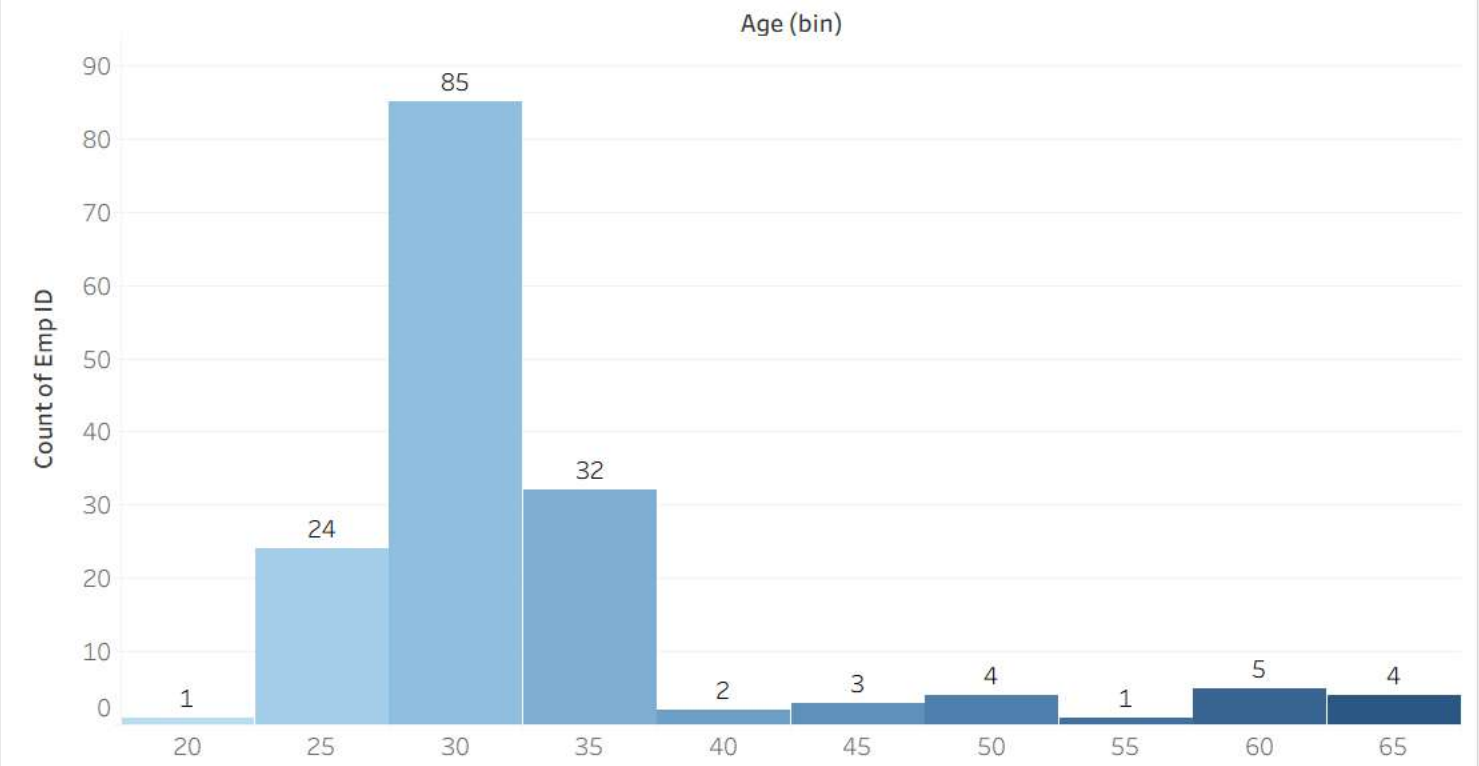
Automatic

Colour Size Label

Detail Tooltip

Age (bin)

3. Age Distribution of Staff (Histogram)



Age (bin)

- 20
- 25
- 30
- 35
- 40
- 45
- 50
- 55
- 60
- 65

Data

Analytics



Pages

Columns

AVG(Salary)

Rows

Job Title

data (hr-data-analysis)

Search



## Tables

Age (bin)  
Date of Join  
Education Qualification  
Emp ID  
first letter filter  
Gender  
Job Title  
My Leave Balance  
Name  
Starting Letter  
Measure Names

Age  
Leave Balance  
Salary  
data (Count)  
Measure Values

Filters

Marks

Automatic



Colour



Size



Label



Detail



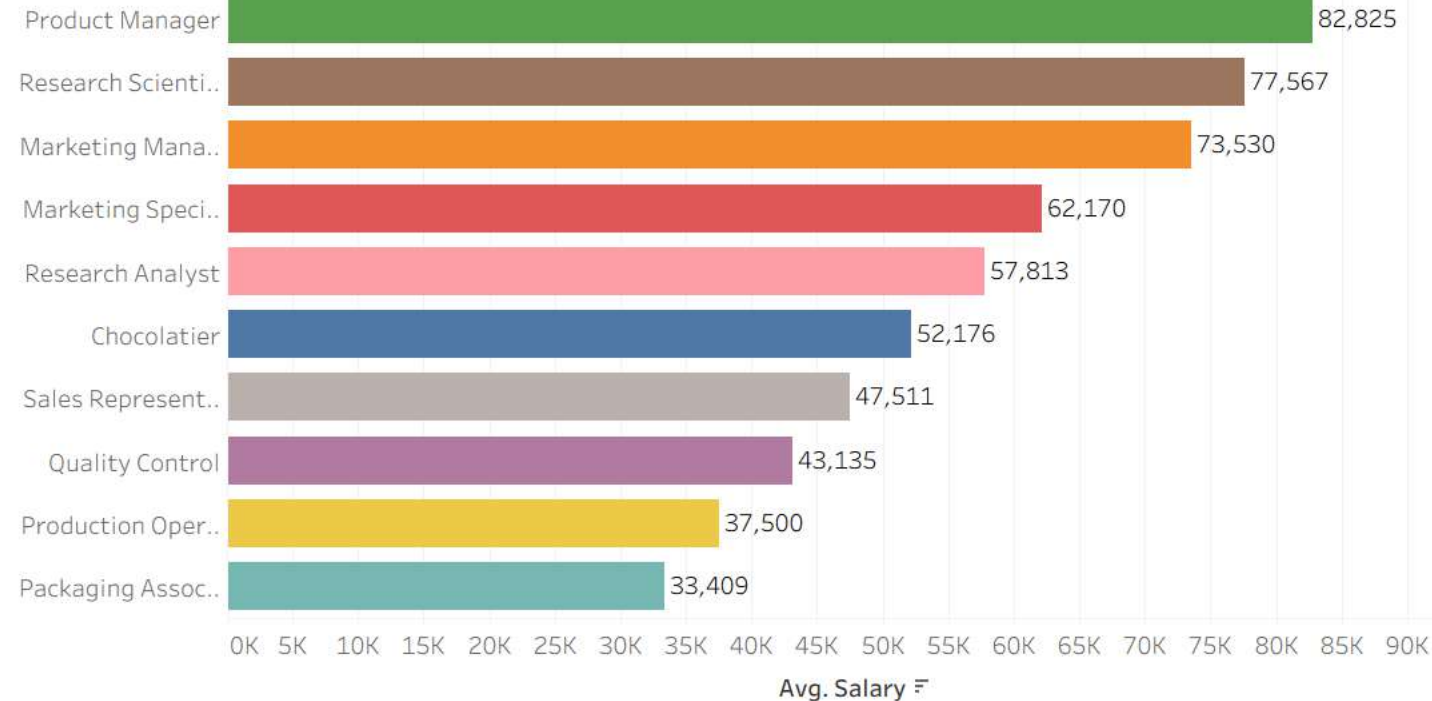
Tooltip



Job Title

## 4. Which Job Pay More?

Job Title



Job Title

Chocolatier  
Marketing Manager  
Marketing Specialist  
Packaging Associate  
Product Manager  
Production Operator  
Quality Control  
Research Analyst  
Research Scientist  
Sales Representative

Tables

- Age (bin)
- Date of Join
- Education Qualification
- Emp ID
- first letter filter
- Gender
- Job Title
- My Leave Balance
- Name
- Starting Letter
- Measure Names
- Age
- Leave Balance
- Salary
- data (Count)
- Measure Values

Filters

- Job Title: Marketing ..
- Emp ID

Marks

Automatic

Colour

Size

Label

Detail

Tooltip

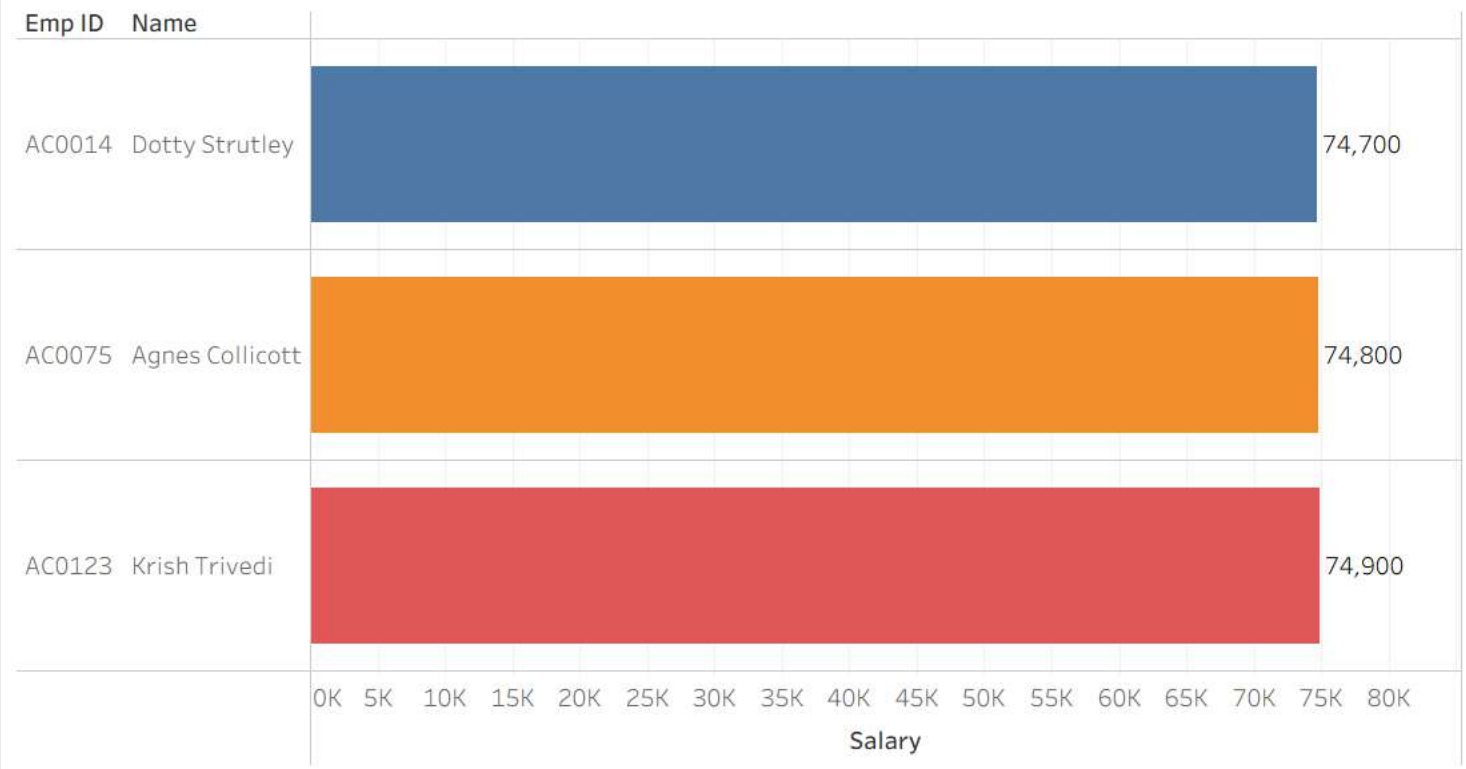
Emp ID

SUM(Salary)

Emp ID

Name

5. Top 3 Earners in the Org



Emp ID

- (All)
- AC0001
- AC0002
- AC0003
- AC0004
- AC0005
- AC0006
- AC0007
- AC0008
- AC0009
- AC0010
- AC0011

Limit

Top 3 by SUM([Salary])

Job Title

Marketing Manager

- Emp ID
- AC0014
- AC0075
- AC0123

Tables

- Age (bin)
- Date of Join
- Education Qualification
- Emp ID
- first letter filter
- Gender
- Job Title
- My Leave Balance
- Name
- Starting Letter
- Measure Names
- Age
- Leave Balance
- Salary
- data (Count)
- Measure Values

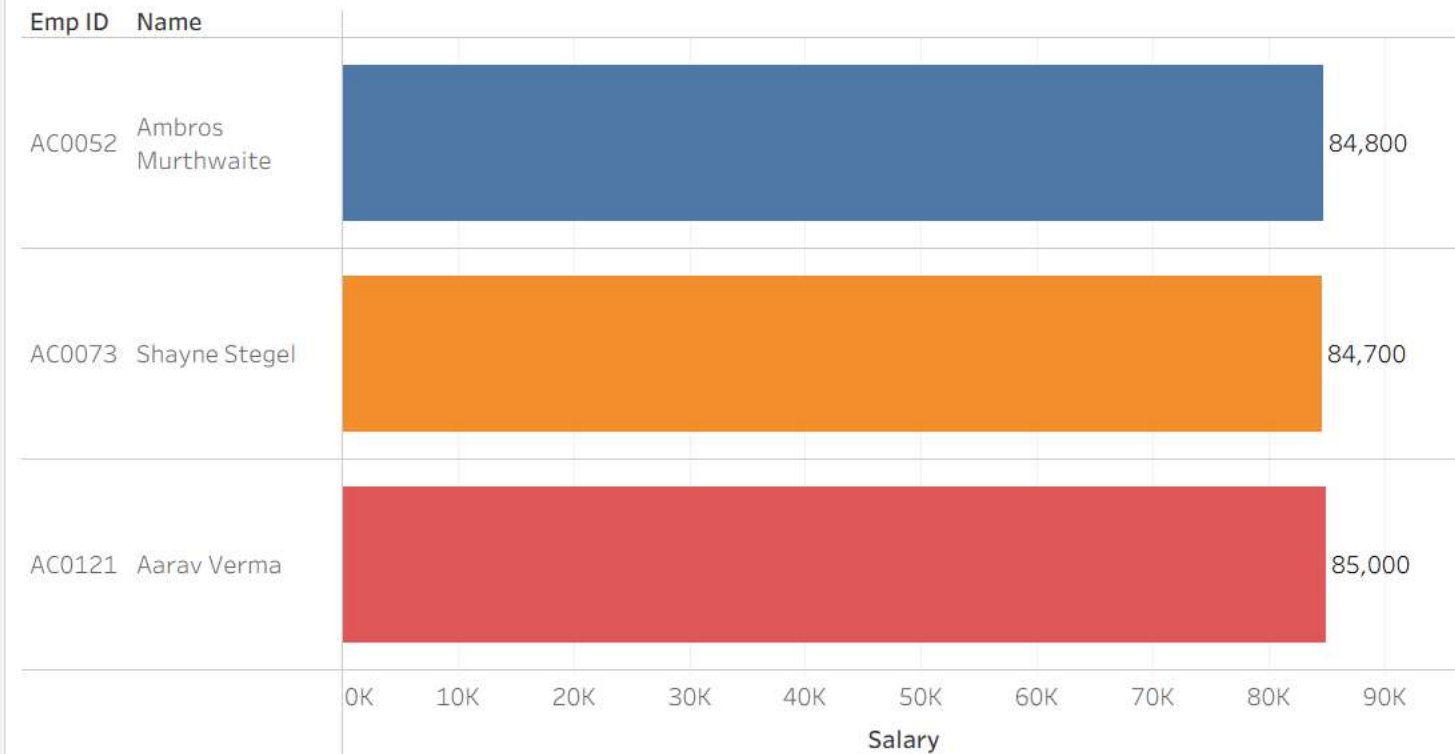
Filters

- Job Title
- Emp ID

Marks

- Automatic
- Colour
- Size
- Label
- Detail
- Tooltip
- Emp ID

5. Top 3 Earners in the Org



Emp ID

- (All)
- AC0001
- AC0002
- AC0003
- AC0004
- AC0005
- AC0006
- AC0007
- AC0008
- AC0009
- AC0010
- AC0011

Limit  
Top 3 by SUM([Salary])

Job Title

(All)

Emp ID

- AC0052
- AC0073
- AC0121



## Tables

- Age (bin)
- Date of Join
- Education Qualification
- Emp ID
- first letter filter
- Gender
- Job Title
- My Leave Balance
- Name
- Starting Letter
- Measure Names
- Age
- Leave Balance
- Salary
- data (Count)
- Measure Values

○ Circle

Colour Size Label

Detail Tooltip

Education Qual..

Education Qual..

Emp ID

Name

## 6. Qualification vs Salary



- Bachelor's Degree
- Diploma
- High School Diploma
- Master's Degree

## Tables

Age (bin)  
Date of Join  
Education Qualification  
Emp ID  
first letter filter  
Gender  
Job Title  
My Leave Balance  
Name  
Starting Letter  
Measure Names  
Age  
Leave Balance  
Salary  
data (Count)  
Measure Values

Gender

Line

Colour

Size

Label

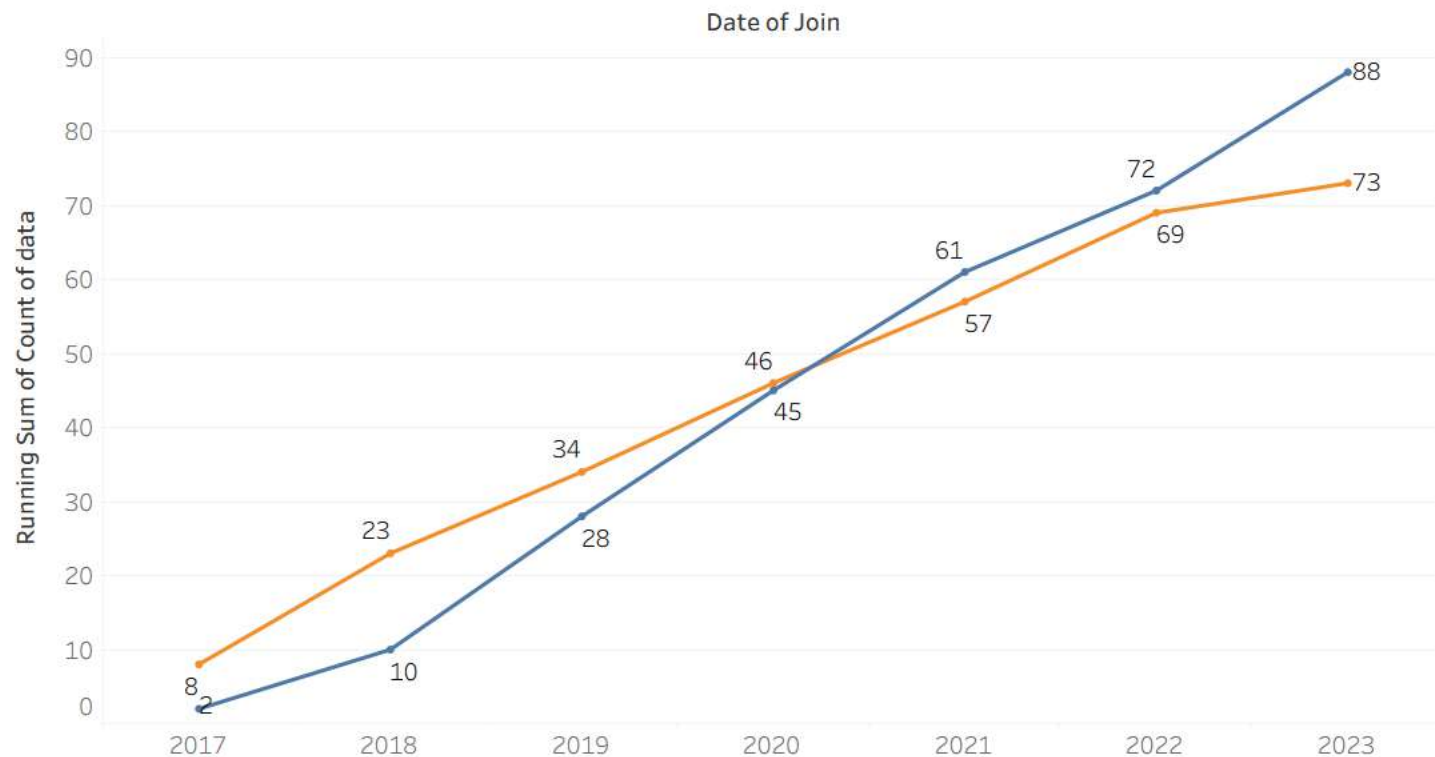
Detail

Tooltip

Path

Gender

## 7. HeadCount Trend Over the Time



Female  
Male



Tables

- Age (bin)
- Date of Join
- Education Qualification
- Emp ID
- first letter filter
- Gender
- Job Title
- My Leave Balance
- Name
- Starting Letter
- Measure Names
- Age
- Leave Balance
- Salary
- data (Count)
- Measure Values

Filters

first letter filter

Marks

Automatic

Colour Size Text

Detail Tooltip

SUM(Leave Bal..

Emp ID

Name

Job Title

Gender

SUM(Salary)

8. Starting Letter Filter

Emp ID	Name	Job Title	Gender	Salary	
AC0001	Barr Faughny	Chocolatier	Male	51,300	13
AC0002	Dennison Crosswaite	Production Operator	Female	38,300	12
AC0003	Gunar Cockshoot	Packaging Associate	Male	31,400	16
AC0004	Wilone O'Kielt	Marketing Specialist	Female	60,700	21
AC0005	Gigi Bohling	Research Scientist	Male	77,300	23
AC0006	Curtice Advani	Sales Representative	Female	49,800	23
AC0007	Kaine Padly	Production Operator	Male	33,000	24
AC0008	Ches Bonnell	Quality Control	Female	41,900	17
AC0009	Andria Kimpton	Research Analyst	Male	58,100	16
AC0010	Brien Boise	Product Manager	Female	82,900	17
AC0011	Husein Augar	Packaging Associate	Male	28,900	16
AC0012	Karlen McCaffrey	Production Operator	Female	37,300	11
AC0013	Jan Morforth	Chocolatier	Male	52,700	25
AC0014	Dotty Strutley	Marketing Manager	Female	74,700	10
AC0015	Kelci Walkden	Research Analyst	Male	55,600	12
AC0016	Marney O'Brien	Packaging Associate	Female	32,900	17
AC0017	Rafaelita Blaksland	Quality Control	Female	41,500	17
AC0018	Madelene Upcott	Sales Representative	Male	49,400	20
AC0019	Beverie Moffet	Product Manager	Female	82,700	23
AC0020	Oby Sorrel	Production Operator	Male	38,200	16
AC0021	Mallorie Waber	Packaging Associate	Female	32,600	16
AC0022	Jehu Rudeforth	Research Scientist	Male	76.800	22

first letter filter

Tables

- Age (bin)

Date of Join

Education Qualification

Emp ID

first letter filter

Gender

Job Title

My Leave Balance

Name

Starting Letter

Measure Names

Age

Leave Balance

Salary

data (Count)

Measure Values

Filters

- My Leave Balance

Measure Names

Marks

Automatic

Colour

Size

Text

Detail

Tooltip

- CNT(Leave Bal..

CNT(Name)

9. Leave Balance Analysis

Job Title	Gender	No Measure Value
Chocolatier	Female	9
	Male	8
Marketing Manager	Female	4
	Male	6
Marketing Specialist	Female	7
	Male	3
Packaging Associate	Female	12
	Male	10
Product Manager	Female	9
	Male	7
Production Operator	Female	10
	Male	10
Quality Control	Female	9
	Male	8
Research Analyst	Female	7
	Male	9
Research Scientist	Female	11
	Male	4
Sales Representative	Female	10
	Male	8

My Leave Balance

(All)