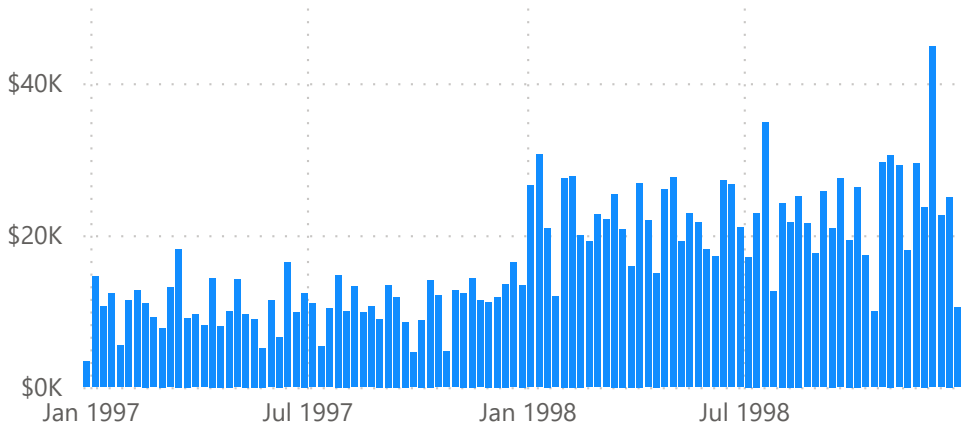




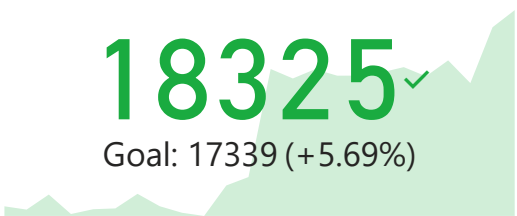
A multi-national grocery chain

Product brand	Total Transactions	Total Profit	Profit margin	Return Rate
ADJ	198	\$1,178.00	68.84%	1.29%
Akron	356	\$1,239.04	63.77%	1.17%
American	2384	\$9,818.70	60.02%	0.92%
Amigo	326	\$1,622.41	55.95%	1.28%
Applause	355	\$1,520.26	53.11%	1.17%
Atomic	1345	\$4,625.09	56.71%	1.02%
BBB Best	5254	\$19,374.93	62.10%	0.90%
Best	714	\$3,207.16	61.92%	1.06%
Best Choice	6000	\$25,901.32	60.60%	0.84%
Better	4073	\$13,192.66	61.14%	1.04%
Big City	355	\$643.37	58.46%	0.71%
Big Time	5797	\$23,710.27	60.26%	0.97%
Bird Call	3224	\$11,343.25	59.26%	0.84%
Total	269720	\$1,052,818.78	59.67%	0.99%

Weekly Revenue Trending



Current Month Transactions



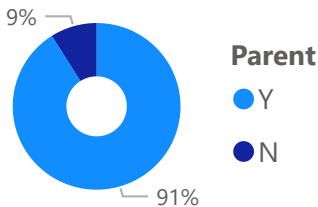
Current Month Profit



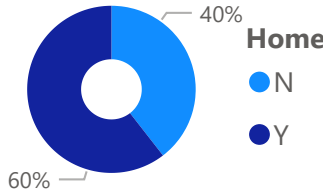
Current Month Returns



Revenue Breakdown Parents vs Non-Parents



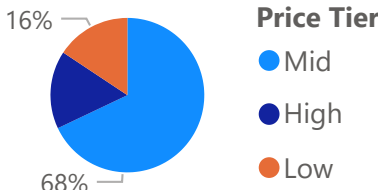
Revenue Breakdown Homeowners



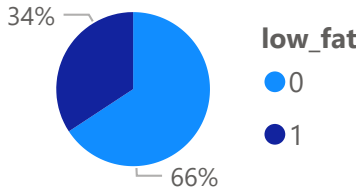
Total Transactions by country




Returns Breakdown by Price Tier



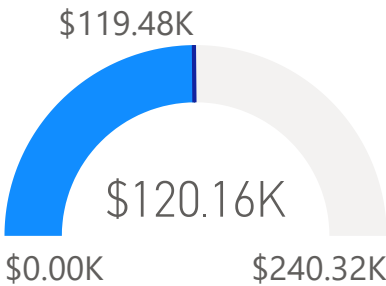
Returns Breakdown by Fat % in Products



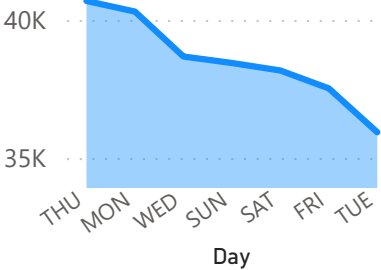
Revenue Breakdown by Customer's Occupation



Revenue vs Target



Transactions by Day



Select all

Canada

Mexico

USA

