

Project Helpline SYNOPSIS

PRESENTING A WELL-DEFINED MODULES OF PROJECT

Referred To:

Training Head

Rahul Soni

Enroll No: _____

Student Name: _____

College Name: _____

"INDEED LEARNING"

1. INTRODUCTION

Indeed learning is a software that helps the teachers to schedule tasks ,assign and provides video lecture them to the respective students.

Student can easily download and watch video lectures.

Indeed learning is one of the fundamental activities in education.

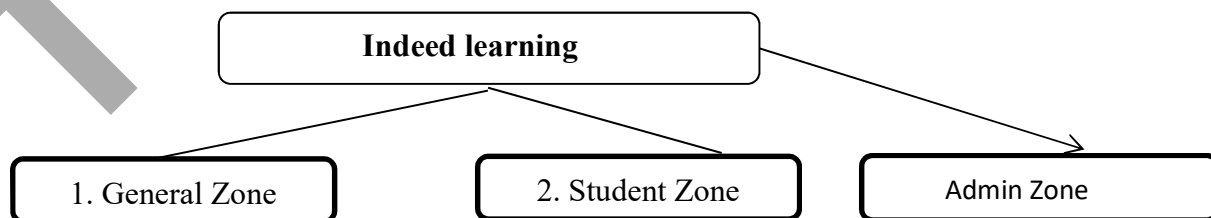
All the assignment and project are assigned with a start and end date, student update the task on completion. Teachers can view status of task and reports are being generated after evolution . By using our indeed learning portal admin/teachers can upload the assignment to a specific group of students and validate student that student are authorized or not. Students can be download and read the uploaded assignment. There is a facility to upload the respective document after completion.

2. OBJECTIVE

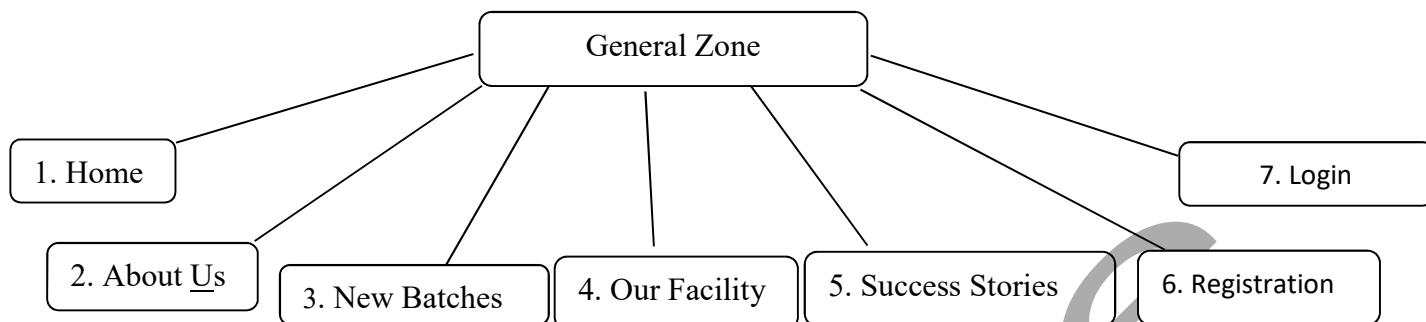
- The teacher can create assignment without much effort.
- Assignment and project can be assigned to the students online.
- Time – saving.
- Student can submit assignments according to the end date of the academic year.
- Which will make their lives easier by managing their untiring day to day workload easily.

3. Process Description :

3.1 Decided Zones For Project :



3.2 Project Slot – 1 (Working with General Zone)



3.2.1 Home :

Home page is the first page of general zone. This contains : A menu bar with logo, A slider, Notification, a small introduction of portal footer mainly.

1. Top Contact Info
2. Menu Bar
3. Slider
4. Our Instructor
5. Footer

3.2.1.1 Top Contact Info

This Is Top Section Where Contact Info & Social Icons Are Given.

Sample Of Top Contact Info



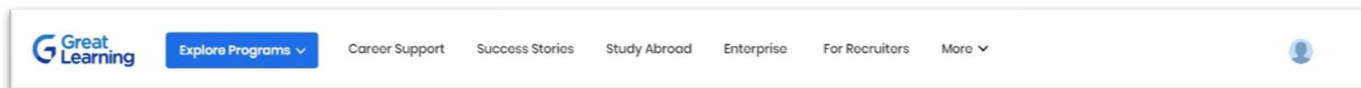
3.2.1.2 Menu Bar

This Is Menu Section Where All The Menu Bar Are Shown.

- Home
- About Us
- New Batches
- Our Facility
- Success Stories
- Registration
- Login

All The Menu Bars Are Shown In This Row.

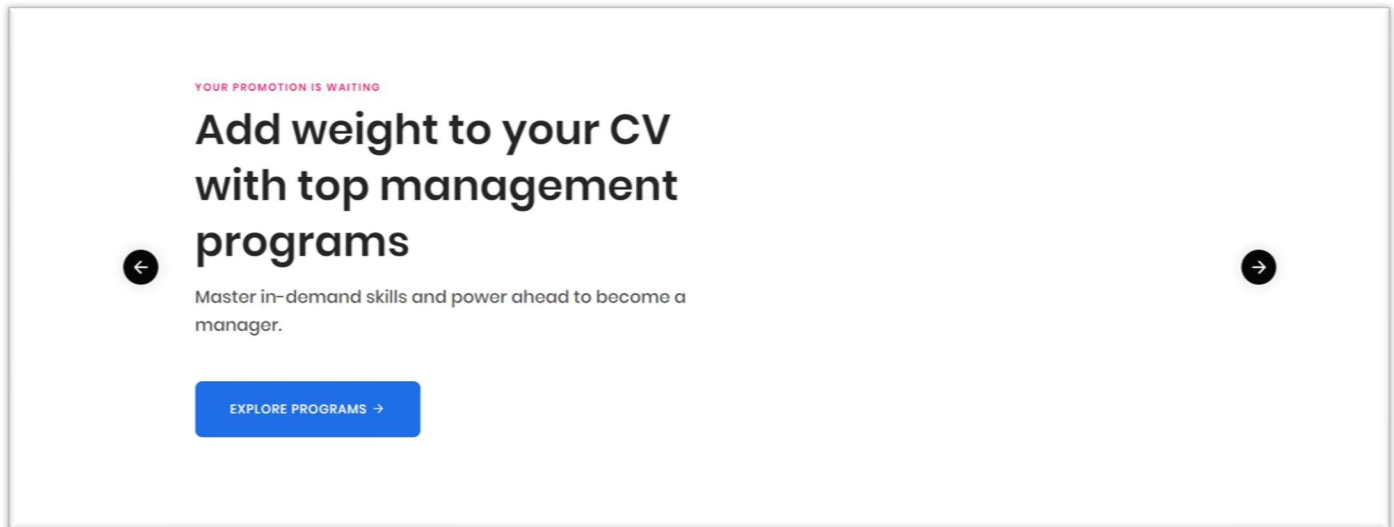
Sample Of Menu Bar



3.2.1.3 Slider Section

This Is Slider Section Where All The Sliders Are Shown.

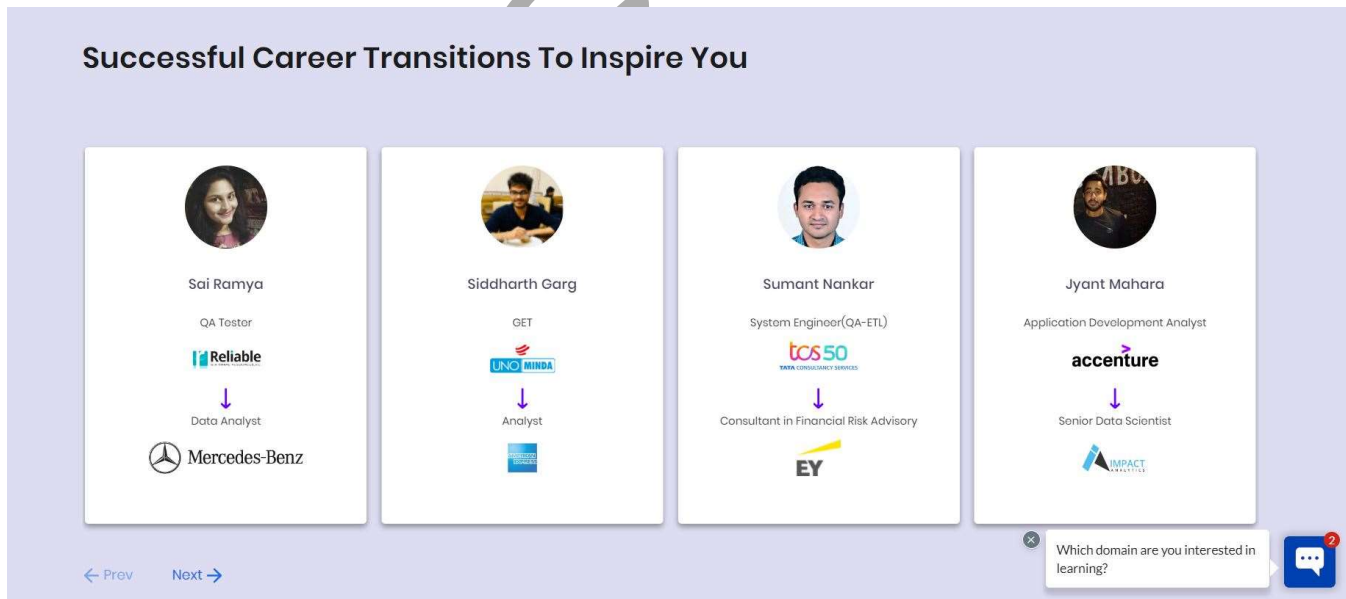
Sample Of Slider



3.2.1.4 Our Instructor

This Is Instructor Section Where All The Teachers Images Are Shown

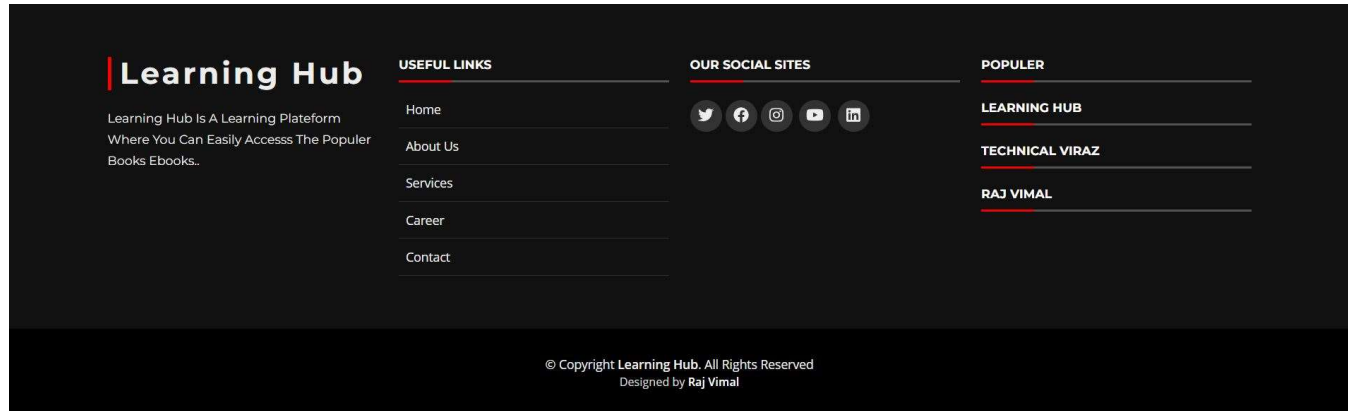
Sample Of Our Instructor Section



3.2.1.5 Footer Section

This Is Footer Section

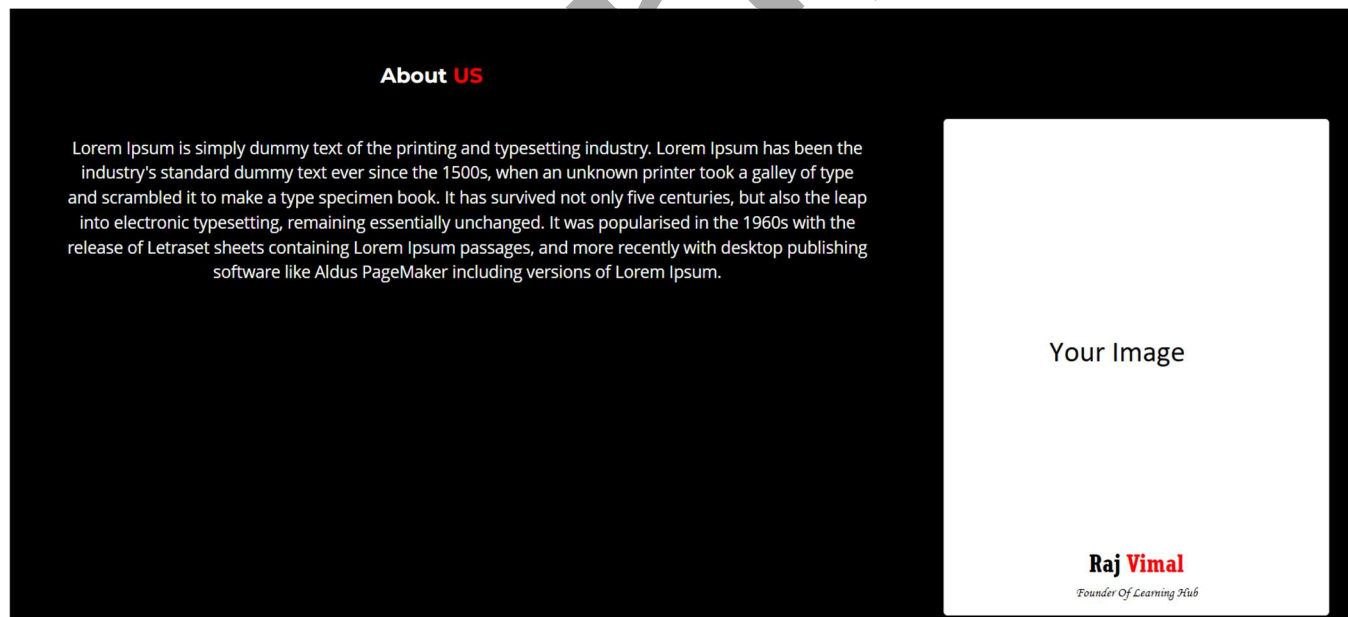
Sample Of Footer



3.2.2.1 About Us Page

Sample of About Us Pages


Note: The Menu & Footer Sections Are Not Changed In This.



3.2.3.1 New Batches

Sample of New Batches Pages

Note: The Menu & Footer Sections Are Not Changed In This.




UNIVERSITY OF TEXAS - MCCOMBS

PGP in Data Science and Business Analytics

12 months · Online

DEDICATED CAREER SUPPORT



UNIVERSITY OF TEXAS - MCCOMBS

PG Program in Artificial Intelligence & Machine Learning

12 Months · Online

#1 RANKED AI PROGRAM



GREAT LAKES EXECUTIVE LEARNING

PGP in Data Science and Engineering (Bootcamp)

5 Months · Classroom

GUARANTEED JOB OPPORTUNITIES

3.2.4.1 New Batches

Sample Of Our Facility

Note: The Menu & Footer Sections Are Not Changed In This.



Simon Roberts

- Leading on Aviation Safety
- Safety Management Systems – Introduction
- Safety Management Systems – Principles and Applications
- Safety Management (Advanced) – Evaluating Effectiveness
- Safety Management Systems – Small Organisations
- Just Culture for the Team



Graham Wheeler

- Safety Management Systems – Introduction
- Safety Management Systems – Small Organisations
- Safety Management Systems for Small Organisations – Blended Training Course
- Safety Management Systems – Principles and Applications
- Safety Management Systems – Principles and Applications (MAVA)
- Safety Management (Advanced) –



Colin Greenwood

- Leading on Aviation Safety
- Safety Management Systems – Introduction
- Safety Management Systems – Principles and Applications
- Safety Management (Advanced) – Evaluating Effectiveness
- Safety Management Systems – Small Organisations
- Just Culture for the Team



Neil Gray

- Aerodrome Accountable Manager and Nominated Person
- Safety Management Systems – Introduction
- Safety Management Systems – Principles and Applications
- Safety Management Systems – Small Organisations



3.2.5.1 Success Stories

Sample Of Success Stories Page

Note: The Menu & Footer Sections Are Not Changed In This.

The image displays a sample success stories page with four testimonials arranged in a row. Each testimonial card features a profile picture, name, LinkedIn icon, current role and company, a green upward arrow indicating a career progression, previous role and company, and the company logo. The testimonials are as follows:

- Harsh Bhatnagar** (Cloud Computing): Vice President at Barclays Capital → Vice President- Engineering Manager at Wells Fargo.
- Pankhuri** (Cyber Security): Senior Technical Account Manager at Amazon Web Services (AWS) → Sr. Technical Account Manager at Google.
- Kamini Sahu** (Data Science): Business Development Executive at Dynamo Consulting Services Limited (483% HIKE) → Associate Business Analyst at Cotiviti.
- Abhijeet Kabad** (Digital Marketing): Digital Content Creator at The Times of India (46% HIKE) → Customer Support Senior Associate Ads Specialist at Google Operations Center.

A "Read Testimonial" link is present at the bottom of the fourth testimonial card.

3.2.6.1 Registration Page

Sample Of Registration Page

Note: The Menu & Footer Sections Are Not Changed In This.

The image shows a registration form titled "Online Training" with the subtitle "Free Register yourself for the upcoming training from Home organize by Techpile". The form contains the following fields:

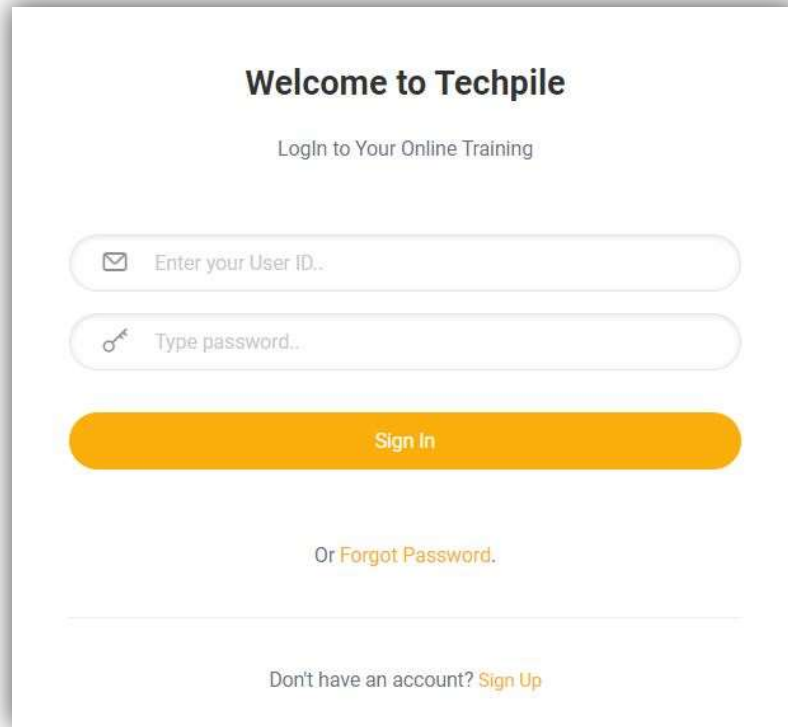
- Name of Student
- Mobile No.
- Email
- Apply For (dropdown menu)
- Training Mode (dropdown menu)
- College Name
- Training Session (dropdown menu)
- Select Course (dropdown menu)
- First (dropdown menu)

A yellow "REGISTER NOW" button is located at the bottom of the form.

3.2.6.1 Registration Page

Sample Of Registration Page

Note: The Menu & Footer Sections Are Not Changed In This



The image shows a login/register page for Techpile. It features a white card with a shadow on a light gray background. The card has the title 'Welcome to Techpile' in bold black text, followed by the subtitle 'Login to Your Online Training'. Below this are two input fields: the first is for 'Enter your User ID..' with an envelope icon, and the second is for 'Type password..' with a key icon. A large orange 'Sign In' button is positioned below the password field. Underneath the button is a link 'Or Forgot Password.' in orange text. At the bottom of the card, there is a link 'Don't have an account? Sign Up' in orange text. A large, faint 'TECHPILE' watermark is visible diagonally across the background.

Welcome to Techpile

Login to Your Online Training

Enter your User ID..

Type password..

Sign In

[Or Forgot Password.](#)

Don't have an account? [Sign Up](#)

3.2.3. Contact Us

Contact us page will contain :

- ❖ Address (Address, Email, Contact No)
- ❖ A enquiry Form (Textbox for Name, Textbox for Email, Textbox for Contact No, Textarea for Message,)
- ❖ Google Map API

3.2.4 Sign Up :

Sign Up form is mainly created to collect the information of student. This is a link of General Zone that means generally any student who visits the portal & add their details to the Sign up form. Sign Up form is a way to register yourself to this portal as a student.

It contains below given fields :

Name (Textarea)
Phone No. (Textarea)
Email (Email)
Password(Textarea)
Course (Textarea)
Profile Picture
Button

3.2.5 Admin login : This page is provide a facility to admin where admin can manage their activity .

UserName(Text)

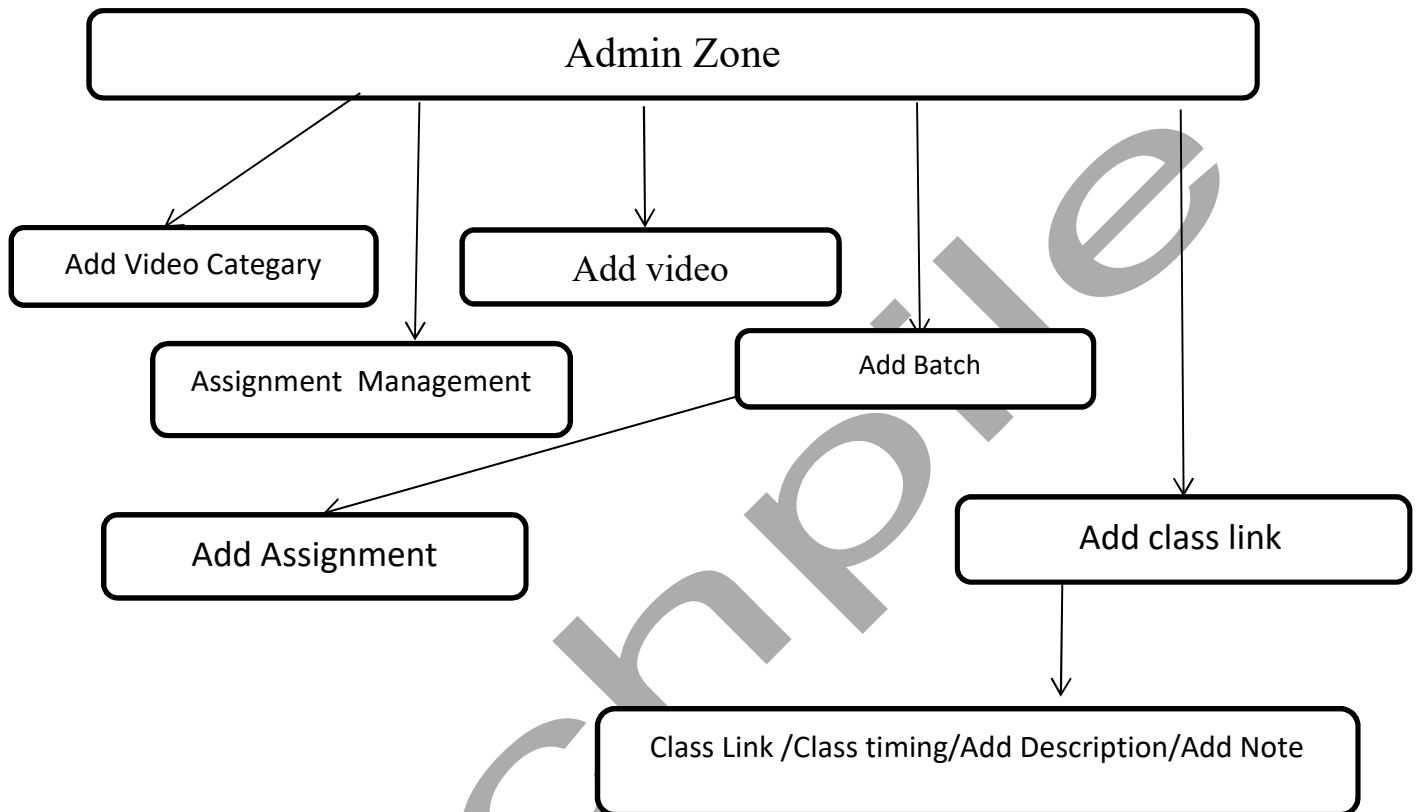
Password>Password)

3.2.6. Student Login:

This page open popup box then open some fields and given two button login and register. By using login form student can logged into the portal where they can receive & upload the assignment.

Gmail(Gmail)
Password(password)

3.3 Project Slot – 2 (Working with Admin Zone)



Add video Category: In this category is upload to different types video category

Add video : Multiple types lectures (HTML,CSS,JAVASCRIPT,PYTHON etc).

Assignment Management : This part manage by admin (Check,delete,)

Add Batch : admin add batch types (**Batch: I/II/III**)

Add Assignment : Assignment Uploaded by Admin

Add Class Link : Add Class all links provided and notes.

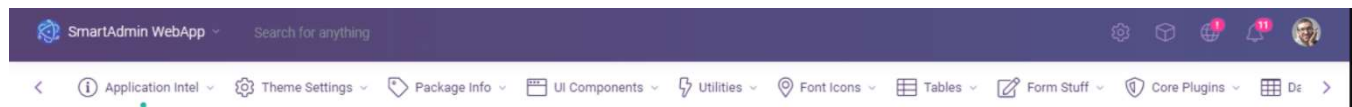
3.2.6.1 Main Page

Basically This Is Landing Page Where All The Data Are Shown To Admin.

Sample Of Admin Landing Page

Nav Bar

Note: The Nav Elements Are Given Here Which Is Use In This.



- Add Batches
- Add Video Category
- Add Videos
- Add Task
- Submit Task Management
- Change Password
- Logout

Add video Category

Sample Of Add Video Category

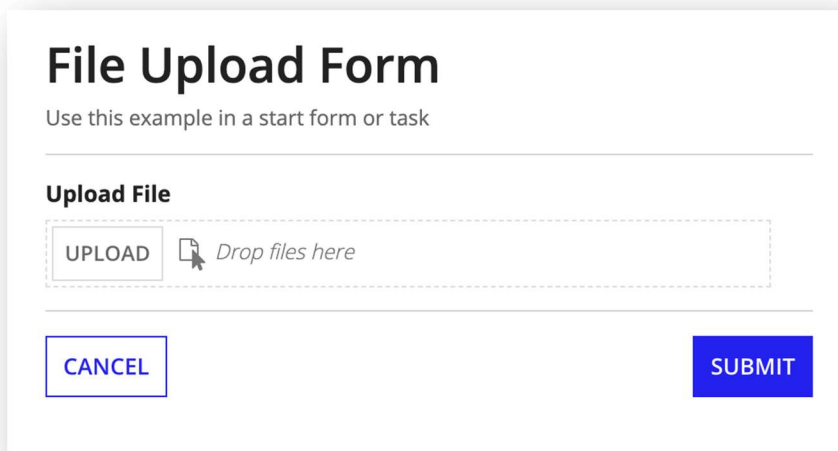
Note: The Menu & Footer Sections Are Not Changed In This.



Add Task

Sample Of Add Task.


Note: The Menu & Footer Sections Are Not Changed In This.



File Upload Form

Use this example in a start form or task

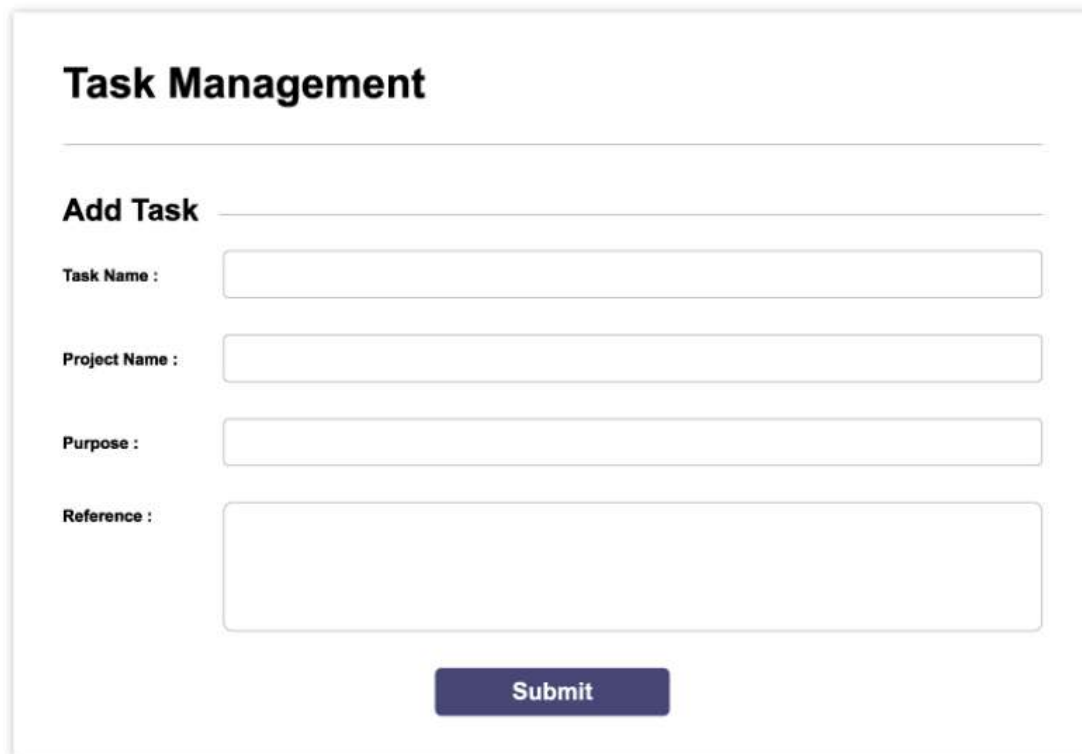
Upload File

 Drop files here

Submit Task Management

Sample Of Submit Task Management.

Note: The Menu & Footer Sections Are Not Changed In This



Task Management

Add Task

Task Name :

Project Name :

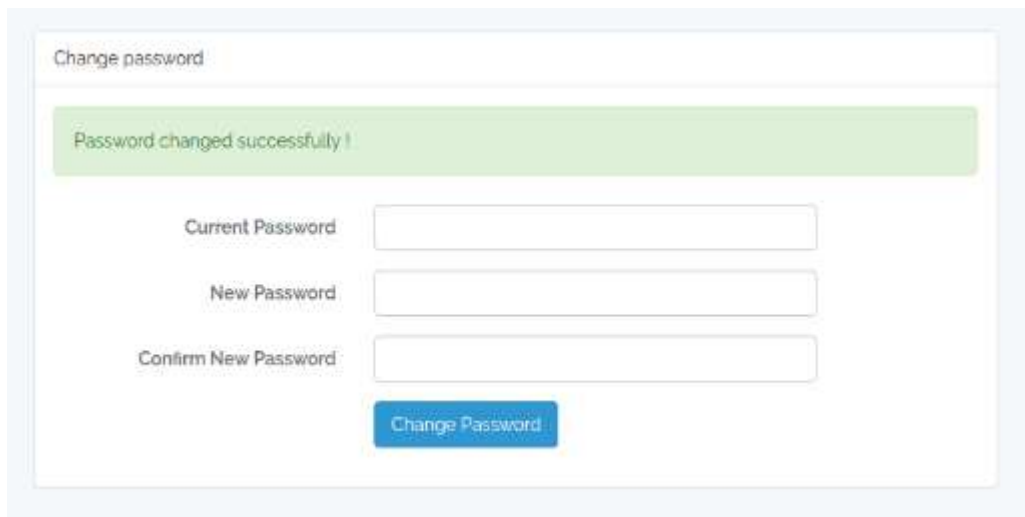
Purpose :

Reference :

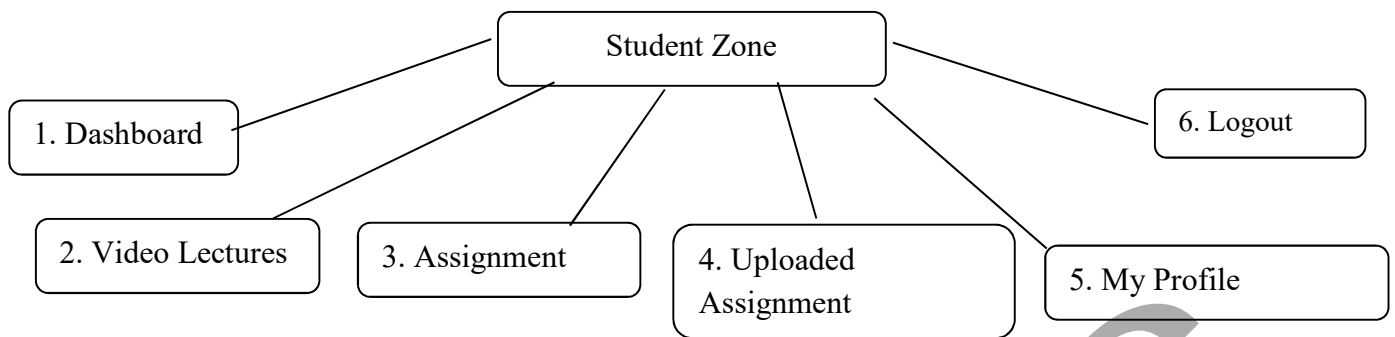
Change Password

Sample Of Change Password.

Note: The Menu & Footer Sections Are Not Changed In This



The screenshot displays a web form titled "Change password". At the top, a green banner indicates "Password changed successfully!". Below this, there are three input fields: "Current Password", "New Password", and "Confirm New Password". A blue button labeled "Change Password" is positioned at the bottom of the form.



3.3.1: Dashboard :

Dashboard of Student zone is a static page containing a well displayed menu of Student Zone with the active hyperlink to related pages. You can use some special effects and animation to make it more interactive.

3.3.2 Video Lecture : In This Section Student can access & Download The Video Lectures.

3.3.3 : Assignment : In this section, Student Can See The Uploaded Assignment By The teacher.

3.3.4 My profile : This page contain the basic details of student which is given in the Sign Up page.

3.3.5: Logout :

Logout page will destroy the created session at the time of login in Admin Zone and redirect at login page.

3.3.6: Feedback :

They offer an avenue for constructive feedback and improvement.

Dashboard

Sample Of Dashboard

Note: The Menu & Footer Sections Are Not Changed In This



Student Dashboard

Courses

Gallery view Table

| | | |
|--|--|--|
| English Jake Perolta JakeyP@gmail.com | Chemistry Amy Santiago AmySgmail.com | Maths Raymond Holt RaymondHoltEmail@gmail.com |
| Computer Science Terry Jefferds TJefferds@gmail.com | Web Dev Charles Boyle Boyle@gmail.com | Physics Rosa Diaz Diaz@gmail.com |

Daily Tracker

Gallery view

Monday
●●●●●○○○○○

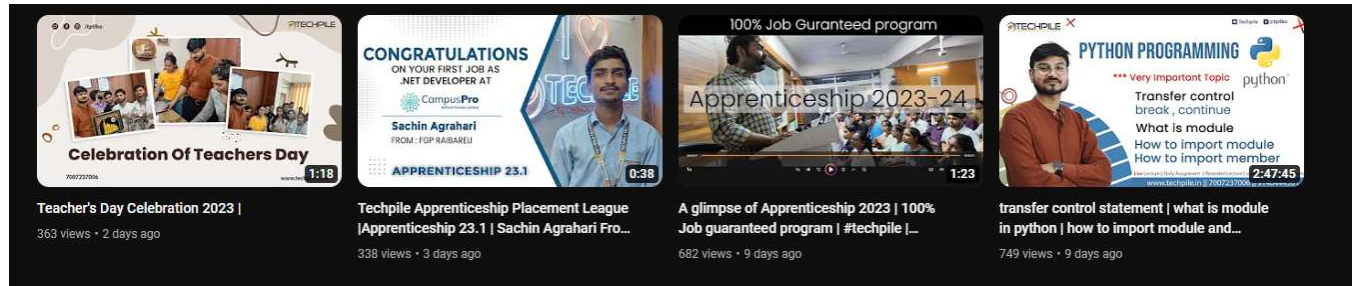
Tuesday
●●●●●○○○○○

Wednesday

Video Lecture

Sample Of Video Lecture

Note: The Menu & Footer Sections Are Not Changed In This



Assignment

Sample Of Assignment

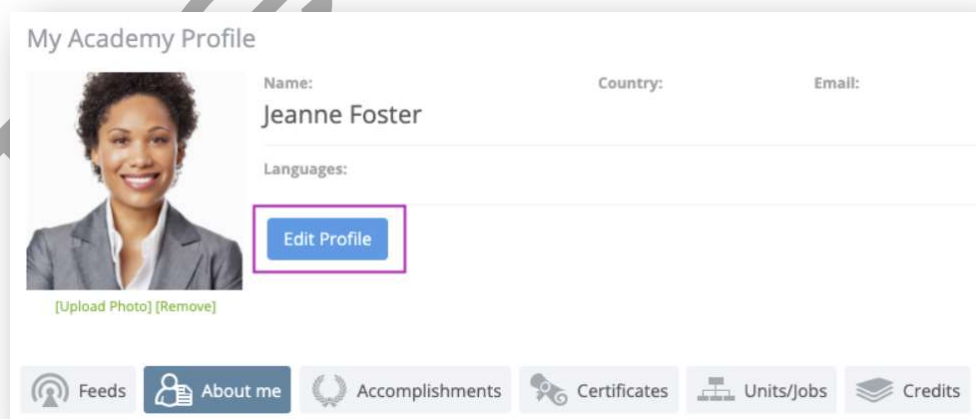
Note: The Menu & Footer Sections Are Not Changed In This

| Id | Task / Quiz Title | Available After | Due Date | Created by | Status | Max Points | |
|------|---|------------------|------------------|------------|-------------|------------|----|
| ICT1 | Basic ICT Quiz | 19/10/2016 10:00 | 26/12/2016 12:40 | Keira Mace | In Progress | 26 | ⚙️ |
| 2 | English Reading Task | 19/05/2016 18:25 | 10/12/2016 22:00 | Keira Mace | In Progress | 100 | ⚙️ |
| 3 | Some other homework Maths only | 19/05/2016 18:30 | 26/05/2016 18:30 | Keira Mace | Expired | | ⚙️ |
| 1 | George's Homework | 19/05/2016 18:25 | 26/05/2016 18:25 | Keira Mace | Expired | | ⚙️ |
| E101 | Write an essay "How Different We Are" | 10/05/2016 06:00 | 17/05/2016 09:00 | Keira Mace | Expired | | ⚙️ |
| E102 | Write an essay about your visit to the museum | 09/05/2016 09:00 | 17/05/2016 09:00 | Keira Mace | Expired | | ⚙️ |

My Profile

Sample Of My Profile

Note: The Menu & Footer Sections Are Not Changed In This



4. DATA MODELING

4.1. Table Name :Tbl_contact:

| Field_name | Type | Size | |
|------------|-----------|------|-----------------|
| CId | Int() | 5 | Primary Key(AI) |
| CName | Varchar() | 100 | |
| CEmail | Varchar() | 50 | |
| CContact | Int() | 20 | |
| CAddress | Text() | | |
| CDate | Date() | | |

4.2. Table Name : Tbl_Registration

| Field_name | Type | Size | |
|-----------------|-----------|------|------------------|
| Roll no | Int() | 5 | Primary key (AI) |
| RName | Varchar() | 100 | |
| RGmail | Varchar() | 100 | |
| RPass | Varchar() | 100 | |
| RMobile | Date() | | |
| RCourse | Varchar() | | |
| Ryear | Int() | | |
| Profile picture | | | |
| | | | |
| | | | |
| | | | |

4.3. Table Name : Tbl_login

| Field_name | Type | Size | |
|------------|-----------|------|------------------|
| LId | Int() | 5 | Primary key (AI) |
| LGmail | Varchar() | 100 | |
| LPass | Varchar() | 100 | |

4.4. Table Name :Tbl_upload assignment

| Field_name | Type | Size | |
|------------------|-----------|------|------------------|
| Course | varchar() | 5 | Primary key (AI) |
| Assign no | int() | 100 | |
| Subject name | Varchar() | 200 | |
| Assignment title | Varchar() | 500 | |

| | | | |
|--------------------|-----------|----|--|
| Assign description | Varchar() | 60 | |
| Submitted on | Varchar() | 60 | |
| Downloaded file | Varchar() | 60 | |
| | | | |
| | | | |
| | | | |
| | | | |

4.7. table name: tbl_add assignment

| | | | |
|-------------------------|-------------|--|--|
| Course name | Varchar(50) | | |
| Assignment title | Varchar(50) | | |
| Video Category | File() | | |
| Assignment description | varchar(50) | | |
| Last date of submission | Int() | | |
| Assignment marks | int | | |
| Assignment files | varchar(50) | | |

4.8 table name : tbl_add feedback

| | | | |
|-----------------|--------------------|--|--|
| User id | Varchar(50) | | |
| Password | Varchar(50) | | |
| Name | Varchar(50) | | |
| Message | TEXT() | | |