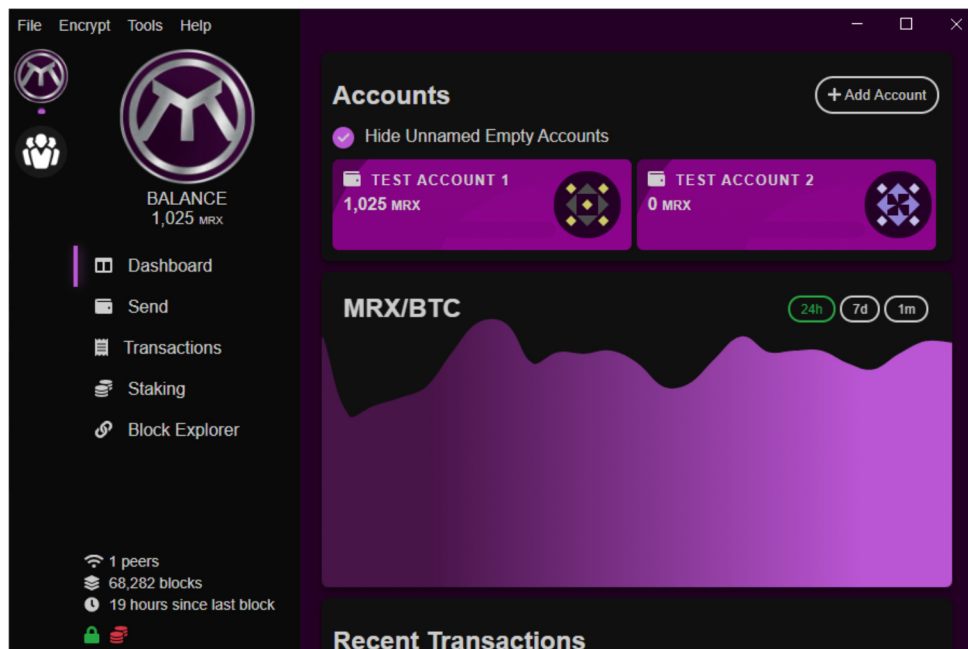


Swap Procedure to the new Metrix Chain

Step 1: Download Altitude 3.0 which runs the new chain

Step 2: Install the wallet, open it and wait for it to fully synchronise with the new chain




Step 3: Encrypt your wallet and save your password securely

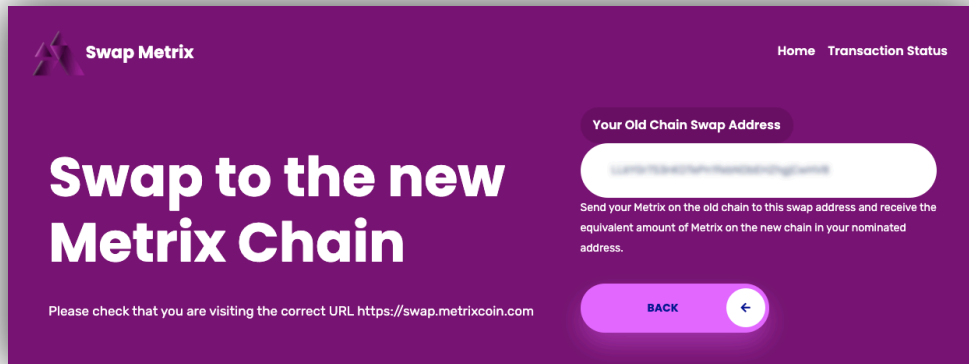
Step 4: Click “+ Add Account” to get an address

Step 5: Go to <https://swap.metrixcoin.com/>

Step 6: Enter the newly generated MRX address into the box

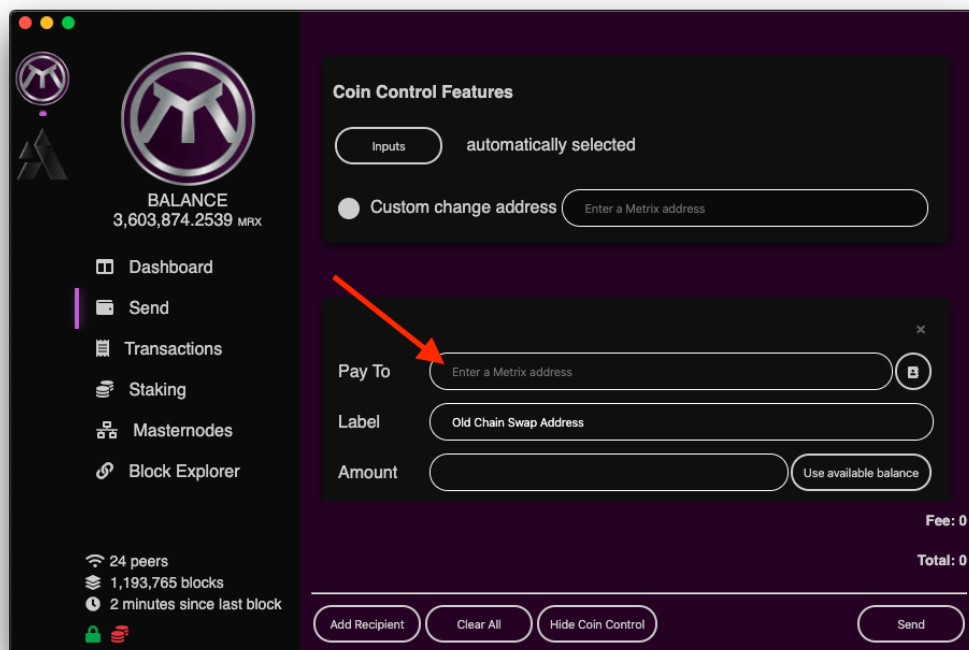


Step 7: Press “GET DEPOSIT ADDRESS”



Step 8: Copy “Your Old Chain Metrix Address”

Send your Metrix on the old chain to this swap address and you will receive the equivalent amount of Metrix on the new chain in your nominated address.



Please Note:

The swap will start on 25th September 2020.

The swap must be completed by 1st December 2020 or you risk having any old chain coins being burnt.