
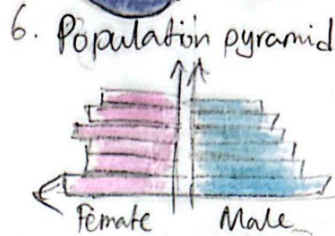







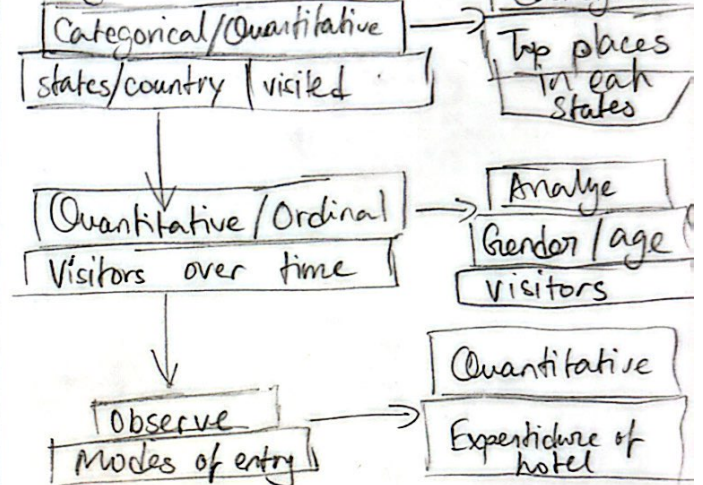
IDEAS



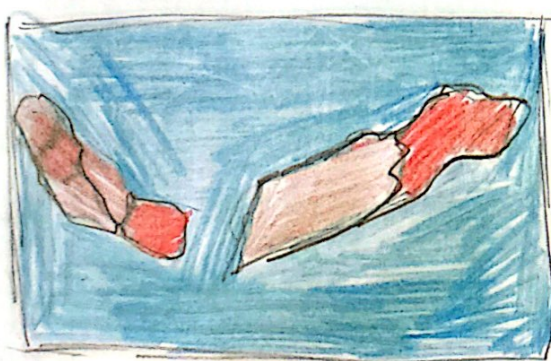
FILTER

1. Choropleth Map to show the visitors visited in each states of Malaysia.
2. line or dotted line graph to show the change of visitors to each state.
3. Population pyramid to see male and female travellers of different age groups.
4. Pie chart for percentage of point of entry from foreign countries


Categorize



Combine and Refine

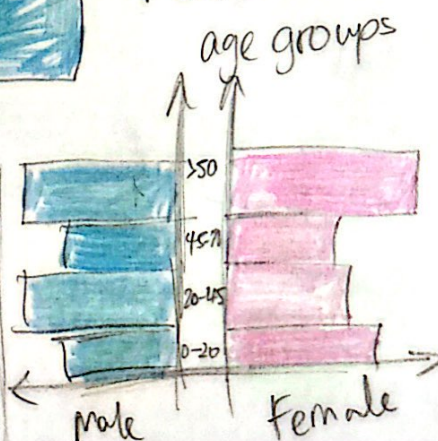


- Choropleth Map
- Malaysia Map
- Better analysis of states



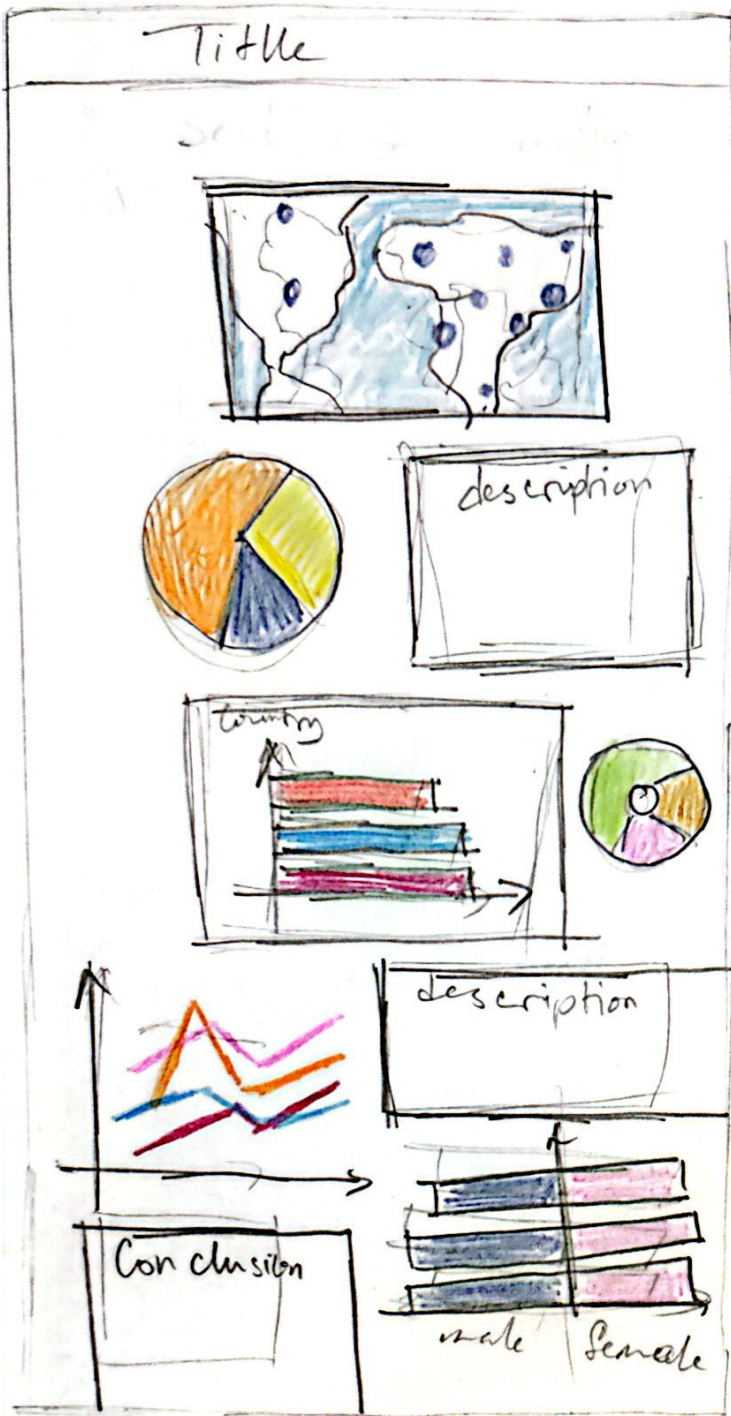
Questions

- Should section into different parts Domestic Vs International?
- One map suffice?



Author: Shadman Shazan Pervaz
 ID: 32685823
 Sheet: 1
 Task: Brainstorming

Layout



Title: Tourism In Malaysia

Author: Shadman Shazar Pervez

Date: 8/9/2024

Sheet: 2

Task: 1st Draft

Operations

- Zoom in and out
- drag around the map.
- choose a state to see their change in visitors through the years.
- most probably drop down



- May try to put years as option for population pyramid.



Focus

- World map where we will see where the majority of the tourists come from.
- It will show us which country to focus. One deep into the mode of entry.


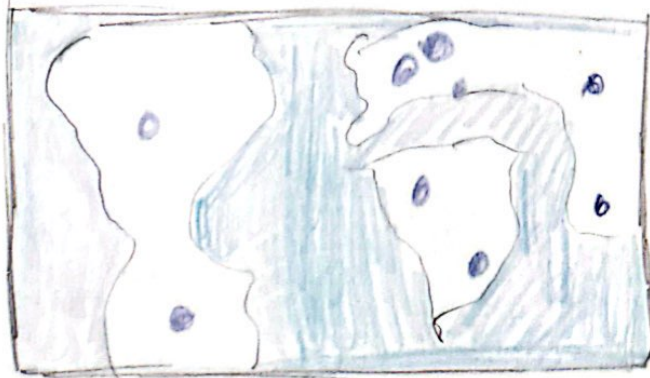

Discussions

- the layout is messy.
- Might need an extra idiom for gender.
- Better to section more.
- The map width, more.

Tourism in Malaysia



Visitors



Title: Tourism 2

Author: Shadman

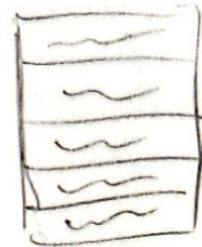
Date: 8/9/2024

Sheet: 3

Task: 2nd style

Operations

- For the maps, same as sheet 2.
- for the Area, add annotations or maybe filter, to see and compare various races.
- bar chart changes to view different states top destinations.



Focus

- Malaysia Map (choropleth)



- which states visited the most and least.

- would showcase a lot about different visiting states.


Discussion

- Area chart for ethnicity?
- good layout, might need better sections
- more graphs?
- International vs local?

Layout

Tourism in Malaysia


Section 1



Text box

Section 2

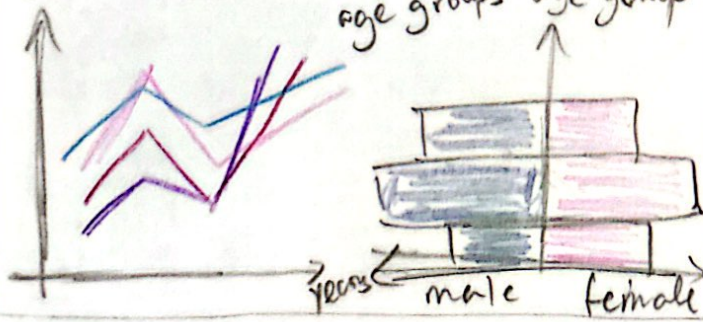
Text box



visitors

Section 3

age groups age group



male female

Title: Tourism 3

Author: Shadman

Date: 8/9/2024

Sheet: 4

Task: 3rd Style

Operations

- Same as 2 and 3
- Might change some filter to multichoice like in the line.



- For the scatter, drop down choice to see certain years.



Focus

- Same as sheet 3
- Better look at the movement of tourist within Malaysia




Discussion

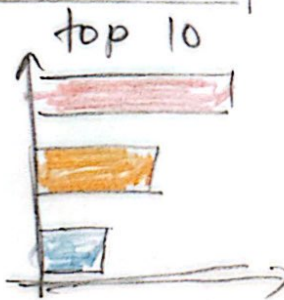
- Better layout, 3 sections would make it look cleaner
- Might add extra graphs in each sections.
- It will be better to make it international, good and domestic.

Layout - Based of sheet 4



Tourism in Malaysia Visitors into Malaysia



Description



Description



Focus

- All, as all contributes to the story telling.
- There will be 3 sections.
 - section 1: International
 - Section 2: Age and gender
 - Section 3: local tourism

local tourism with dot-line graph

Title: Tourism final

Author: Shadman

Date: 8/9/2024

Sheet: 5

Task: Final Design

Operations

- similar to sheet 2, 3, 4
- Majority will be dropdown
- 200m features.

Details

- Data merging, processing and formatting using python and excel.
- estimate time! at least 5 days
 - ↳ 1 for data gathering
 - ↳ 1 for merging
 - ↳ 2 for vegalite
 - ↳ 1 for Webpage.