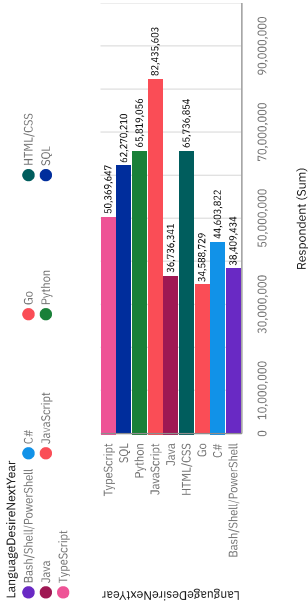
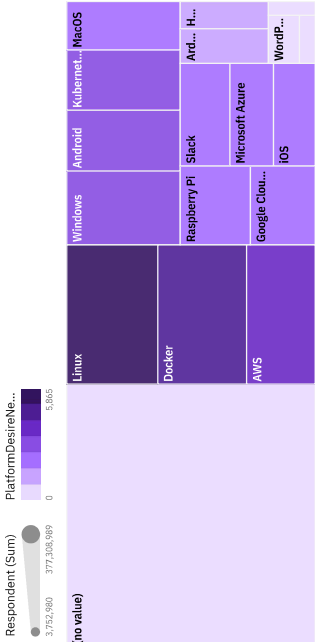


Future Technology Trend

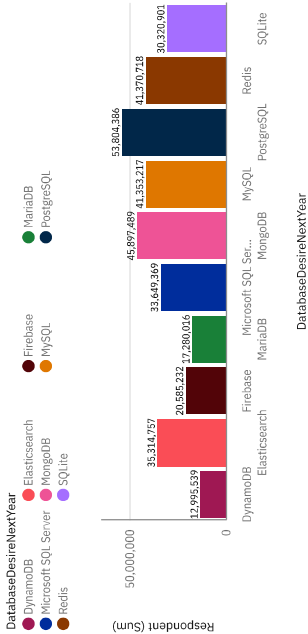
Top 10 Languages For The Next Year



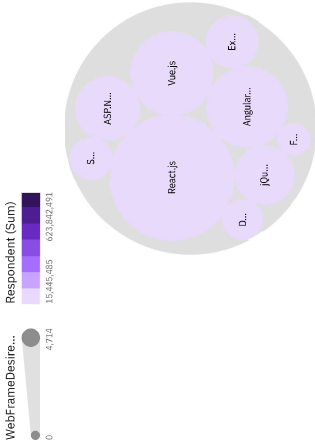
Most Desired Platforms of the Next Year



Top 10 Databases in the next year



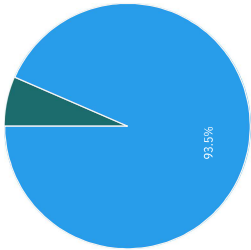
Top 10 Web Frames in the next year



Demographics

Percentages of Gender

Gender
● Woman
● Man



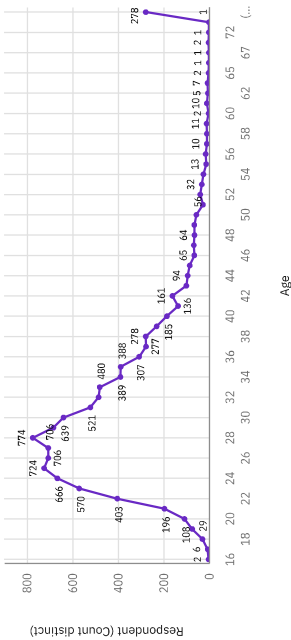
8 Respondent Count for Countries

Respondent (Count)
1 3,058

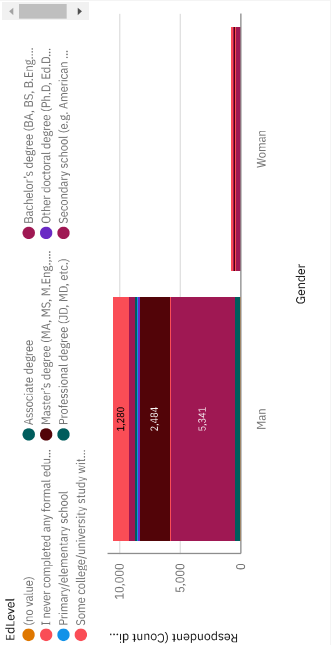


9

Respondent by Age



10 Respondent count according to gender classified by Formal Education Level



11

Filter(s) applied to the visualization(s):

- Widget 1**
LanguageWorkedWith Top 10 by Respondent
- Widget 2**
DatabaseWorkedWith Excludes: (no value), (no value)
Respondent Top 10
- Widget 3**
PlatformWorkedWith Excludes: (no value), (no value)
- Widget 4**
WebFrameWorkedWith Excludes: (no value)
Respondent Top 10
- Widget 5**
LanguageDesireNextYear Top 10 by Respondent
- Widget 6**
DatabaseDesireNextYear Excludes: (no value), (no value)
Respondent Top 10
- Widget 7**
Respondent Top 10
- Widget 8**
Gender Includes: Man, Woman
- Widget 9**
Gender Includes: Man, Woman
- Widget 10**
Gender Includes: Man, Woman
- Widget 11**
Gender Includes: Man, Woman