

# PicoPOST Pro

*The Ultimate ISA PC Diagnostic Tool*

## Table of Contents

RP2350

**RP2350 (Main Processor)**

File: pro-rp2350.kicad\_sch

Power and System Logic

**Power and System Logic**

File: pro-pwr-syslgc.kicad\_sch

External Interfaces

**External Interfaces**

File: pro-isa.kicad\_sch

RP2040

**RP2040 (Co-Processor + Ethernet)**

File: pro-rp2040.kicad\_sch



This schematic is under the CERN OHL v2 Permissive license



**The Retro Web**

Sheet: /

File: Pro\_rev1.kicad\_sch

**Title: PicoPOST Pro**

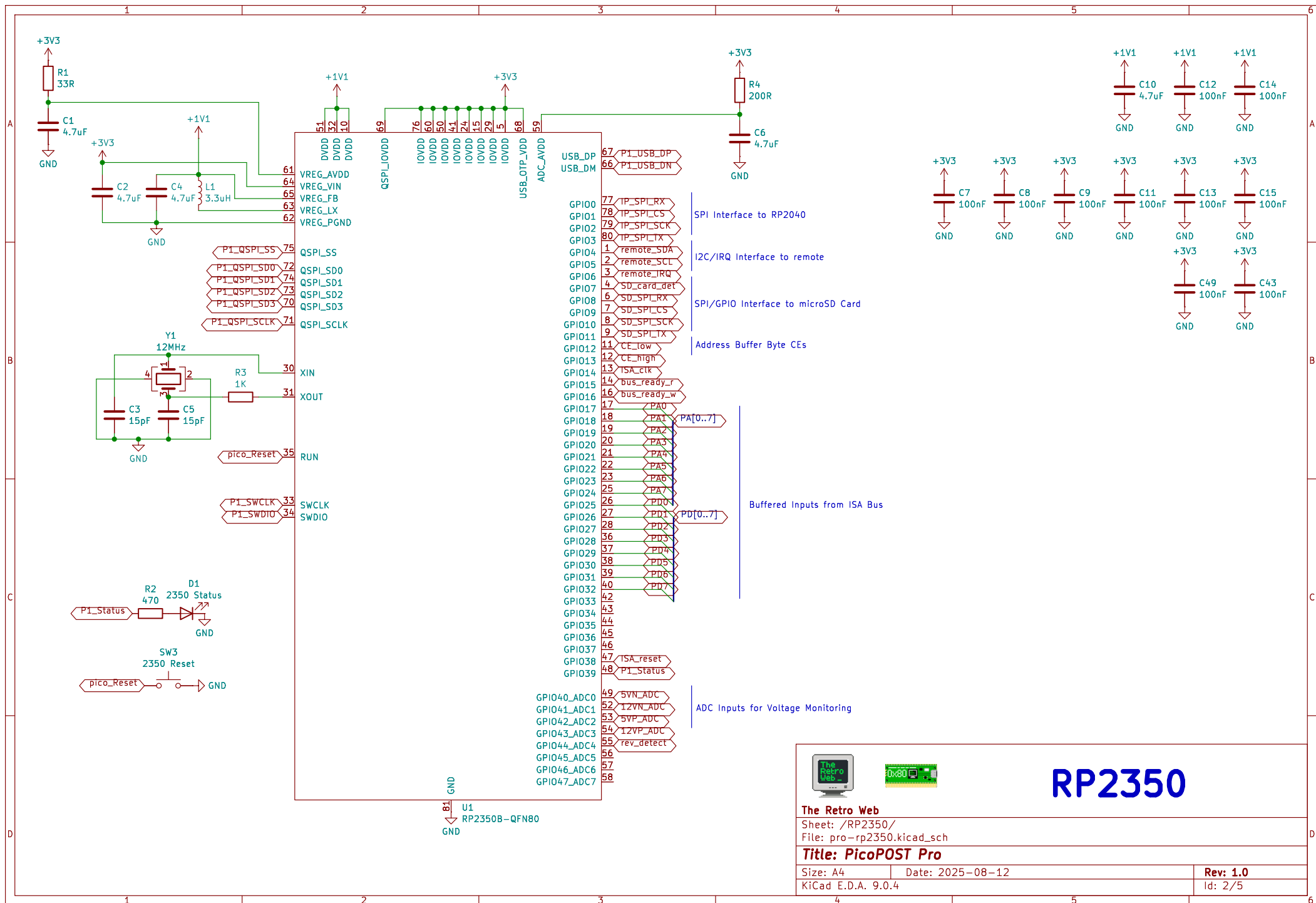
Size: A4



Date: 2025-08-12

**Rev: 1.0**

KiCad E.D.A. 9.0.4

Id: 1/5



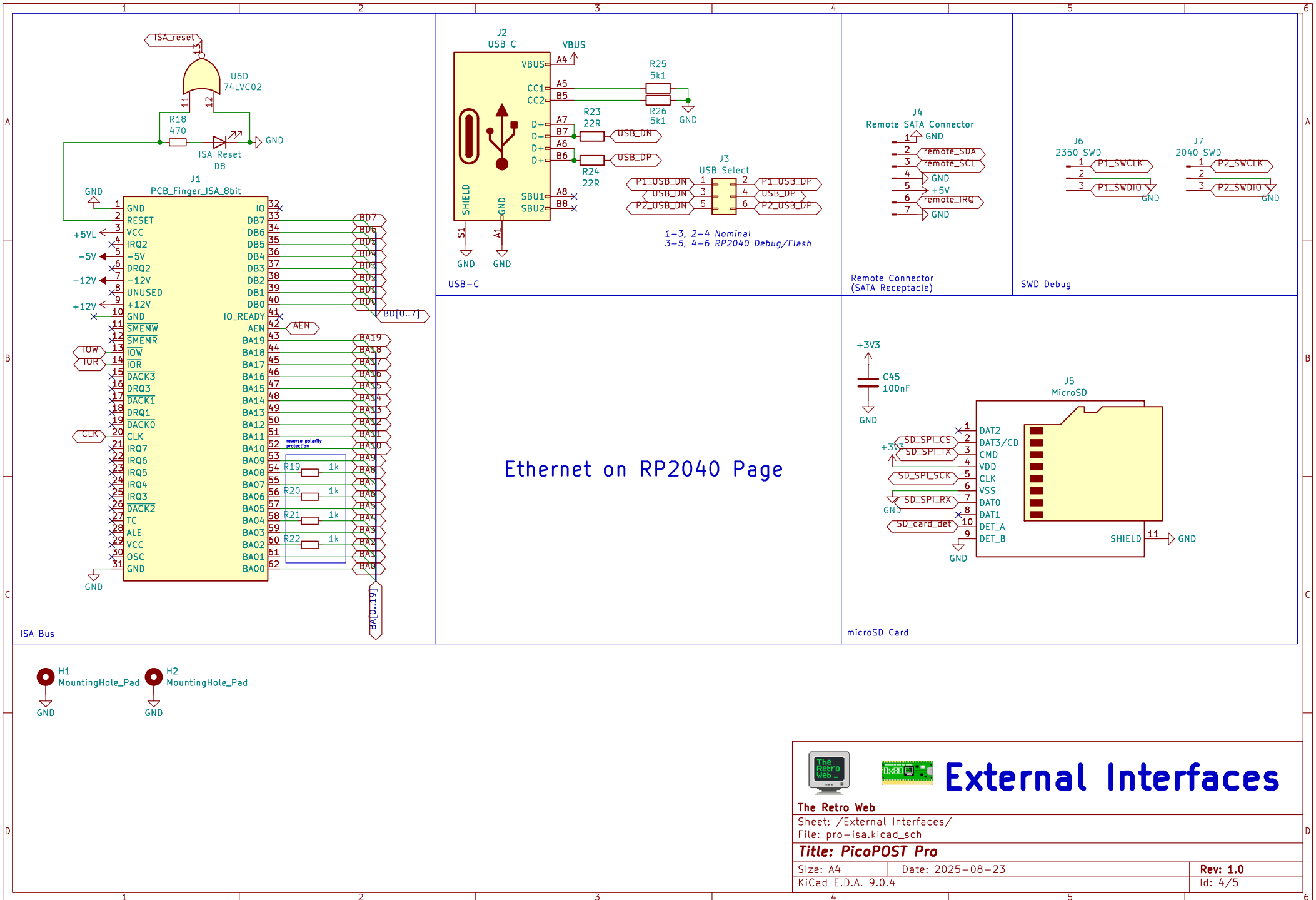


# RP2350

The Retro Web	
Sheet: /RP2350/	
File: pro-rp2350.kicad_sch	
Title: PicoPOST Pro	
Size: A4	Date: 2025-08-12
KiCad E.D.A. 9.0.4	Rev: 1.0
	Id: 2/5



## Ethernet on RP2040 Page



## External Interfaces

The Retro Web

Sheet: /External Interfaces/  
File: pro-isa.kicad\_sch

**Title: PicoPOST Pro**

Size: A4 Date: 2025-08-23

KiCad E.D.A. 9.0.4

Rev: 1.0

Id: 4/5

