

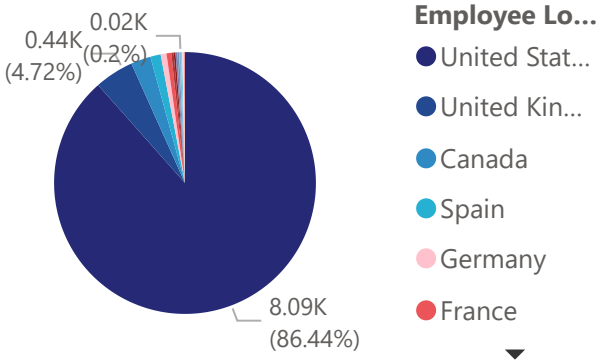
Jobs in Data

Experience Level	Average of salary	Work setting	Count of workers in setting	Company Size	Average of salary
Entry-level	89363.78	In-person	5730	L	142949.26
Mid-level	115987.53	Remote	3434	M	151623.61
Senior	162260.68	Hybrid	191	S	92666.55
Executive	188128.94				
Total	149927.98	Total	9355	Total	149927.98

9355

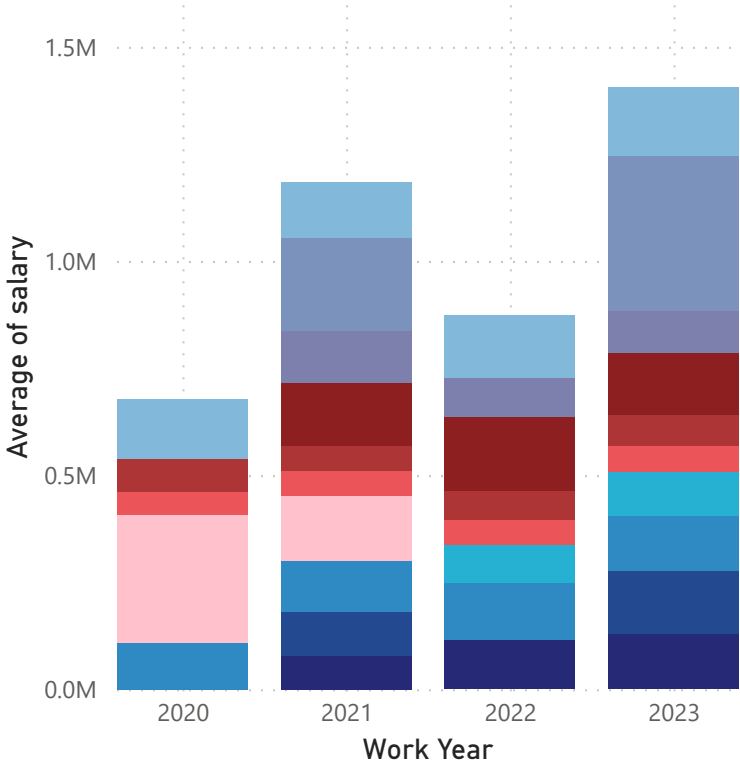
Count of Workers

Count of Salary by Employee Location



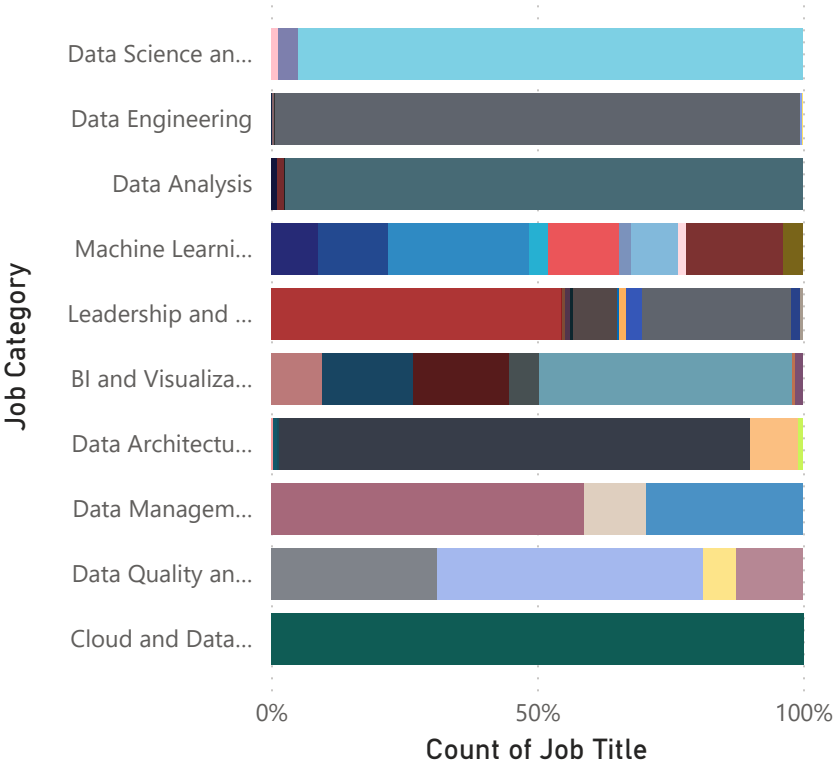
Average Salary by Year

salary_currency ● AUD ● BRL ● CAD ● CHF ● DKK



Count of Job Title by Job Category

job_title ● AI Archit... ● AI Devel... ● AI Engin... ● AI Progr...



Average Salary by Job Title and Experience Level

Experience Level ● Entry-level ● Executive ● Mid-level ● Senior

