

Sales Performance Overview

\$3M

Total Sales

\$1M

Total Profits

2434

Quantity Sold

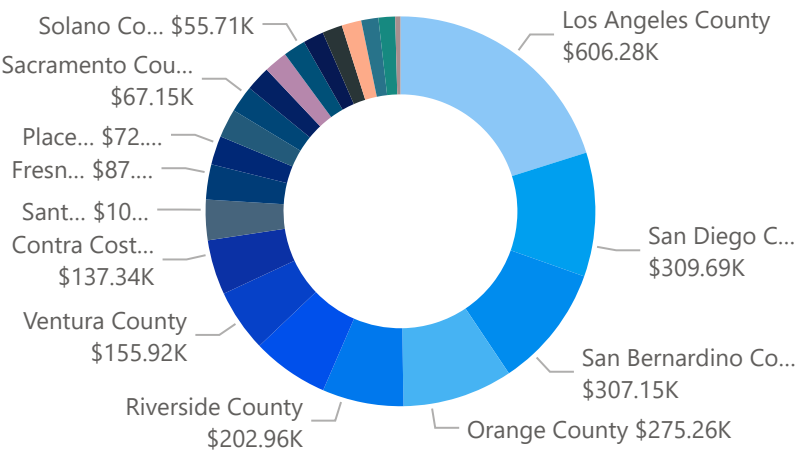
1242

Total Transaction

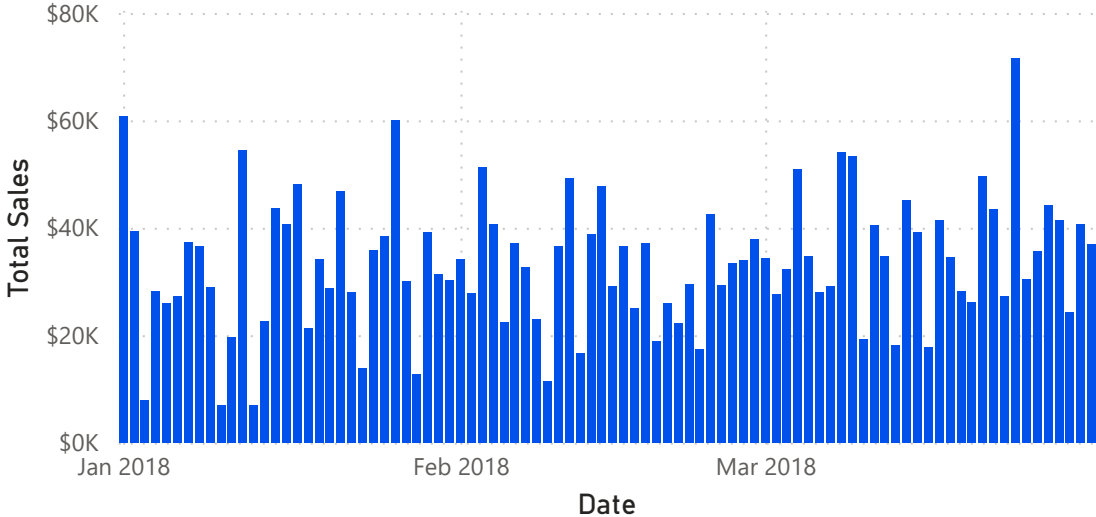
32.10%

Profit Margin

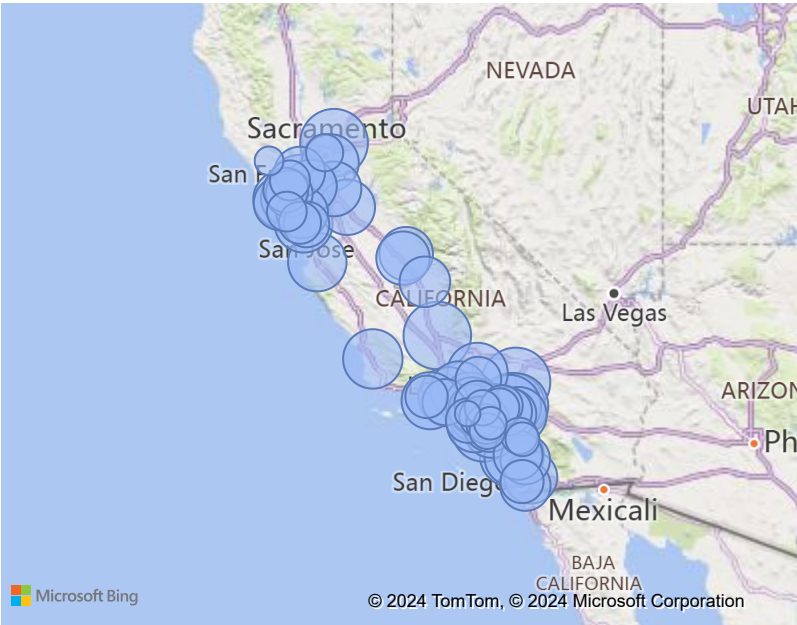
Total Sales by County



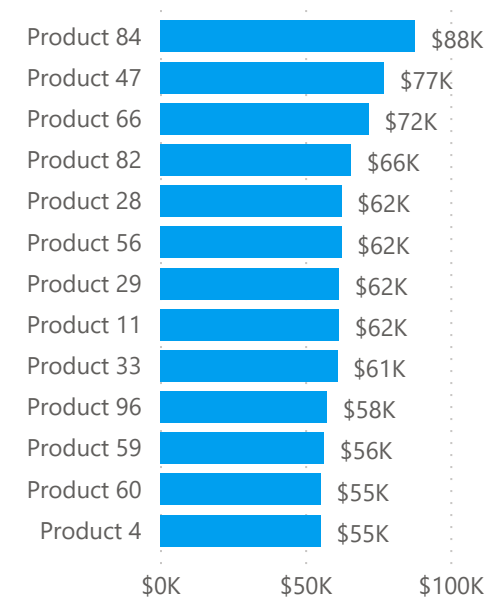
Total Sales by Date



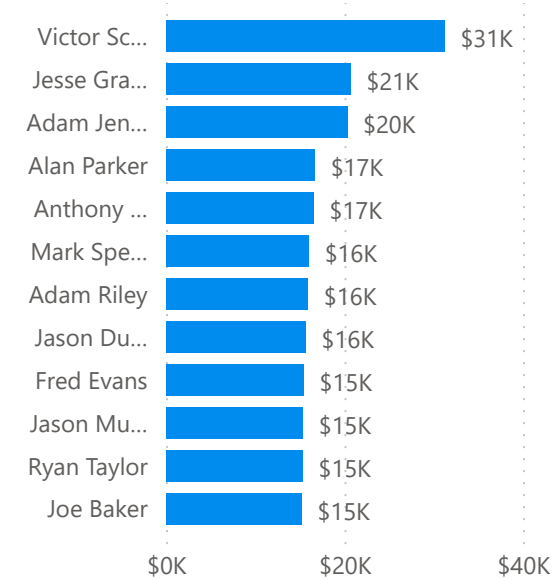
Total Profits by Geographical Location



Total Sales by Product

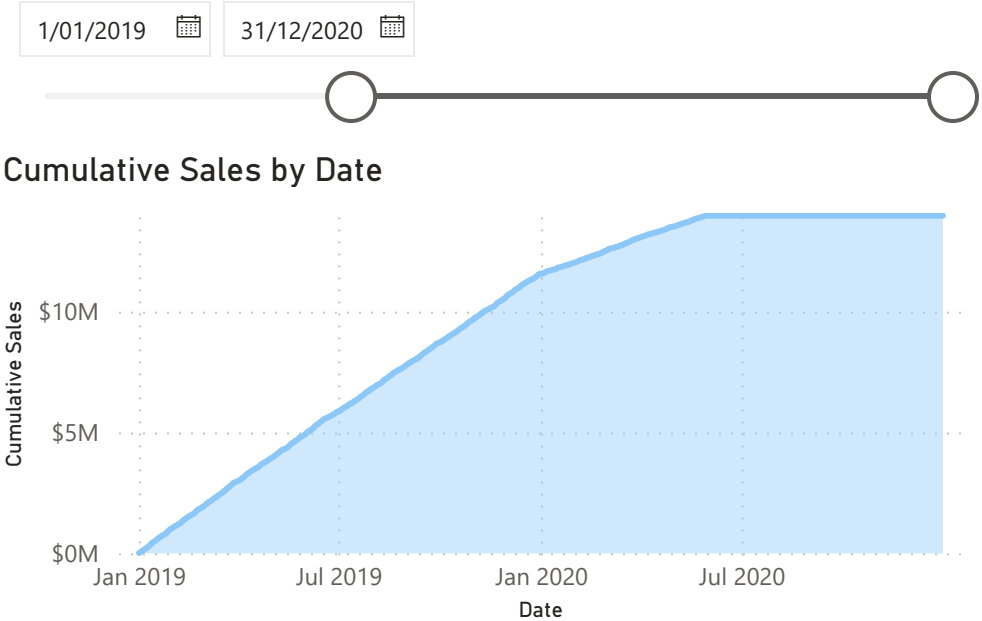


Total Sales by Customer



Sale by Customer

Customer Name	Total Profits	Total Sales	Total Cost	Total Transaction	Quantity Sold	Profit Margin
▲						
Aaron Carr	\$8,337	\$21,086	\$12,749	6	17	39.54%
Aaron Cruz	\$5,885	\$15,917	\$10,032	8	13	36.97%
Aaron Day	\$5,162	\$17,900	\$12,738	8	13	28.84%
Aaron Johnson	\$107	\$315	\$208	1	1	33.97%
Aaron Miller	\$6,611	\$17,669	\$11,058	9	15	37.42%
Aaron Mills	\$1,904	\$9,517	\$7,613	8	14	20.01%
Aaron Moreno	\$7,572	\$22,000	\$14,428	10	19	34.42%
Aaron Tucker	\$6,784	\$20,369	\$13,585	8	13	33.31%
Adam Alexander	\$3,723	\$10,082	\$6,359	3	6	36.93%
Adam Bailey	\$10,109	\$33,310	\$23,201	13	22	30.35%
Adam Duncan	\$4,403	\$12,630	\$8,227	6	14	34.86%
Adam Hernandez	\$3,921	\$10,670	\$6,749	6	13	36.75%
Adam Hunter	\$4,962	\$15,907	\$10,945	5	11	31.19%
Adam Jenkins	\$6,601	\$15,640	\$9,039	7	16	42.21%
Adam Mccoy	\$2,136	\$5,411	\$3,275	4	5	39.48%
Adam Mcdonald	\$3,665	\$11,144	\$7,479	5	6	32.89%
Adam Myers	\$3,752	\$14,252	\$10,500	4	10	26.33%
Adam Riley	\$1,861	\$11,535	\$9,674	3	7	16.13%
Adam Thompson	\$6,146	\$16,214	\$10,068	5	9	37.91%
Adam Wheeler	\$4,567	\$10,498	\$5,931	4	10	43.50%
Adam White	\$4,530	\$12,356	\$7,826	6	12	36.66%
Alan Gomez	\$6,604	\$16,142	\$9,538	4	9	40.91%
Alan Green	\$7,544	\$20,697	\$13,153	8	19	36.45%
Alan Miller	\$11,433	\$39,620	\$28,187	15	29	28.86%
Alan Parker	\$7,016	\$19,181	\$12,165	11	20	36.58%
Alan Perry	\$5,514	\$19,955	\$14,441	5	14	27.63%
Alan Scott	\$10,453	\$34,466	\$24,013	16	32	30.33%
Total	\$4,538,413	\$13,970,446	\$9,432,033	5909	11428	32.49%



Date	Total Sales	LY Sales	Cumulative Sales
▲			
1/01/2019 12:00:00 AM	\$16,501	\$60,777	\$16,501
2/01/2019 12:00:00 AM	\$26,102	\$39,297	\$42,603
3/01/2019 12:00:00 AM	\$33,849	\$7,861	\$76,452
4/01/2019 12:00:00 AM	\$30,639	\$28,193	\$107,091
5/01/2019 12:00:00 AM	\$20,695	\$25,968	\$127,786
6/01/2019 12:00:00 AM	\$38,171	\$27,311	\$165,957
7/01/2019 12:00:00 AM	\$35,972	\$37,426	\$201,929
8/01/2019 12:00:00 AM	\$24,416	\$36,614	\$226,345
9/01/2019 12:00:00 AM	\$37,324	\$28,954	\$263,669
10/01/2019 12:00:00 AM	\$35,375	\$6,947	\$299,044
11/01/2019 12:00:00 AM	\$45,944	\$19,572	\$344,988
12/01/2019 12:00:00 AM	\$34,180	\$54,444	\$379,168
Total	\$13,970,446	\$23,256,308	\$13,970,446