

BANK LOAN REPORT: SUMMARY



Summary

Overview

Details

State

All

Grade

All

Purpose

All

Total Loan Applications

38.6K

MTD4.3K

MoM6.9%

Total Funded Amount

\$435.8M

MTD\$54.0M

MoM13.0%

Total Amount Received

\$473.1M

MTD\$58.1M

MoM15.8%

Average Interest Rate

12.0%

MTD12.4%

MoM3.5%

Average DTI

13.3%

MTD13.7%

MoM2.7%

GOOD LOAN ISSUED

86.2%

Good Loan Applications

33.2K

Good Loan Funded Amount

\$370.2M

Good Loan Received Amount

\$435.8M

BAD LOAN ISSUED

13.8%

Bad Loan Applications

5.3K

Bad Loan Funded Amount

\$65.5M

Bad Loan Received Amount

\$37.3M

LOAN STATUS							
Loan Status	Total Loan Application	Total Funded Amount	Total Amount Received	MTD Amount Received	MTD Funded Amount	Average Interest Rate	Average DTI
Charged Off	5333	\$6,55,32,225	\$3,72,84,763	\$53,24,211	\$87,32,775	13.88%	14.00%
Current	1098	\$1,88,66,500	\$2,41,99,914	\$49,34,318	\$39,46,625	15.10%	14.72%
Fully Paid	32145	\$35,13,58,350	\$41,15,86,256	\$4,78,15,851	\$4,13,02,025	11.64%	13.17%
Grand Total	38576	\$43,57,57,075	\$47,30,70,933	\$5,80,74,380	\$5,39,81,425	12.05%	13.33%

BANK LOAN REPORT: OVERVIEW



Summary

Overview

Details

Select Measure

Total Amount Rec... ▾

State

All ▾

Grade

All ▾

Good vs Bad Loan

All ▾

Total Loan Applications

38.6K

MTD

4.3K

MoM

6.9%

Total Funded Amount

\$435.8M

MTD

\$54.0M

MoM

13.0%

Total Amount Received

\$473.1M

MTD

\$58.1M

MoM

15.8%

Average Interest Rate

12.0%

MTD

12.4%

MoM

3.5%

Average DTI

13.3%

MTD

13.7%

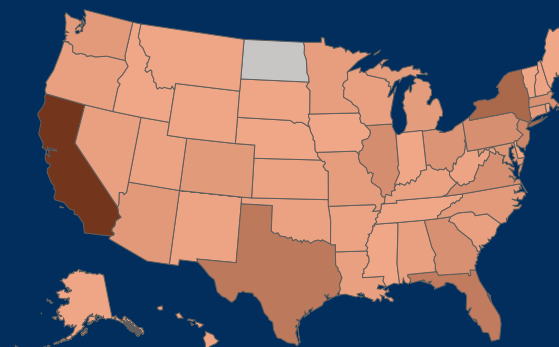
MoM

2.7%

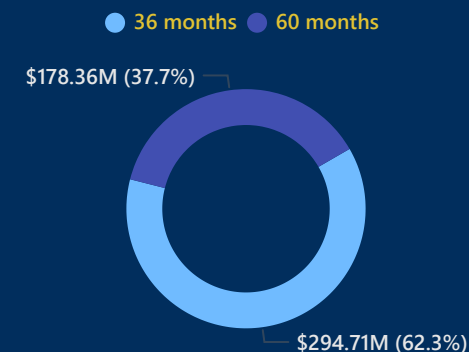
Total Amount Received by Month



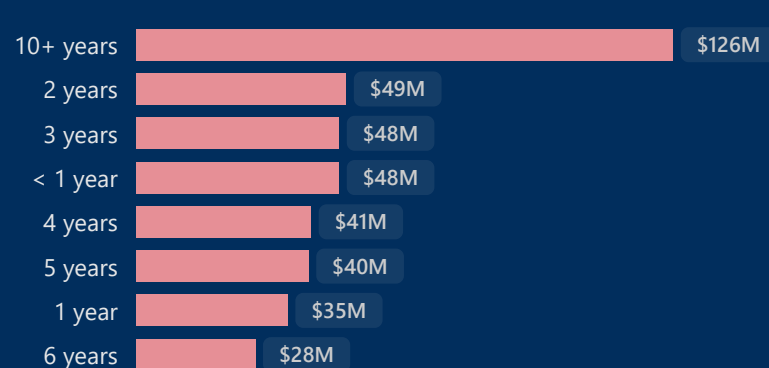
Total Amount Received by State



Total Amount Received by Term



Total Amount Received by Employee Length



Total Amount Received by Purpose



Total Amount Received by Home Ownership



BANK LOAN REPORT: DETAILS



Total Loan Applications

38.6K

MTD

4.3K

MoM

6.9%

Total Funded Amount

\$435.8M

MTD

\$54.0M

MoM

13.0%

Total Amount Received

\$473.1M

MTD

\$58.1M

MoM

15.8%

Average Interest Rate

12.0%

MTD

12.4%

MoM

3.5%

Average DTI

13.3%

MTD

13.7%

MoM

2.7%

Summary

Overview

Details

State

All

Grade

All

Good vs Bad Loan

All

ID	Purpose	Home Ownership	Grade	Sub Grade	Issue Date	Total Funded Amount	Interest Rate	Installment	Total Amount Received
54734	Debt consolidation	RENT	B	B4	09 August 2021	\$25,000	0.12	829.10	\$29,330
55742	credit card	RENT	B	B5	08 May 2021	\$7,000	0.11	228.22	\$8,216
57245	Debt consolidation	OWN	C	C2	10 March 2021	\$1,200	0.13	40.50	\$1,458
57416	Debt consolidation	RENT	C	C3	09 November 2021	\$10,800	0.14	366.86	\$13,208
58915	Debt consolidation	RENT	B	B3	08 April 2021	\$7,500	0.10	162.34	\$5,844
59006	credit card	MORTGAGE	C	C5	09 September 2021	\$3,000	0.14	102.92	\$3,705
61390	credit card	MORTGAGE	A	A5	10 February 2021	\$4,000	0.08	125.13	\$4,452
61419	Debt consolidation	RENT	D	D2	10 February 2021	\$5,600	0.15	194.02	\$6,475
62102	Debt consolidation	RENT	B	B1	10 April 2021	\$3,200	0.10	103.08	\$3,414
65426	car	MORTGAGE	B	B1	09 August 2021	\$4,000	0.11	131.22	\$2,755
65640	home improvement	MORTGAGE	C	C2	08 May 2021	\$5,000	0.11	87.19	\$3,154
66431	Debt consolidation	RENT	B	B5	09 February 2021	\$2,525	0.12	84.12	\$3,028
66749	Debt consolidation	MORTGAGE	C	C4	08 December 2021	\$10,625	0.13	360.43	\$12,975
66943	Debt consolidation	RENT	B	B4	10 August 2021	\$2,800	0.11	61.57	\$3,144
66964	Debt consolidation	MORTGAGE	D	D3	08 June 2021	\$7,500	0.13	253.58	\$9,129
67503	Debt consolidation	MORTGAGE	A	A4	09 October 2021	\$10,000	0.09	316.11	\$11,280
68163	small business	MORTGAGE	A	A3	10 February 2021	\$3,000	0.07	92.82	\$3,342