

Overview of Sales Report 2014-2017

Record Count

337

↑ 17.0%

Total Sales

103.7K

↑ 9.6%

Total Profit

24.6K

↑ 20.9%

%Profit

23.72%

↑ 10.3%

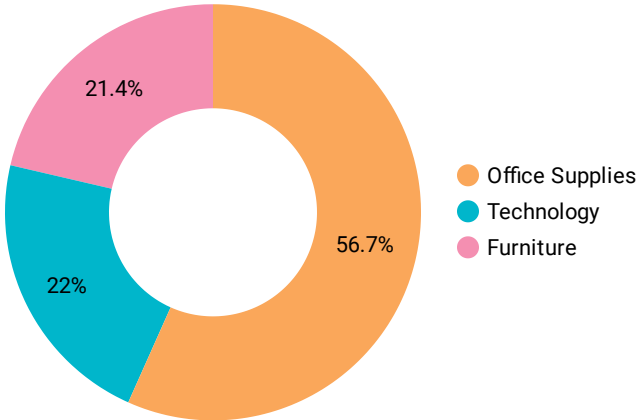
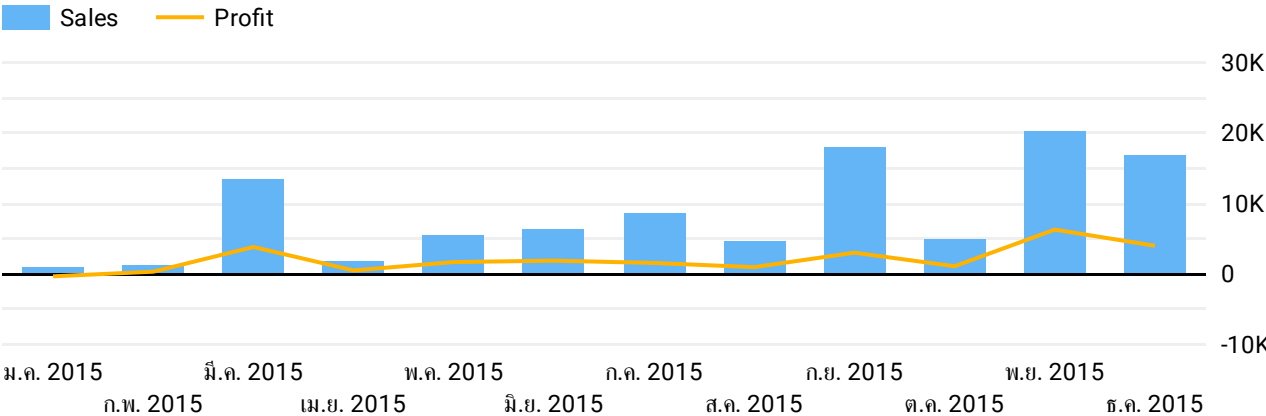
Total Quantity

1,241

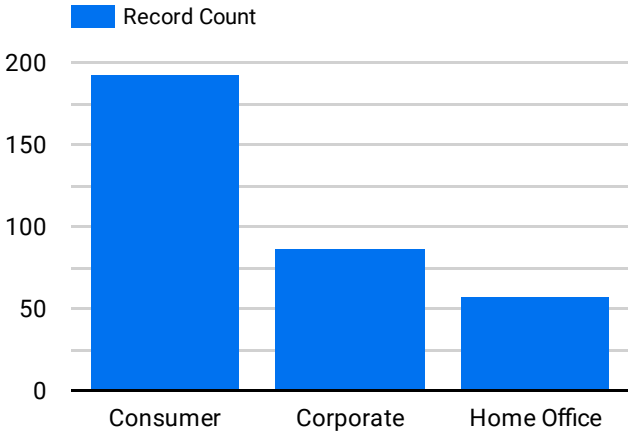
↑ 13.1%

1 ม.ค. 2015 - 31 ธ.ค. 2015

State: Washington, New ... (2)



	Customer N...	Postal C...	State	City	Reco...	Avg Sal...	Profit
1.	Victoria Wilson	98006	Washington	Bellevue	1	5.28	1.53
2.	Valerie Domin...	10011	New York	New York City	5	444.01	841.94
3.	Tracy Hopkins	10009	New York	New York City	2	98.88	70.92
4.	Tracy Collins	10024	New York	New York City	2	32.86	26.3
5.	Tony Chapman	98115	Washington	Seattle	1	141.96	22.71
6.	Tom Prescott	11520	New York	Freeport	1	322.59	64.52
7.	Tim Brockman	10024	New York	New York City	2	327.94	314.1
8.	Ted Trevino	14609	New York	Rochester	2	326.21	197.38
9.	Tania Norvell	10009	New York	New York City	1	559.93	167.98



Overview of Sales Report 2014-2017

Segment: Consumer (1) ▾

