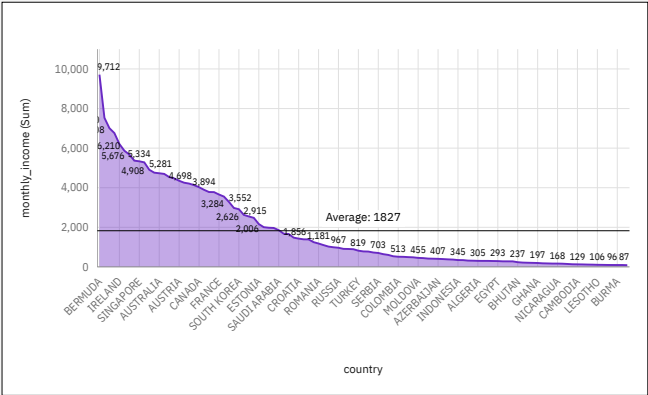




Cost of living Analysis

Monthly Income according to Country

- country BERMUDA has the highest values of both monthly income and cost index.
- Across all countries, the sum of monthly income is over 195 thousand.
- monthly income is unusually high in BERMUDA.



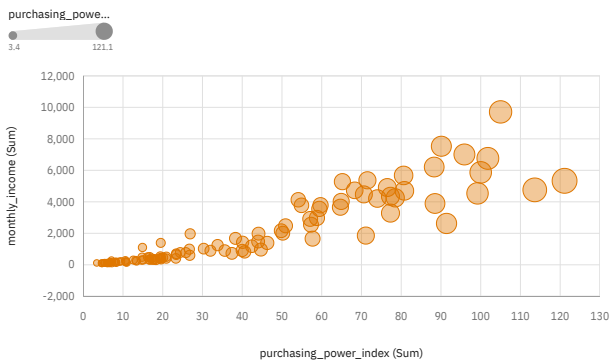
Country according to Comfort Index

- country SINGAPORE has the highest Total comfort index but is ranked #9 in Total monthly income.
- The average value of comfort index is 22.39.
- country BERMUDA has the highest Total monthly income but is ranked #3 in Total comfort index.
- comfort_index ranges from 1.963, in HAITI, to 71.12, in SINGAPORE.



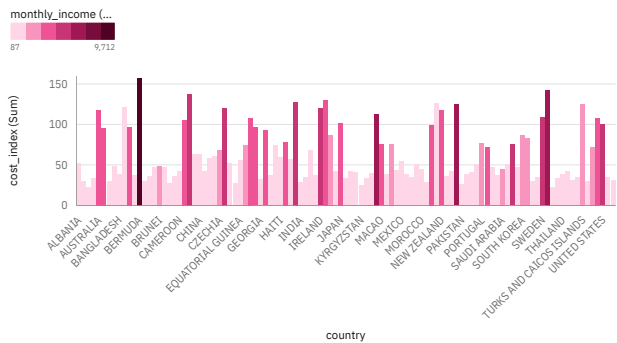
Purchasing Power Index by Monthly Income

- country SINGAPORE has the highest Total purchasing power index but is ranked #9 in Total monthly income.
- monthly income and purchasing power index have a strong positive linear association, being $monthly_income = -730.2 + 65.47 * purchasing_power_index$.
- The total of monthly income is over 195 thousand.



Cost Index by country Colored by Monthly Income

- country BERMUDA has the highest values of both cost index and monthly income.
- The overall number of results for monthly income is 107.
- cost index ranges from 22.8, in TAJIKISTAN, to 157.6, in BERMUDA.
- Across all countries, the sum of cost_index is over 6500.



Purchasing Power according to Country

- country BERMUDA has the highest Total cost index but is ranked #3 in Total purchasing power index.
- purchasing power index ranges from 3.4, in HAITI, to 121.1, in SINGAPORE.
- For purchasing power index, the most significant values of country are SINGAPORE and QATAR, whose respective purchasing power index values add up to 234.7, or 5.7 % of the total.

