

Age

18

60

Gender

Select all

Female

Male

Department

Select all

Human Resources

Research & Develop...

Sales

## HR DASHBOARD

Overview


Total Employees

1,470

Avg Job Satisfaction

2.73


Female



588

40%

Male

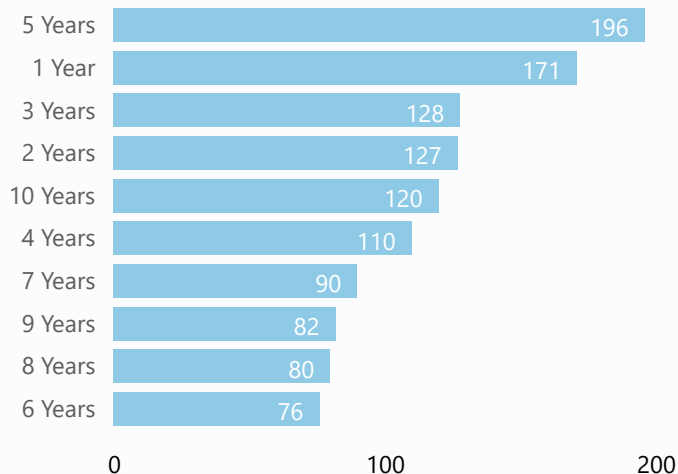


882

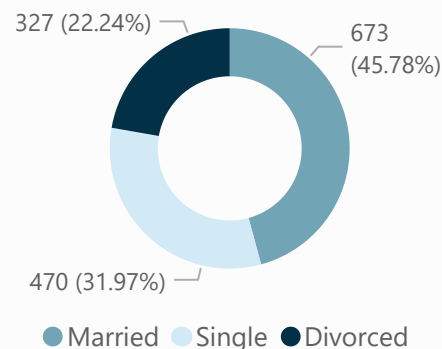
60%

If Average Score is greater than 3 -> Bad

Top 10 Total Employees by ServiceYear



Total Employees by MaritalStatus



Avg Environment Satisfaction

2.72

Avg Relationship Satisfaction

2.71

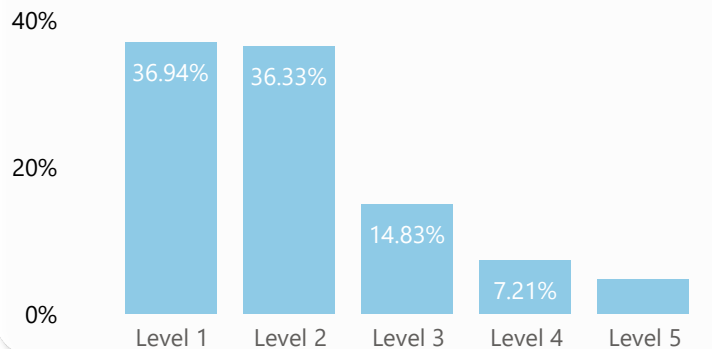
Age Average

36.92

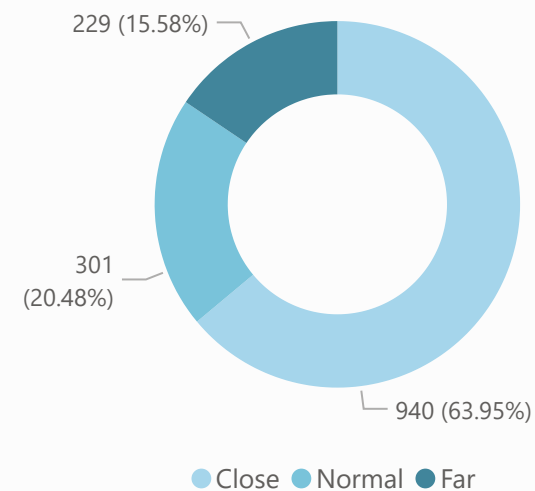
Avg of Service Year

7.01

Total Employees by Job Level



Total Employees by Distance Status



Age

Gender

Select all

Female

Male

Department

Select all

Human Resources

Research & Develop...

Sales

**HR DASHBOARD**  
Overview

Total Employees

1,470

Avg Job Satisfaction

2.73

Avg Monthly Income

6.50K

Avg Training Time LY

2.80

Due for Promotion

72

4.9%

Will be Renchented

117

8.0%

Normal Employee

1.28K

87.1%

