

Year, Qtr

☒ Select all

^ ☐ 2024

☐ Q-1

☐ Q-2

☐ Q-3

☐ Q-4

^ ☒ 2025

☒ Q-1

☐ Q-2

☐ Q-3

☐ Q-4

Race

☐ Select all

☐ Asian

☐ Black

☐ Hispanic

☐ Other

☐ White

Out-of-Pocket

\$39...

Average Out-of-Pocket
\$259

Billing Amount

\$1M

Average Billing Amount
per visit \$711

Insurance Covered

\$68...

Average Insurance
Covered \$457

Medication Cost

\$16...

Average Medication Cost
\$108

Room Charges

\$112K

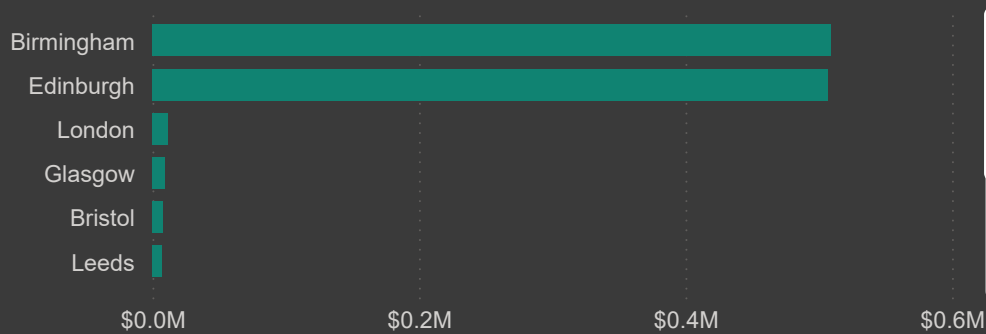
Average Room Charge
\$74

Treatment Cost

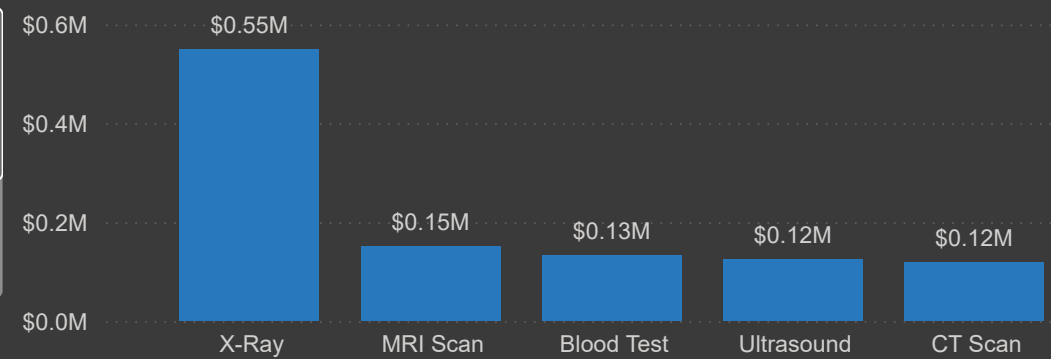
\$80...

Average Treatment Cost
\$528

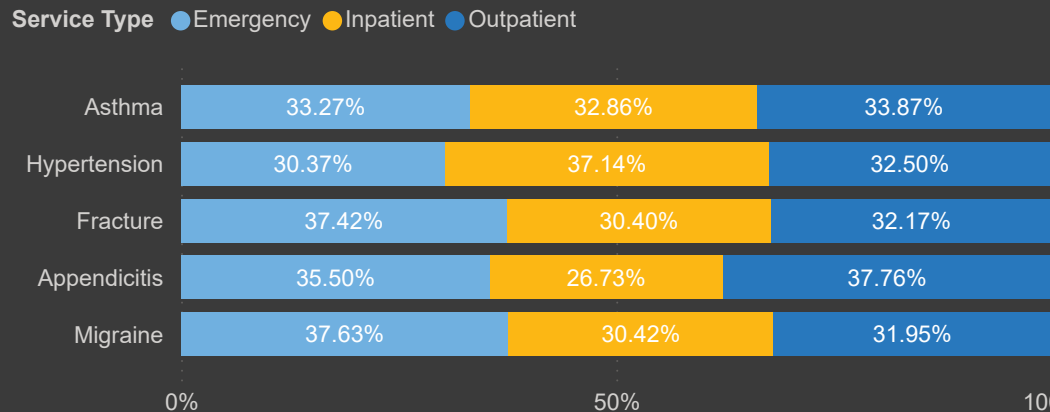
Total Billing Amount by City



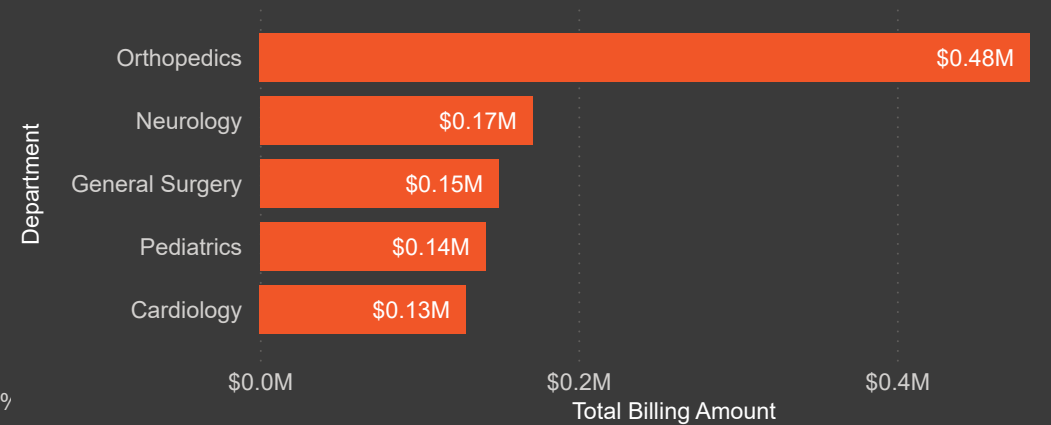
Total Billing Amount by Procedure



Total Billing Amount by Diagnosis and Service Type



Total Billing Amount by Department



Quick measure