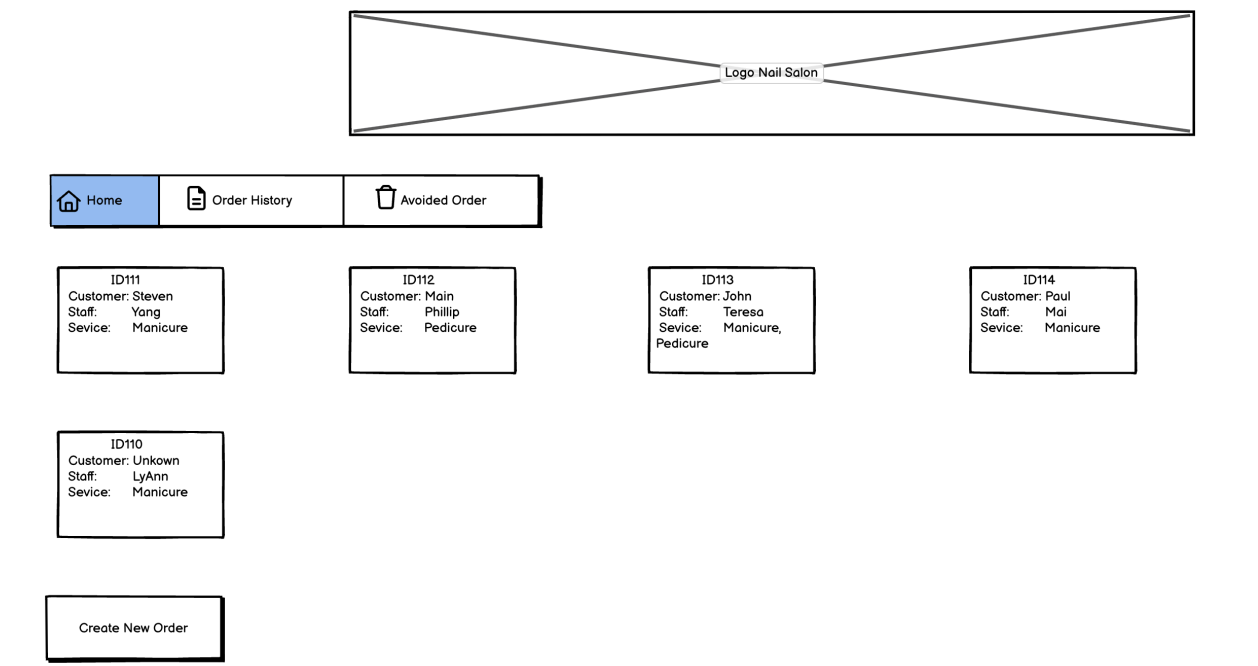


A Nail-Salon Web App Point-of-Sales System

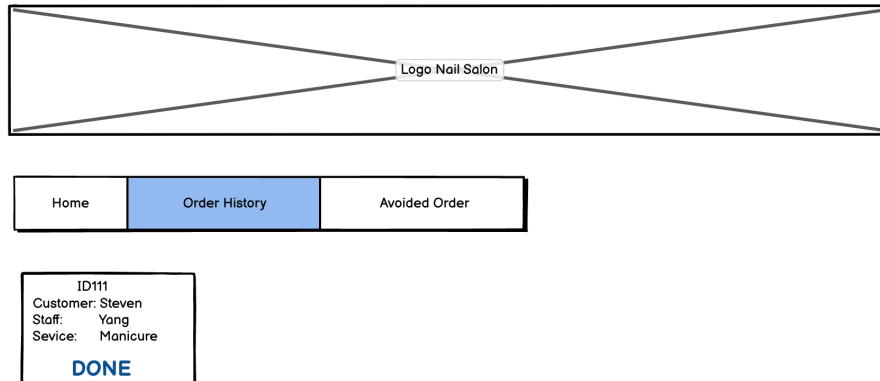
Storyboards of user interaction:

1. Click on Menu bar:

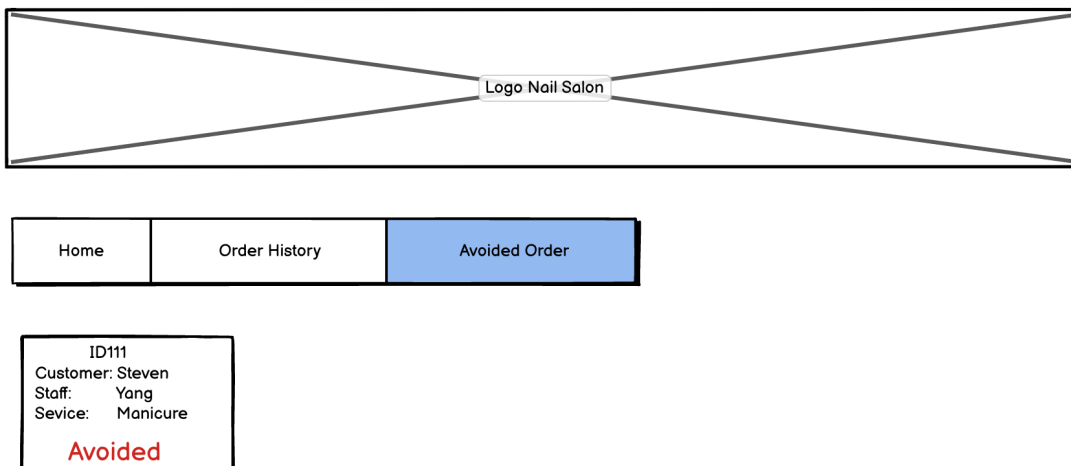
The application start with home page:



Cashier or manager can click on menu bar for Order History => the system will load all Order history by date



Cashier or manager can click on menu bar for Avoided Order button => the system will load all Avoided Order by date



2. Click on a cart in Home page:

Logo Nail Salon

Home

Order History

Avoided Order

ID111
Customer: Steven
Staff: Yang
Service: Manicure

ID112
Customer: Main
Staff: Phillip
Service: Pedicure

ID113
Customer: John
Staff: Teresa
Service: Manicure,
Pedicure

ID114
Customer: Paul
Staff: Mai
Service: Manicure

ID110
Customer: Unkown
Staff: LyAnn
Service: Manicure

Create New Order

Cashier / manager click to order ID111 => system will show
Order detail with customer's phone

Home

Order History

Avoided Order

Staff: Yang

Menu

Manicure

Manicure

Gel Manicure

Dip Nail Manicure

Pedicure

Spa Pedicure

Pedicure

Gel Pedicure

Other

French Tip

Nail Art

Order ID: ID111

Customer's name: Steven

Customer's phone: 0122546382

Staff: Yang

Manicure

\$35

Sub- Total:

\$35

Tax:

\$2.8

Total:

\$37.8

Check-out

Cashier / manager click on Gel Manicure button to add more service => The system will add more “Gel Manicure” into cart

Home

Order History

Avoided Order

Order History page
⌘+Click to open

Staff:

Menu

Manicure

Manicure

Gel Manicure

Dip Nail Manicure

Pedicure

Spa Pedicure

Pedicure

Gel Pedicure

Other

French Tip

Nail Art

Order ID: ID111

Customer's name: Steven

Customer's phone: 0122546382

Staff: Yang

Manicure

\$35

Gel manicure

\$55

Sub- Total:

\$90

Tax:

\$7.2

Total:

\$97.2

Check-out

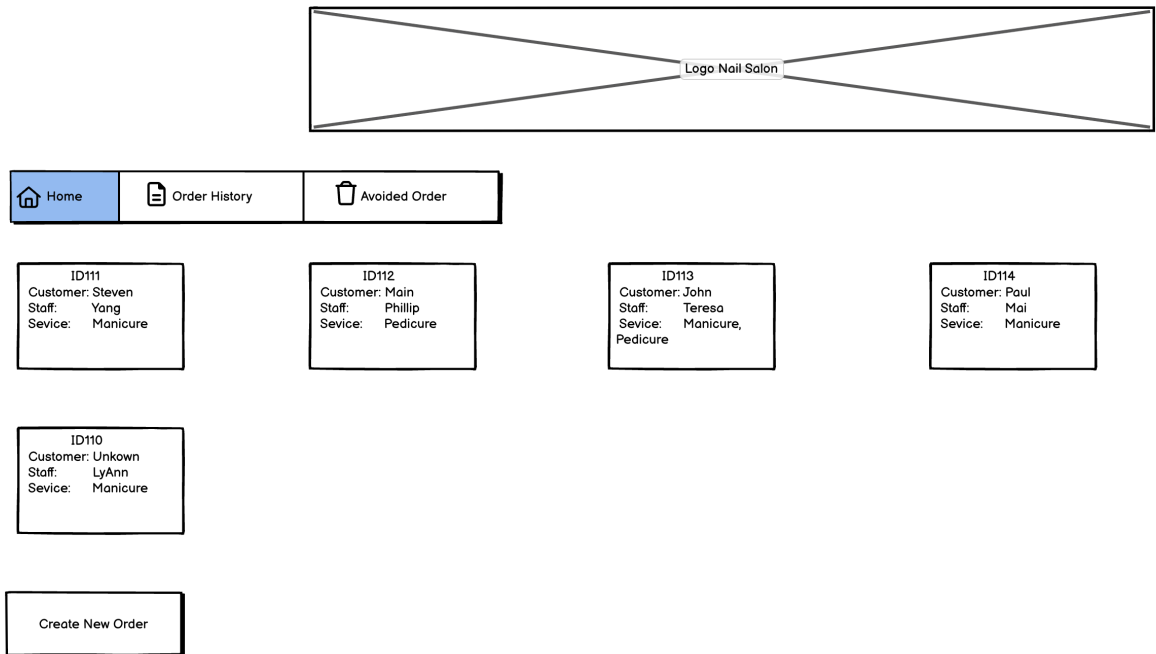
Cashier / manager click on Check-out button to check out order => system will show check-out successfully

Your order payment successfully!!!!!!

Back To Order History

3. Click Create New Order button at Home page

Cashier / manager click on “Create New Order” button =>
system will show Create New Order page



The Create New Order page:

Home	Order History	Avoided Order
------	---------------	---------------

Please enter customer's phone number:

7	8	9
4	5	6
1	2	3
0		←
Skip		OK

Customer's phone displayed here!!!!

If cashier / manager clicks Skip button => system will show Order detail page without customer's phone number

Home	Order History	Avoided Order
------	---------------	---------------

Staff: <input type="text"/>	Order ID: ID110
	Customer's name: Unknown
	Customer's phone: Unknown
	Staff:
<h3>Menu</h3>	
Manicure	
<div>Manicure</div> <div>Gel Manicure</div> <div>Dip Nail Manicure</div>	
Pedicure	
<div>Spa Pedicure</div> <div>Pedicure</div> <div>Gel Pedicure</div>	
Other	
<div>French Tip</div> <div>Nail Art</div>	
<div><div><div>Manicure</div><div>\$35</div></div></div>	
<div>Sub- Total: \$35</div> <div>Tax: \$2.8</div> <div>Total: \$37.8</div>	
<div>Check-out</div>	

In this page customer is “Unknown”

Cashier / manager can enter Staff name. Example: LyAnn

Home	Order History	Avoided Order
------	---------------	---------------

Staff:

Menu

Manicure

ManicureGel ManicureDip Nail Manicure

Pedicure

Spa PedicurePedicureGel Pedicure

Other

French TipNail Art

Order ID: ID110
Customer's name: Unknown
Customer's phone: Unknown
Staff: LyAnn

Manicure\$35

Sub- Total: \$35
Tax: \$2.8
Total: \$37.8

Check-out

If Cashier / manager click phone number of customer:

Home	Order History	Avoided Order
------	---------------	---------------

Please enter customer's phone number:

7	8	9
4	5	6
1	2	3
0		←
Skip		OK

Customer'phone displayed here!!!!

Cashier / Manager click on number board customer's phone =>
system will show number on textbox. Example: 0122546382

Home	Order History	Avoided Order
------	---------------	---------------

Please enter customer's phone number:

7	8	9
4	5	6
1	2	3
0		←
Skip		OK

0122 - 546 - 382

When Cashier / Manager click OK button => system will show add Name of customer page, and can add name customer "Steven"


Home	Order History	Avoided Order
------	---------------	---------------

Please enter customer's name:

Steven	OK
--------	----

When click OK button => the system will show Order detail
with customer's phone page

Home	Order History	Avoided Order
------	---------------	---------------

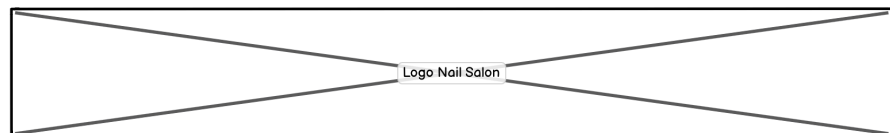
Staff: <input type="text" value="Yang"/>	Order ID: ID111
	Customer's name: Steven
	Customer's phone: 0122546382
	Staff: Yang
<h3>Menu</h3> <div><h4>Manicure</h4><div>ManicureGel ManicureDip Nail Manicure</div></div> <div><h4>Pedicure</h4><div>Spa PedicurePedicureGel Pedicure</div></div> <div><h4>Other</h4><div>French TipNail Art</div></div>	<div>Manicure \$35</div> <div>Sub- Total: \$35 Tax: \$2.8 Total: \$37.8</div> <div>Check-out</div>

Cashier/ manager can add Staff name and check out order by click on “Check out” button=> system will show check out successfully page.

Your order payment successfully!!!!!!

Back To Order History

When Cashier/ manager click “Back to Order History” button => the system will show Order History Page, and the status of order is DONE



Home	Order History	Avoided Order
------	---------------	---------------

ID111
Customer: Steven
Staff: Yang
Service: Manicure
DONE

Only manager can click on order at Order History page and avoid order=> it will show order history detail

Home	Order History	Avoided Order
------	---------------	---------------

Order ID: ID111

Customer's name: Steven

Customer's phone: 0122546382

Staff: Yang

Manicure	\$35
Sub- Total:	\$35
Tax:	\$2.8
Total:	\$37.8

Avoid

When manager click on “Avoid” button=> The system will change confirm again by pop-up dialog box

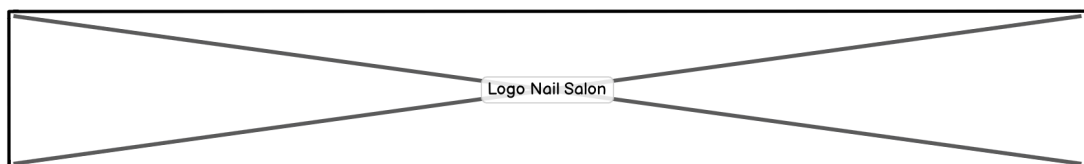
Do you want to avoid order?

YES

NO

If click NO => it will turn back Order History detail page

If click YES => will avoid successful and direct to Avoided Order page , and status of Order change “AVOIDED”



Home	Order History	Avoided Order
------	---------------	---------------

ID111
Customer: Steven
Staff: Yang
Service: Manicure
Avoided

