



Pizza Sales Report

[Home](#)[Best/Worst Sellers](#)

Time

17/01/2015



25/12/2015



Pizza Category

All



Pizza Name

All



\$770.62K

Total Revenue



20K

Total Orders



47K

Total Pizza Sold



\$38.28

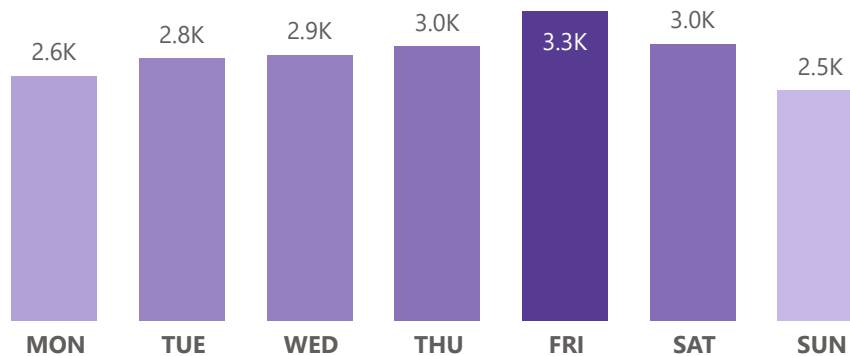
Avg Order Value



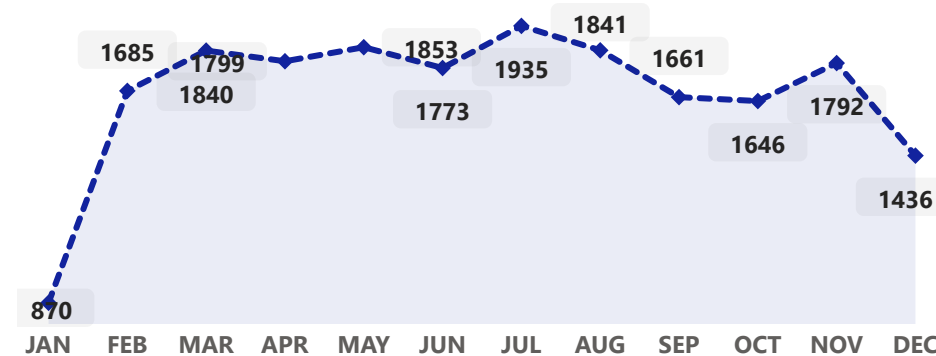
2.32

Avg Pizza Per Order

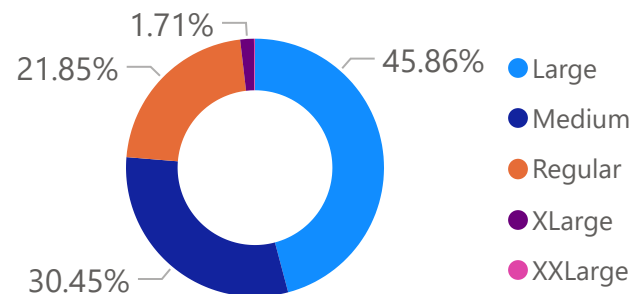
Daily Trend for Total Orders



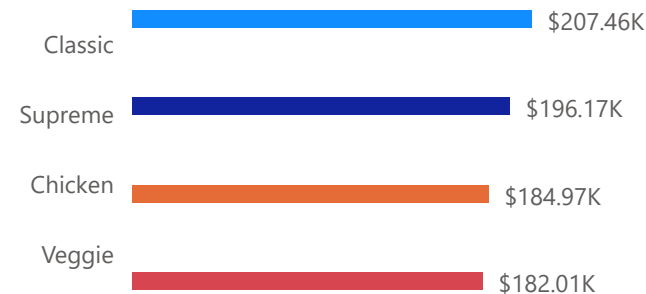
Monthly Trend for Total Orders




% of Sales by Pizza Size



Total Revenue by Pizza Category



Total Pizza Sold by Pizza Category





Pizza Sales Report

[Home](#)[Best/Worst Sellers](#)

Time



Pizza Category



Pizza Name



\$770.62K

Total Revenue



20K

Total Orders



47K

Total Pizza Sold



\$38.28


Avg Order Value



2.32

Avg Pizza Per Order

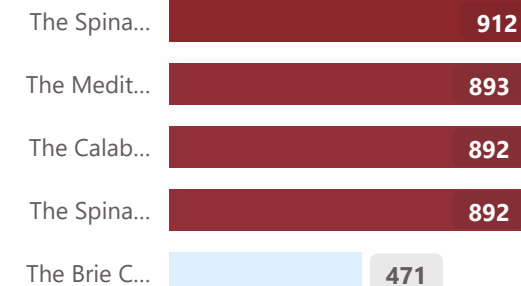
Total Revenue by pizza_name




Total Orders by pizza_name



Sum of quantity by pizza_name



Total Revenue by pizza_name



Total Orders by pizza_name



Sum of quantity by pizza_name

