

# AdventureWorks Sales

109.81M

Sales Revenue

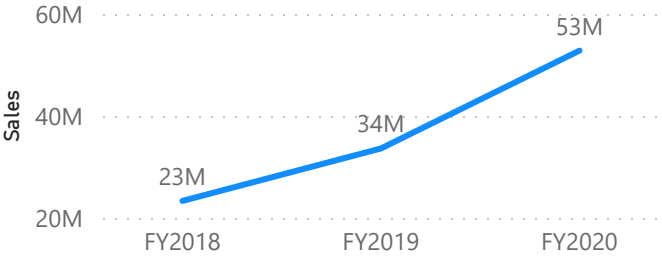
275K

Orders Made

12.55M

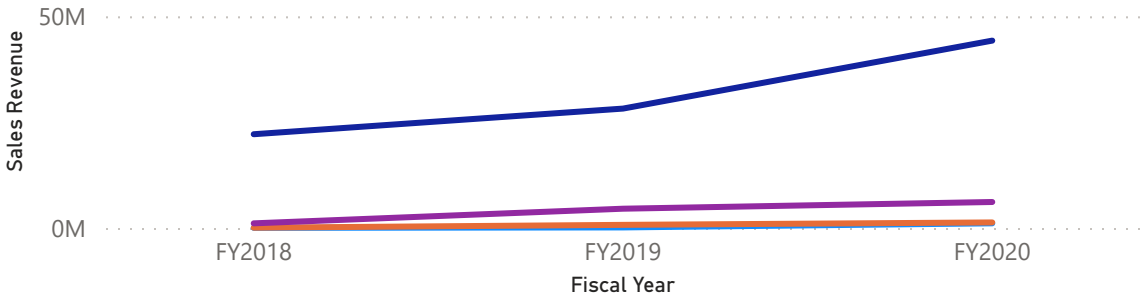
Sum of Profit Margin

Sales by Fiscal Year



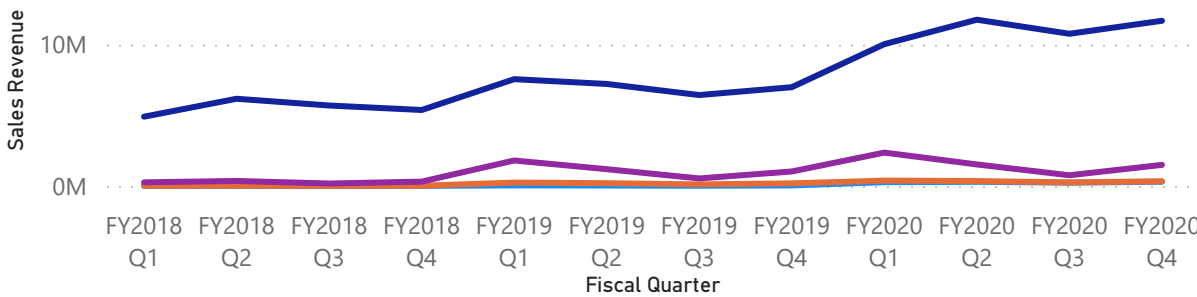
Sales Revenue by Fiscal Year and Category

Category Accessories Bikes Clothing Components

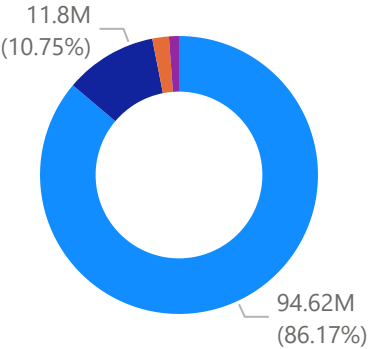


Sales Revenue and First Fiscal Quarter by Fiscal Quarter and Category

Category Accessories Bikes Clothing Components



Sales Revenue by Category



Category  
Bikes  
Components  
Clothing  
Accessories

Category	Profit Margin
Bikes	10,515,096.61
Components	1,032,966.48
Accessories	634,467.16
Clothing	368,836.00
Total	12,551,366.25

Average Order Quantity

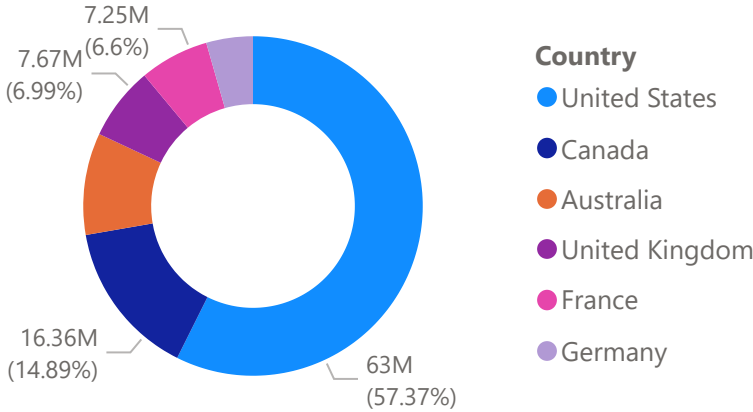


# AdventureWorks Sales

Business Type	Sum of Sales Amount
Specialty Bike Shop	6,756,166.18
Accessories	65,125.48
Clothing	252,933.91
Components	357,989.07
Bikes	6,080,117.73
[Not Applicable]	29,358,677.22
Clothing	339,772.61
Accessories	700,759.96
Bikes	28,318,144.65
Value Added Reseller	34,967,517.33
Accessories	175,002.81
Clothing	592,385.71
Components	3,307,774.48
Bikes	30,892,354.33
Warehouse	38,726,913.48
Accessories	331,169.64
Clothing	932,521.23
Components	8,133,313.11
Bikes	29,329,909.50
Total	109,809,274.20

Business Type	Sum of Profit Margin
Warehouse	-4,789.98
Value Added Reseller	447,474.93
Specialty Bike Shop	27,797.65
[Not Applicable]	12,080,883.65
Total	12,551,366.25

Sales revenue by Country



Sales Revenue by Reseller country

