





Report Generated by Test Manager

Title: **Test**

Author:

Date: **12-Feb-2017 20:13:24**

Summary

Name	Outcome	Duration (Seconds)
Results: 2017-Feb-12 20:12:46	2✓	12
 HSCLogicUnitTests	2✓	12
 BCM	✓	8
 BCMUnitTest01	✓	8
 Charger	✓	4
 CCRUnitTest01	✓	4

Results: 2017-Feb-12 20:12:46

Result Type: Result Set
Parent: None
Start Time: 2017-Feb-12 20:12:46
End Time: 2017-Feb-12 20:12:58
Outcome: Total: 2, Passed: 2

[Back to Report Summary](#)

HSCLogicUnitTests

Test Result Information

Result Type: Test File Result
Parent: [Results: 2017-Feb-12 20:12:46](#)
Start Time: 2017-Feb-12 20:12:46
End Time: 2017-Feb-12 20:12:58
Outcome: Total: 2, Passed: 2

Test Suite Information

Name: HSCLogicUnitTests

[Back to Report Summary](#)

BCM

Test Result Information

Result Type: Test Suite Result
Parent: [HSCLogicUnitTests](#)
Start Time: 2017-Feb-12 20:12:46
End Time: 2017-Feb-12 20:12:54
Outcome: Total: 1, Passed: 1

Test Suite Information

Name: BCM

[Back to Report Summary](#)

BCMUnitTest01

Test Result Information

Result Type: Test Case Result
Parent: [BCM](#)
Start Time: 2017-Feb-12 20:12:46
End Time: 2017-Feb-12 20:12:54
Outcome: **Passed**
Description:

Test case validates that appropriate power electronic components are enabled/disabled in response to the system power mode

Test Case Information

Name: BCMUnitTest01
Type: Simulation Test

Test Case Requirements

Description: 4784
Document: [..\Requirements\PowerModRingRequirements.csv](#)
Description: 4785
Document: [..\Requirements\PowerModRingRequirements.csv](#)
Description: 4786
Document: [..\Requirements\PowerModRingRequirements.csv](#)
Description: 4787
Document: [..\Requirements\PowerModRingRequirements.csv](#)

Simulation

System Under Test Information

Model: E28HSCModelv2
Harness: BCM_Harness
Harness Owner: E28HSCModelv2/HSC Logic/Body Control Module
Simulation Mode: normal
Configuration Set: Configuration1
Start Time: 0
Stop Time: 10
Checksum: 3900178623 372562863 2403026021 3410212757

Charger

Test Result Information

Result Type: Test Suite Result
Parent: [HSCLogicUnitTests](#)
Start Time: 2017-Feb-12 20:12:54
End Time: 2017-Feb-12 20:12:58
Outcome: Total: 1, **Passed: 1**

Test Suite Information

Name: Charger

[Back to Report Summary](#)

CCRUnitTest01

Test Result Information

Result Type: Test Case Result
Parent: [Charger](#)
Start Time: 2017-Feb-12 20:12:54
End Time: 2017-Feb-12 20:12:58
Outcome: **Passed**

Test Case Information

Name: CCRUnitTest01
Type: Simulation Test

Simulation

System Under Test Information

Model: E28HSCModelv2
Harness: Charger_Harness
Harness Owner: E28HSCModelv2/HSC Logic/Charger
Simulation Mode: normal
Configuration Set: Configuration1
Start Time: 0
Stop Time: 10
Checksum: 1071242150 843554285 1600065561 2819993829
