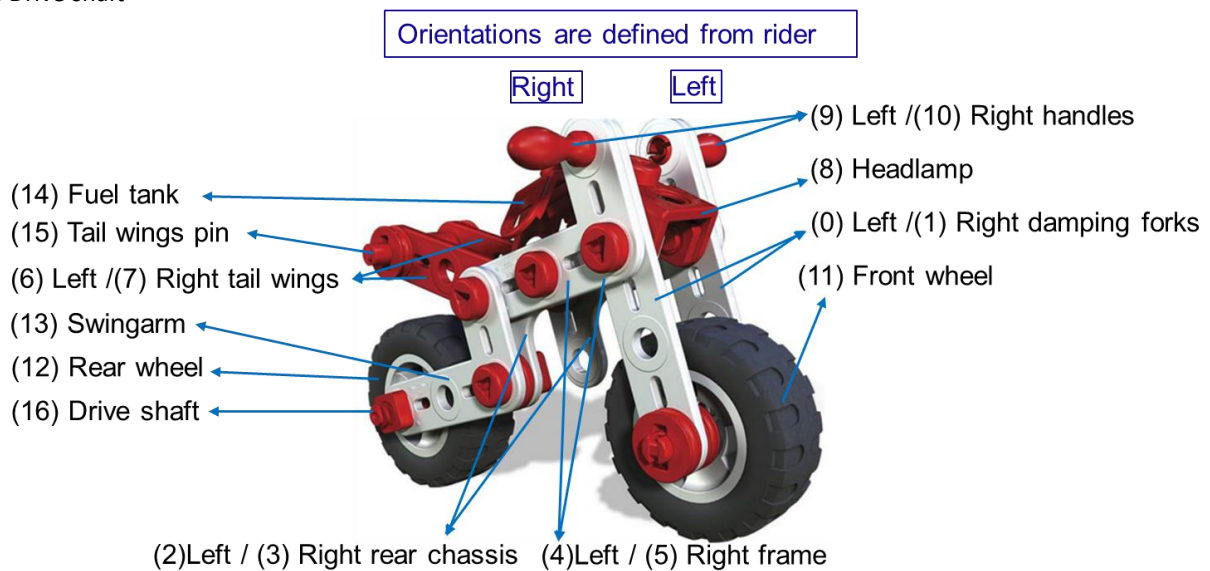



## Overview of the states in MECCANO-PSR

The binary code refer to whether a part is correctly located. The index of the code refers to these parts:




- 0. Left damping fork
- 1. Right damping fork
- 2. Left rear chassis
- 3. Right rear chassis
- 4. Left frame
- 5. Right frame
- 6. Left tail wing
- 7. Right tail wing
- 8. Headlamp
- 9. Left Handle
- 10. Right handle
- 11. Front wheel
- 12. Rear wheel
- 13. Swingarm
- 14. Fuel tank
- 15. Tail wings pin
- 16. Drive shaft

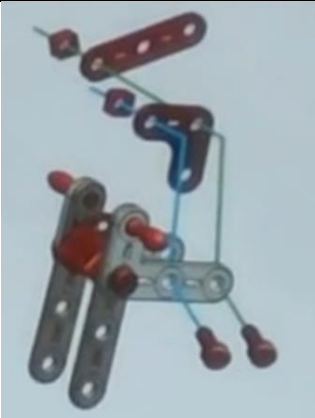

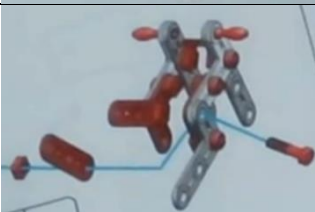

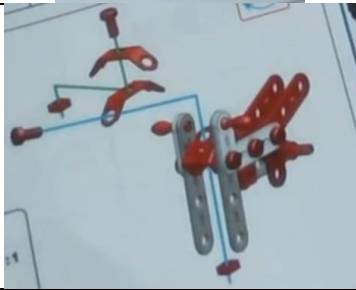


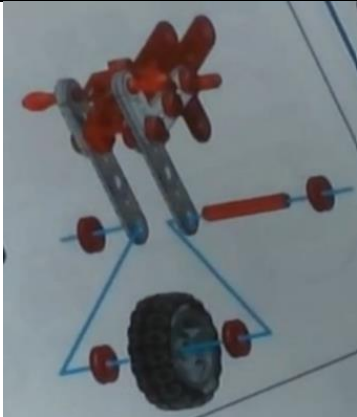


## Procedures



Procedure steps	Install components
1	Install: Headlamp, left damping fork, left frame
2	Install: right damping fork, right frame
3	Install: right handle, left handle
4	Install: left frame, left tail wings
5	Install: right rear chassis, swim arm
6	Install: Right tail wing
7	Install: Driving shaft
8	Install: Fuel tank
9	Install: Front wheel
10	Install: Rear wheel
11	Install: Tail wings pin

Image of state		Binary code	Name
		10001000100000000	State 1
		11001100100000000	State 2
		11001100111000000	State 3

		11101110111000000	State 4
		11111110111001000	State 5
		11111111111001000	State 6
		11111111111001001	State 7
		11111111111001101	State 8

		11111111111101101	State 9
		11111111111111101	State 10
		11111111111111111	State 11