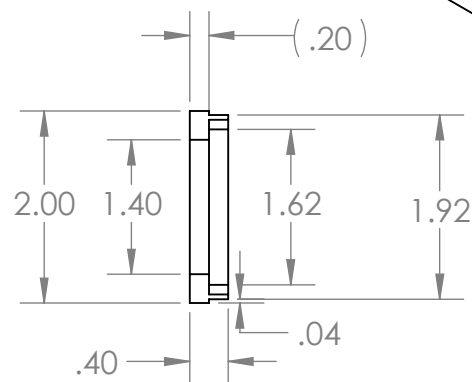
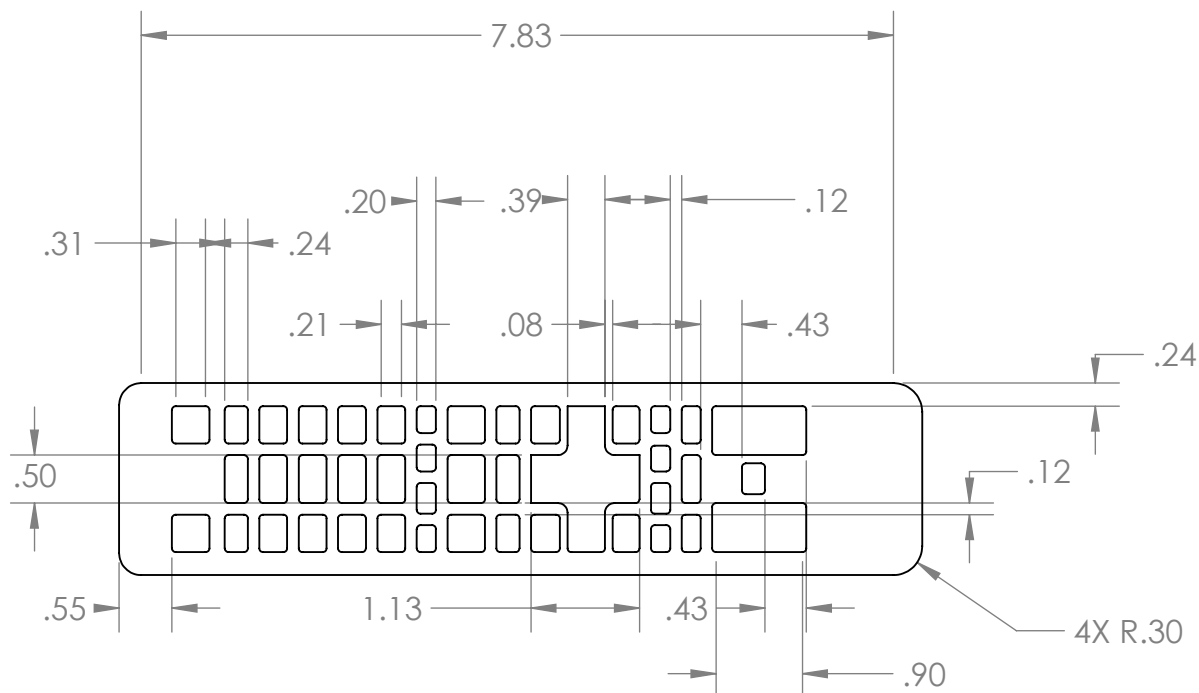
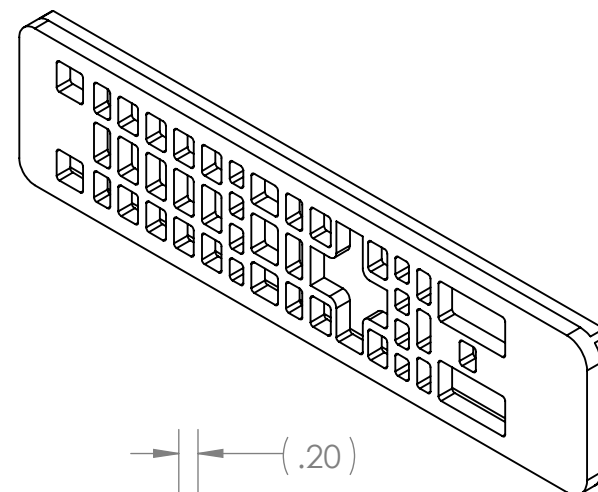


1

Technical drawing of a rectangular plate. The top dimension is 8.28. The bottom dimension is 8.36. The right side dimension is .20.

B



A

UNLESS OTHERWISE SPECIFIED:

NAME	DATE
------	------

Chaffey EGTECH

DIMENSIONS ARE IN INCHES  
TOLERANCES:  
FRACTIONAL ±  
ANGULAR: MACH ± BEND ±  
TWO PLACE DECIMAL ±  
THREE PLACE DECIMAL ±

DRAWN

TY

DATE \_\_\_\_\_

---


CHECKED

ENG APPR.

MFG APPR.

Q.A.

COMMENTS:

TITLE:

# TOP SIDE REMOTE

SIZE	PRICE	SALES
Small	10	100
Medium	20	200
Large	30	300

DWG. NO.	
----------	--

REV

# A

REP



SCALE: 1:2

WEIGHT: 0.087

SHEET 1 OF 1

**PROPRIETARY AND CONFIDENTIAL**

THE INFORMATION CONTAINED IN THIS  
DRAWING IS THE SOLE PROPERTY OF  
<INSERT COMPANY NAME HERE>. ANY  
REPRODUCTION IN PART OR AS A WHOLE  
WITHOUT THE WRITTEN PERMISSION OF  
<INSERT COMPANY NAME HERE> IS  
PROHIBITED.

NEXT ASSY

USED ON

INTERPRET GEOMETRIC  
TOLERANCING PER:

PVB

NONE

## APPLICATION

DO NOT SCALE DRAWING