

OVERVIEW

Overview

Director Analysis

Genre and Country Insights

Country

All

Year

1921

2016

254

Total Movies with Oscars

170.87M

Average Margin

5.8%



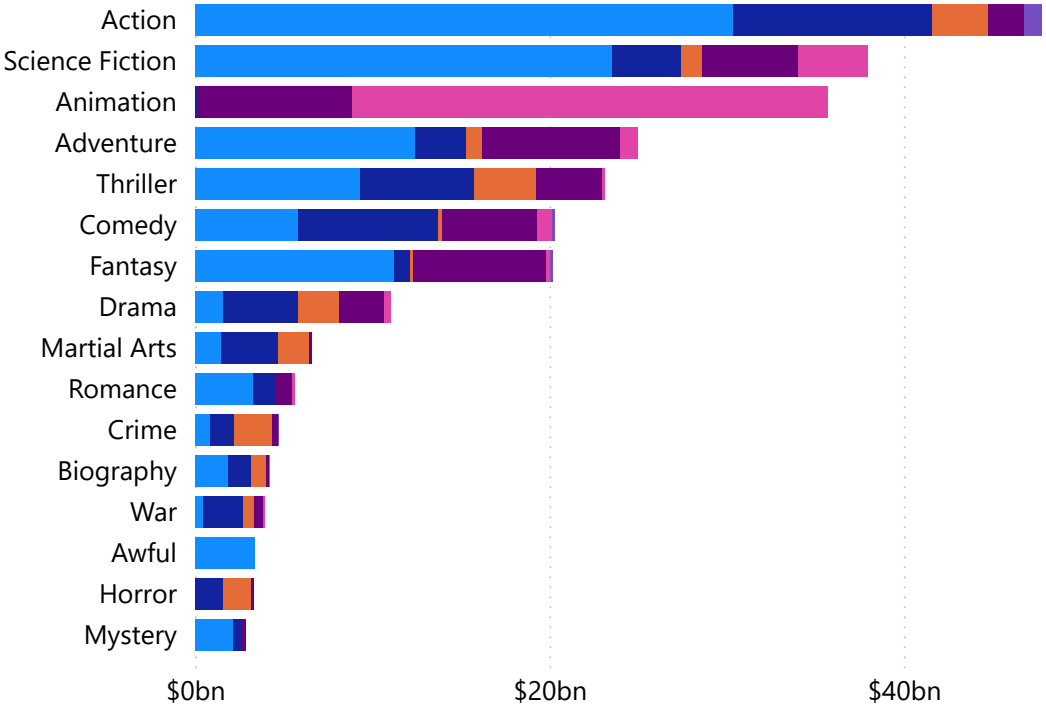
YoY Growth KPI

\$267.79bn

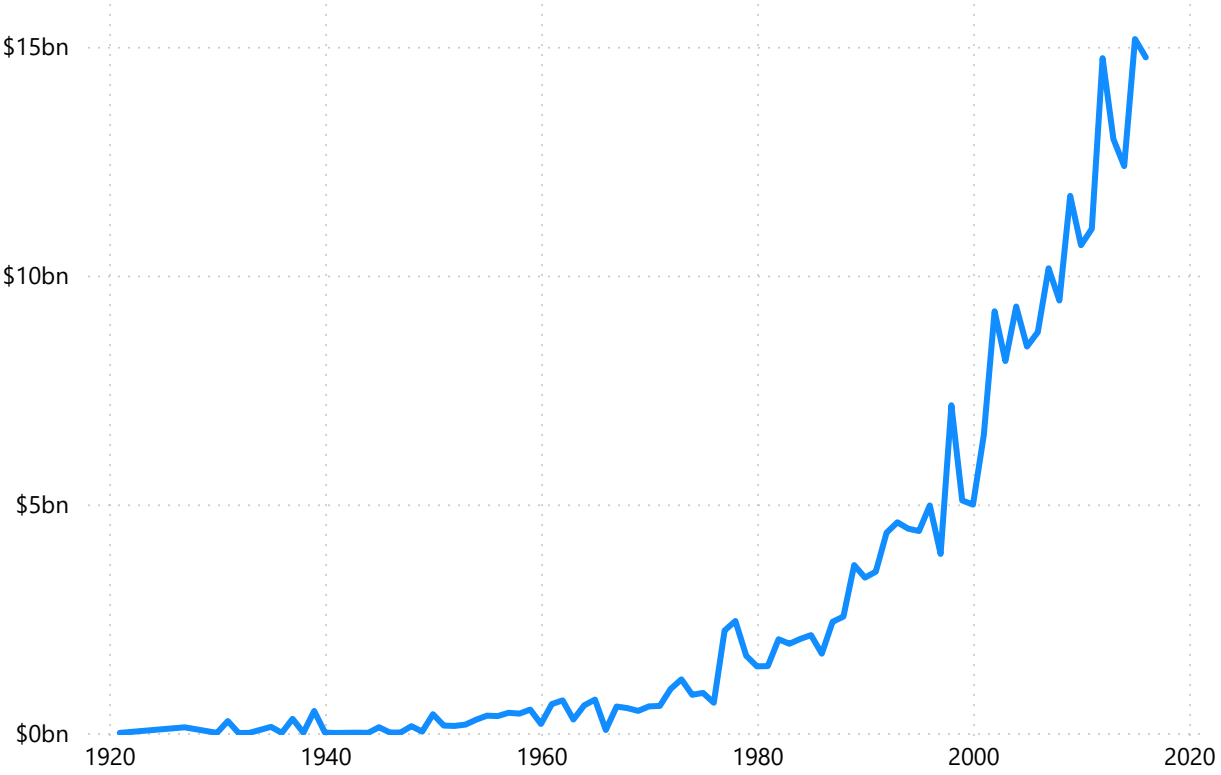
Total Box Office

Total Box Office by Genre and Certificate

Certificate 12 15 18 PG U Unknown



Box Office by Year

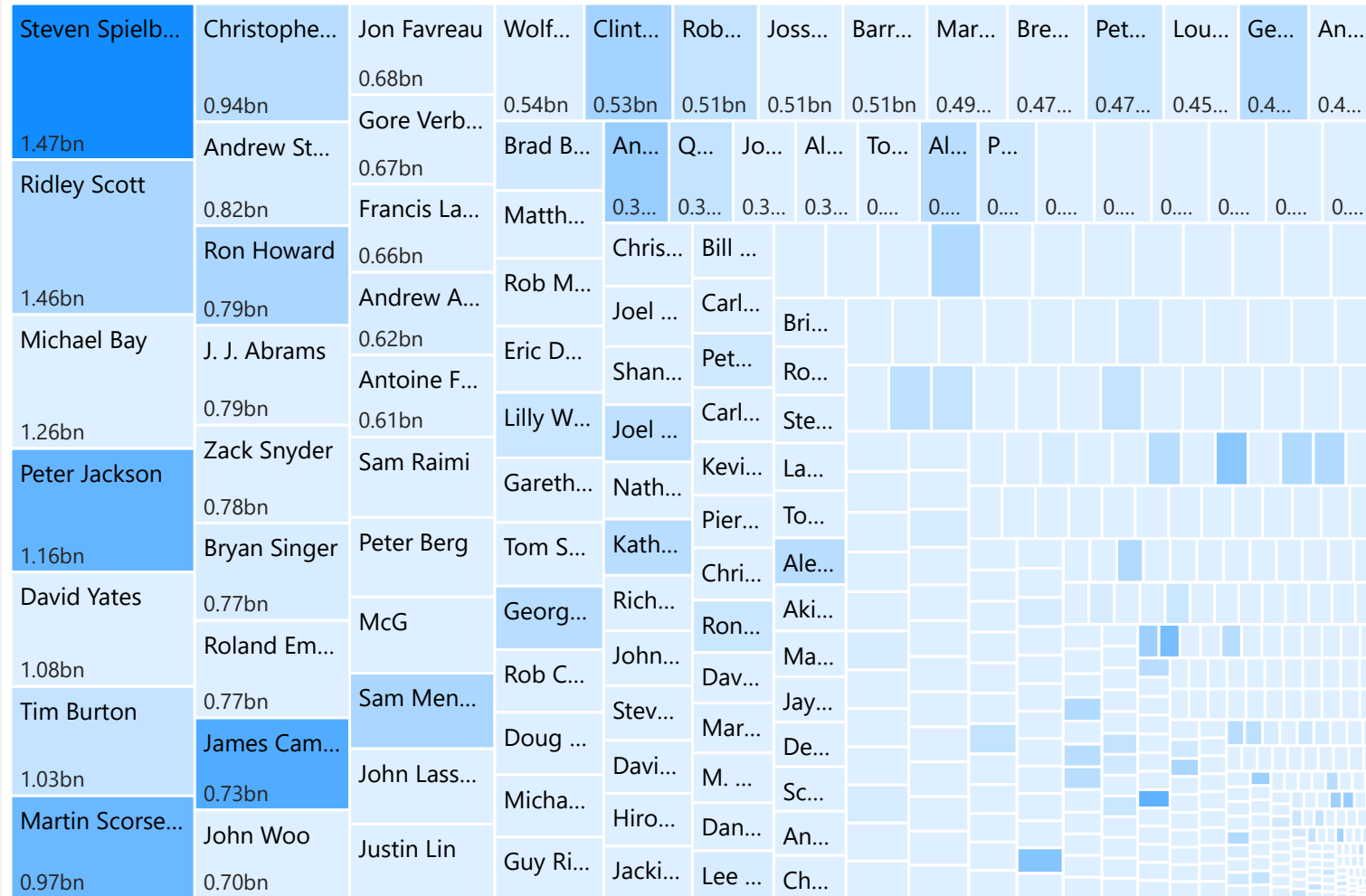


Director Analysis

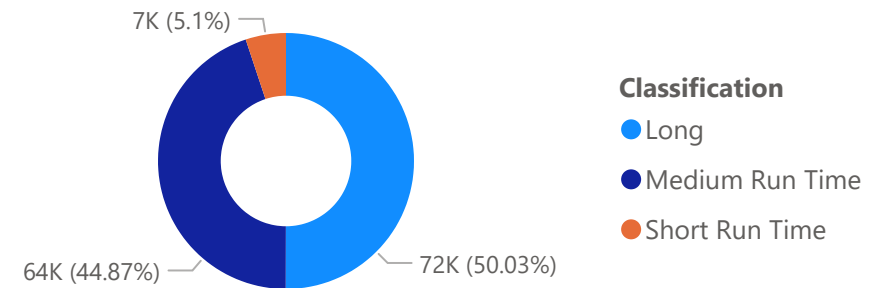
Genre

All

"Budget by Director (Size: Budget, Color: Oscar Wins)"



Run Time Classification



Directors	Nominations	Oscar Wins	Average Nomination
Adam McKay	0	0	4.57
Adrian Lyne	10	1	4.57
Akira Kurosawa	10	1	4.57
Akiva Schaffer	0	0	4.57
Alan J. Pakula	8	4	4.57
Alan Taylor	0	0	4.57
Albert Pyun	0	0	4.57
Alejandro G. Inarritu	23	7	4.57
Total	2207	683	4.57

Genre and Country Insights

Run Time Category

Long

Medium Run Time

Short Run Time

Genre	Australia	Brazil	Canada	China	Denmark	France	Germany	
Action	\$538,300,000					\$331,860,000		
Adventure	\$239,600,000			\$150,100,000		\$19,400,000	\$272,44	
Animation	\$384,300,000							
Awful								
Biography								
Comedy	\$328,000,000			\$473,700,000		\$173,921,954		
Crime	\$171,600,000	\$30,600,000				\$266,500,000	\$56,300,00	
Disaster								
Documentary								
Drama							\$77,356,94	
Family								
Fantasy				\$553,800,000			\$100,000,00	
History								
Horror								
Martial Arts				\$651,884,113		\$50,900,000		
Musical								
Mystery								
Total	\$171,600,000	\$1,490,200,000	\$30,600,000	\$473,700,000	\$1,604,084,113	\$10,300,000	\$1,483,987,108	\$515,848,90

Total Box Office by Certificate

