



HR ANALYTICS DASHBOARD



36.92

Average of Age

80.00

Average of StandardHours

6.50K

Average of MonthlyIncome

2.69

Average of NumCompanies...

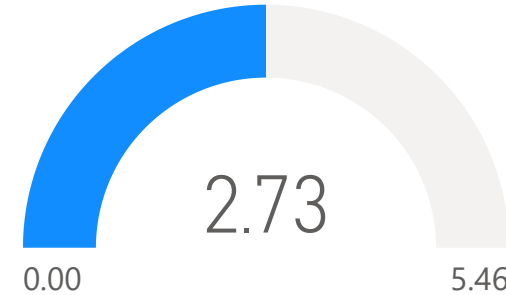


882

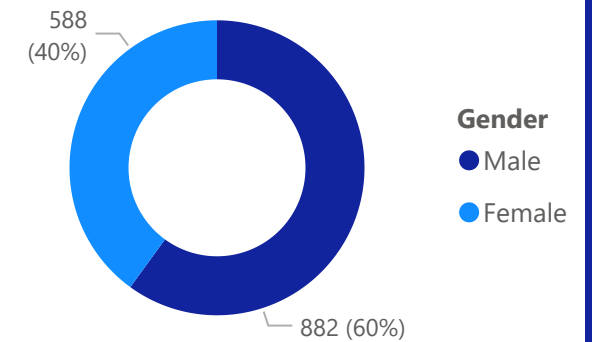


588

Average of JobSatisfaction

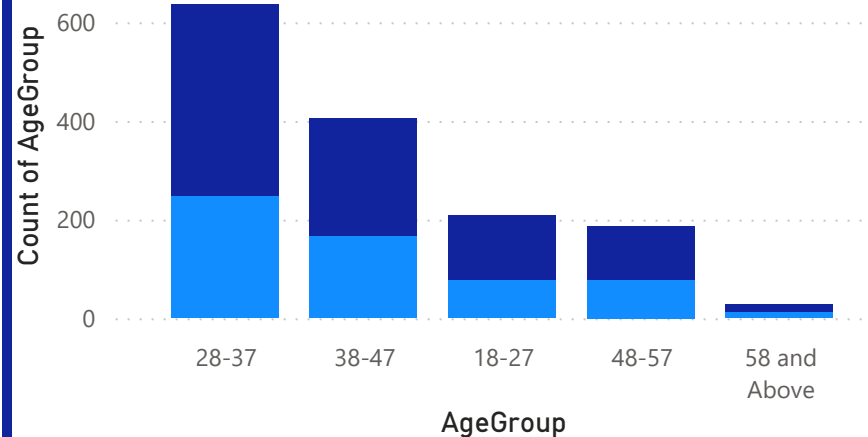


Count of Gender by Gender

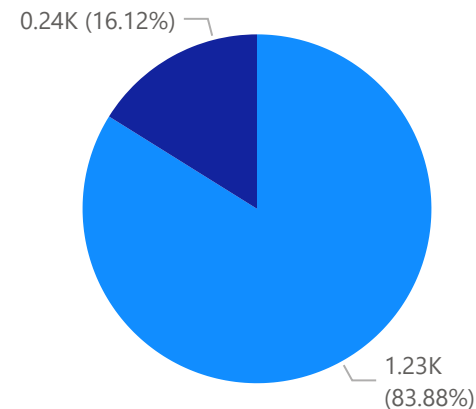


Count of AgeGroup by AgeGroup and Gender

Gender ● Female ● Male

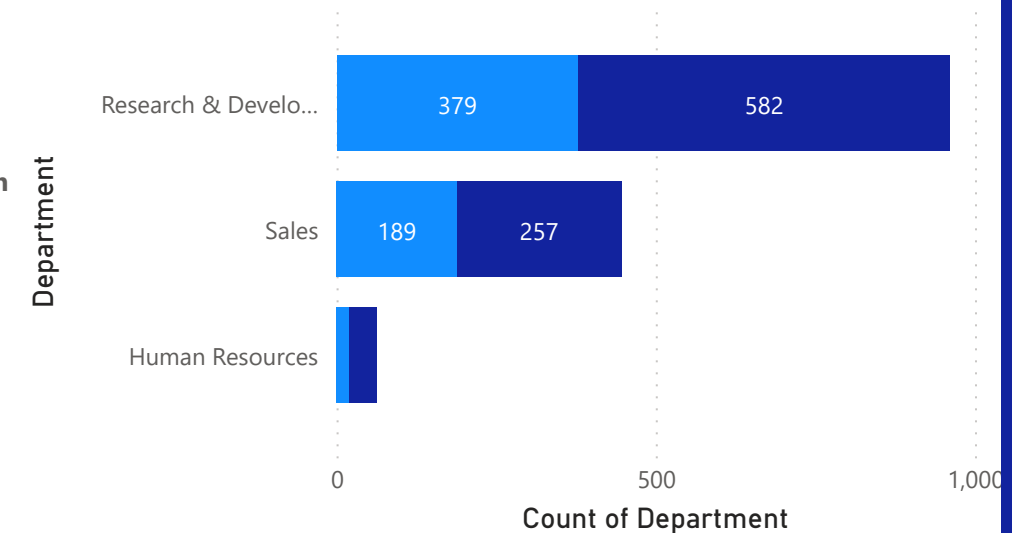


Count of Attrition by Attrition



Count of Department by Department and Gender

Gender ● Female ● Male



HR ANALYTICS DASHBOARD



65.89

Average of HourlyRate

1024.87

Average of EmployeeNu...

2.72

Average of Environment...

1.00

Average of EmployeeCo...

2.69

Average of NumCompan...

3.15

Average of PerformanceRat...

7.01

Average of YearsAtC...

4.23

Average of YearsInC...

2.19

Average of YearsSinc...

4.12

Average of YearsWit...

2.76

Average of WorkLife...

2.80

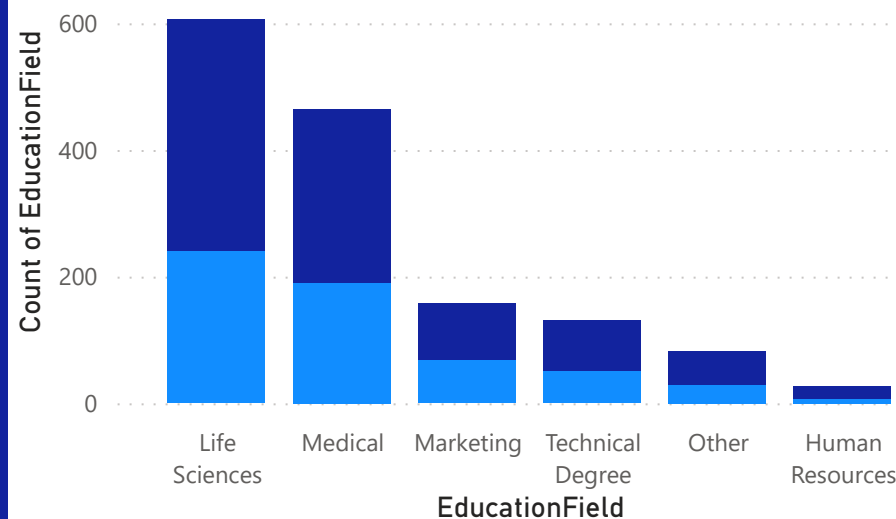
Average of TrainingT...

11.28

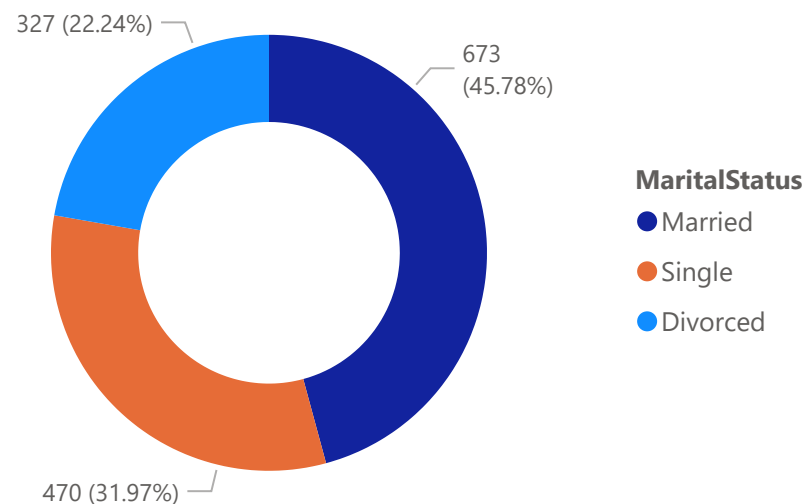
Average of TotalWorkin...

Count of EducationField by EducationField and Gender

Gender ● Female ● Male



Count of MaritalStatus by MaritalStatus



Count of OverTime by OverTime and Gender

