

CMS and HHS Hospital Analytics Report

Colin Daniel, Tina Huang, Shurui Jin

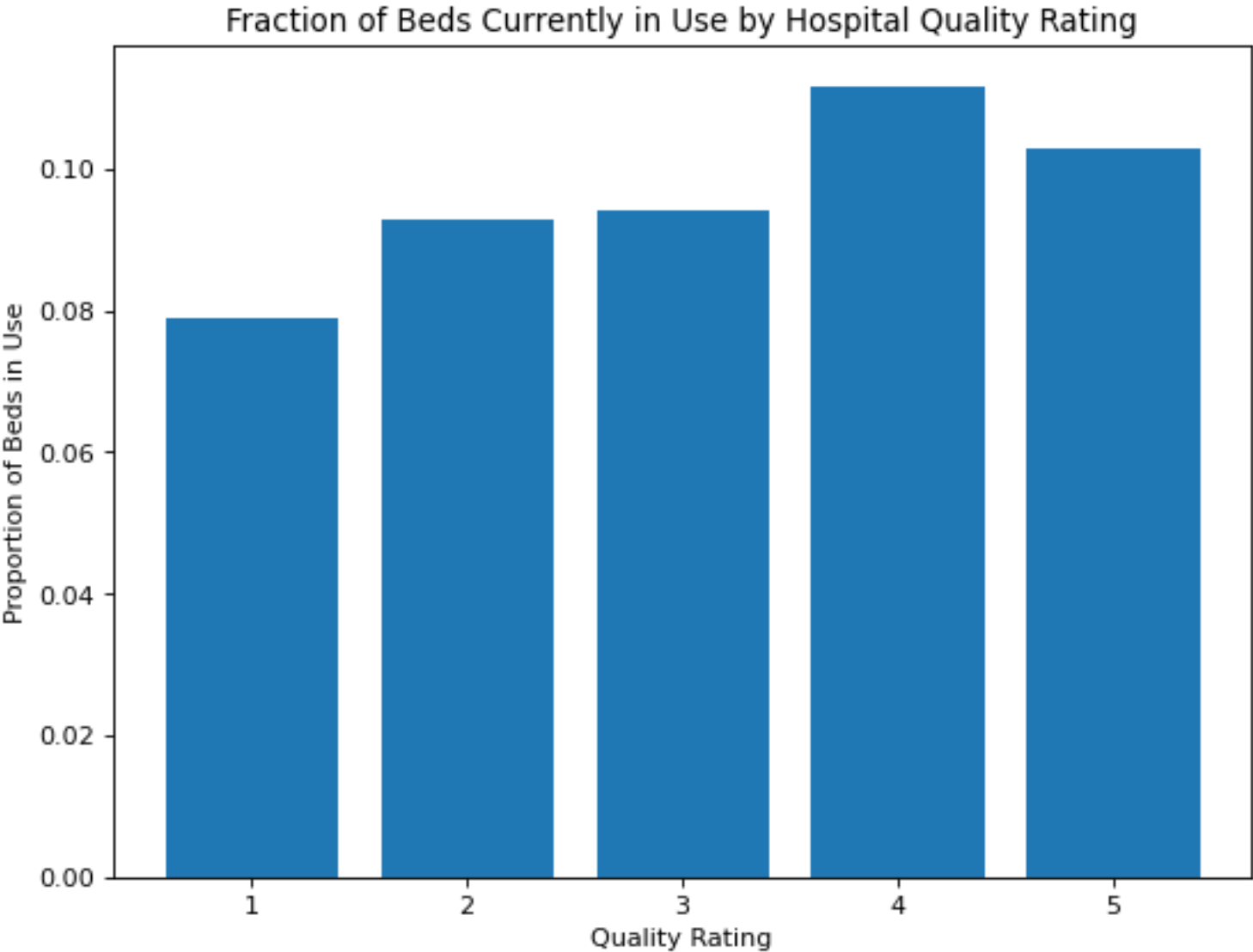
1. A summary of how many hospital records were loaded in the most recent week, and how that compares to previous weeks.

Date	Number of Records
2022-10-21	4985
2022-10-14	4995
2022-10-07	4996
2022-09-30	4997
2022-09-23	4996

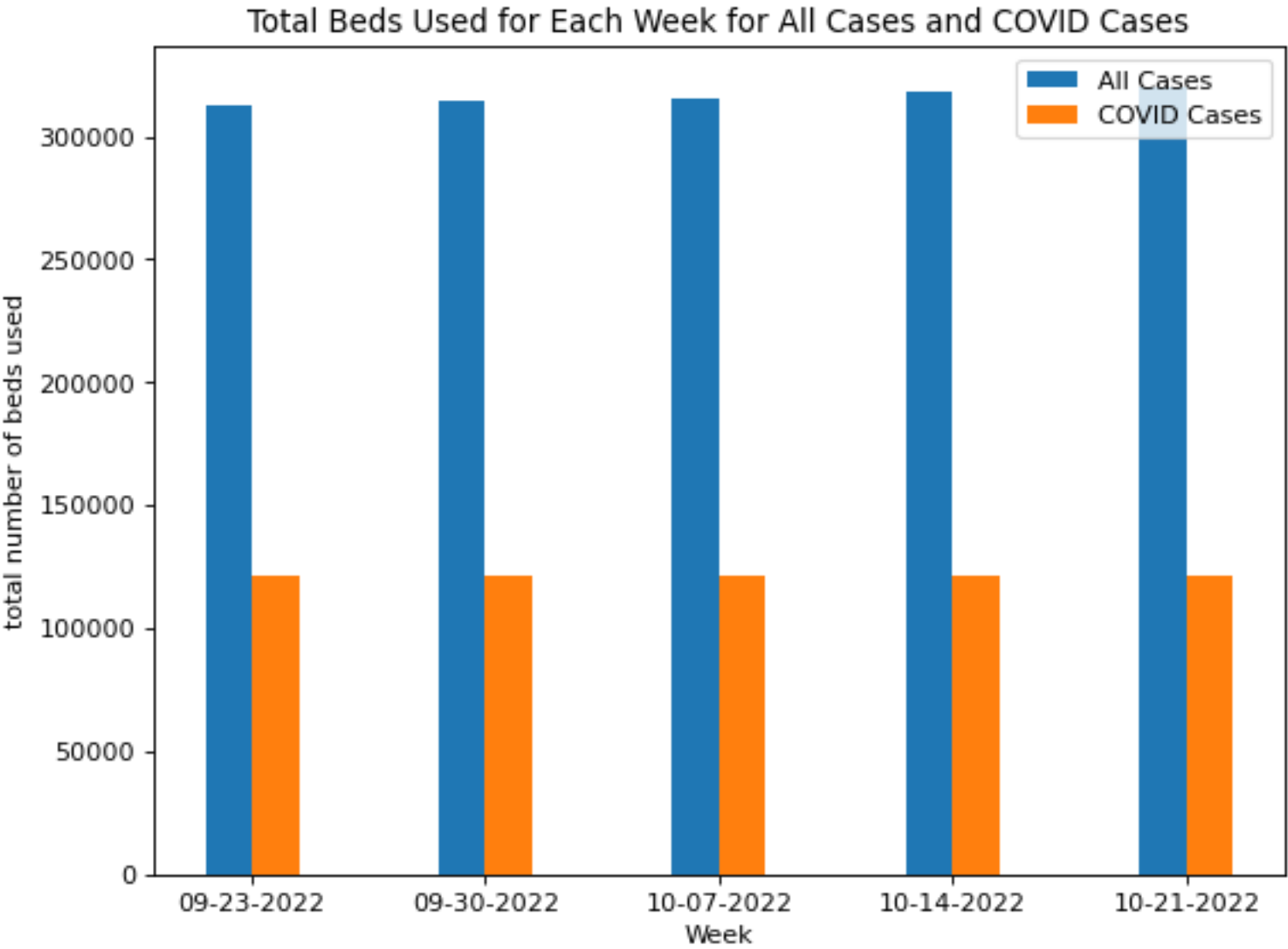
2. Summary table of the amount of total beds in use and avaiable for Adults and Children as well as total Hospitalized Covid Cases for each Week.

Date	Adult Beds Free	Child Beds Free	Adult Beds in Use	Child Beds in Use	Covid Cases
2022-10-21	414880.3	39882.2	34376	29706.5	24116.8
2022-10-14	412939	39711.6	34841	28799	23695.5
2022-10-07	415465.4	39796.8	34886	28285.8	23689.3
2022-09-30	416279.4	39804.7	34852	28042.8	24142.5
2022-09-23	413589.5	39604.5	34832	27778.1	25600.6

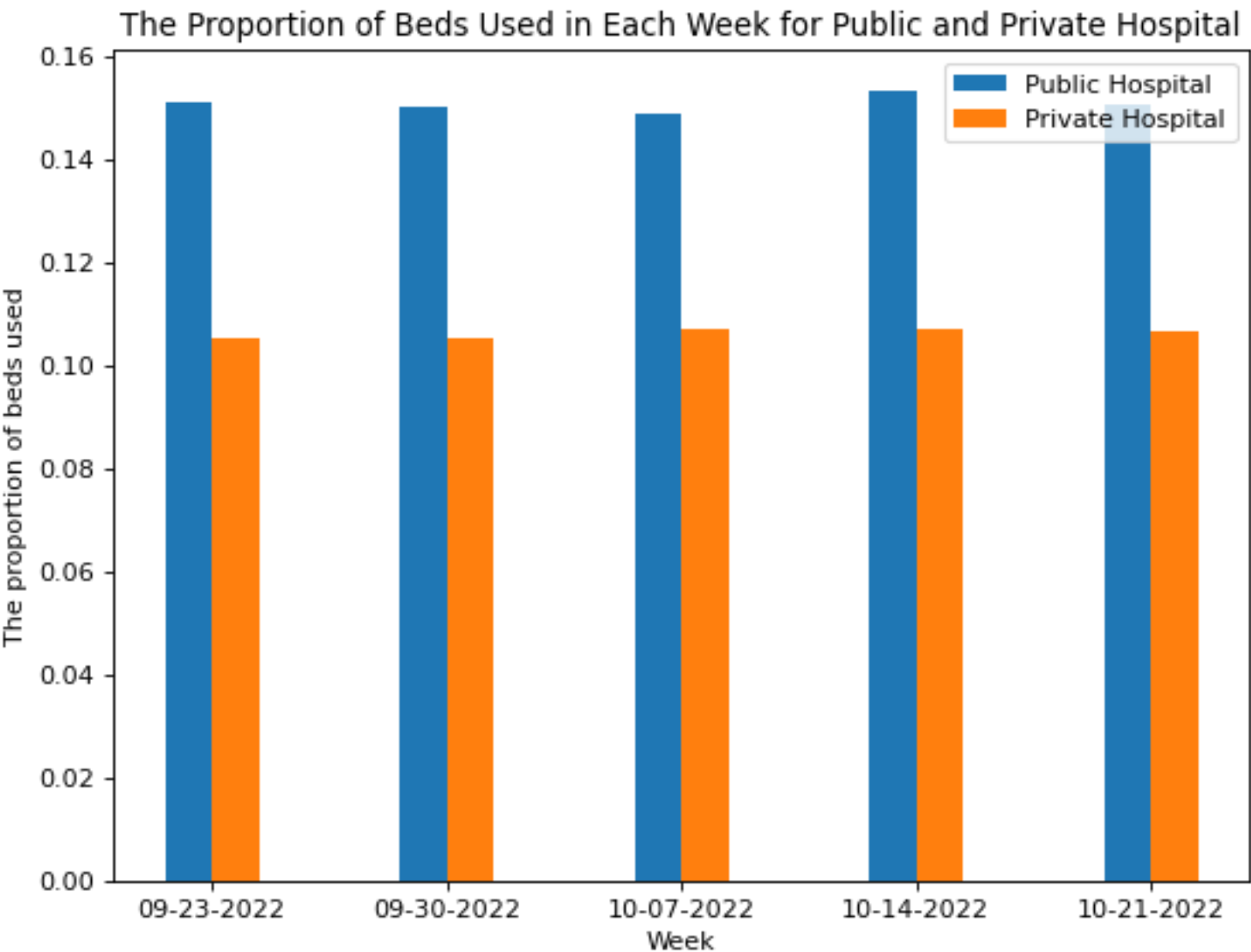
3. The fraction of beds currently in use by hospital quality rating



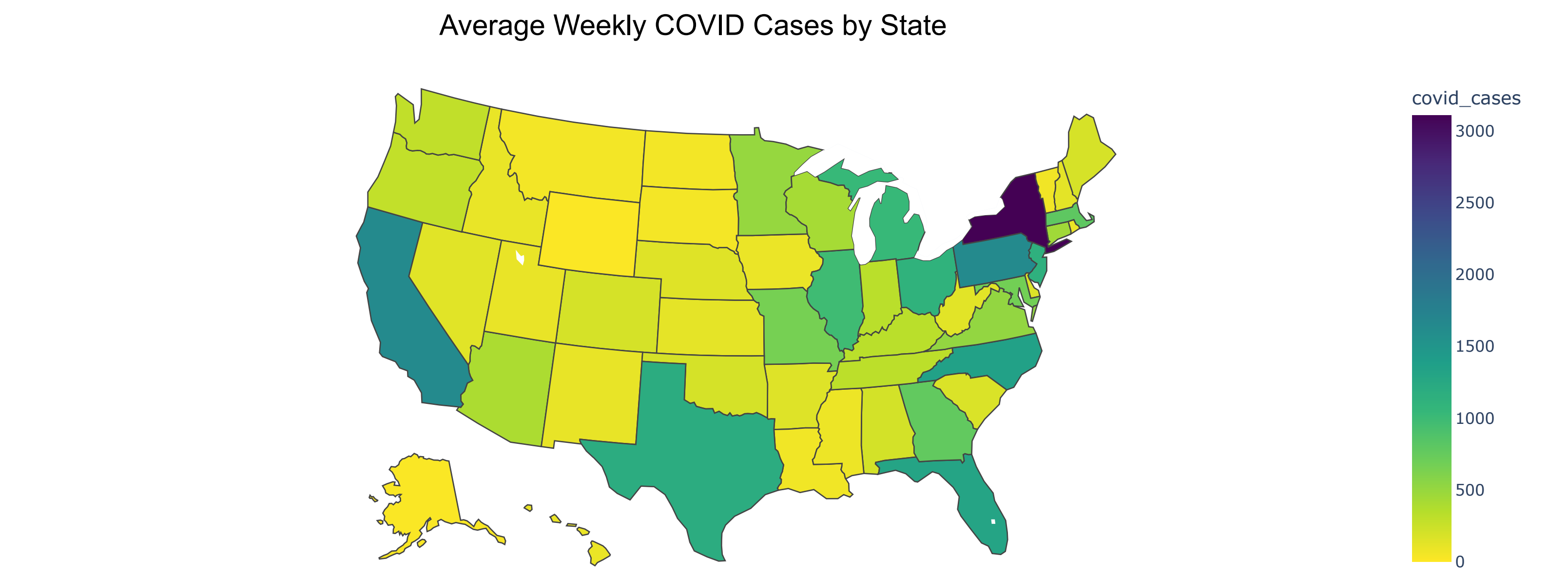
4. The total number of hospital beds used per week, over all time, split into all cases and COVID cases



5. The percent of available beds being used by type of hospital (private or public), over time



6. A map showing the number of COVID cases by state.



7. Hospitals with Covid Increases in the Last Week

Hospital Name	City	Coordinates	New Cases
BAYLOR SCOTT & WHITE MEDICAL CENTER - TEMPLE	TEMPLE	(-97.365957,31.078646)	263.2
MEMORIAL HERMANN TEXAS MEDICAL CENTER	HOUSTON	(-95.39687,29.71471)	205.1
READING HOSPITAL	WEST READING	(-75.94823,40.33006)	153.3
BEAUMONT HOSPITAL, TROY	TROY	(-83.09254,42.61794)	146.3
BEEBE MEDICAL CENTER	LEWES	(-75.142506,38.771169)	128.1
JACKSON MEMORIAL HOSPITAL	MIAMI	(-80.214946,25.790644)	114.1
ST PETER'S HOSPITAL	ALBANY	(-73.80381,42.65779)	93.1