

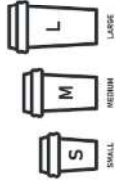
Data Scientists Salaries

Salaries of Different Data Science Fields in the Data Science Domain, 2023

- . Salary per Job Title
- . Salary per DS jobs per year



- . Salary per Remote Ratio
- . Salary per Employee Residency



- . Salary per Company Size and Location
- . Salary per Employee's Experience Level

Avg Salary

\$138K

Median Salary

\$135K

Max Salary

\$450K

Min Salary

\$5K

AVG Salaries per YEAR_2020

\$92K

AVG Salaries per YEAR_2021

\$94K


AVG Salaries per YEAR_2022

\$133K

AVG Salaries per YEAR_2023

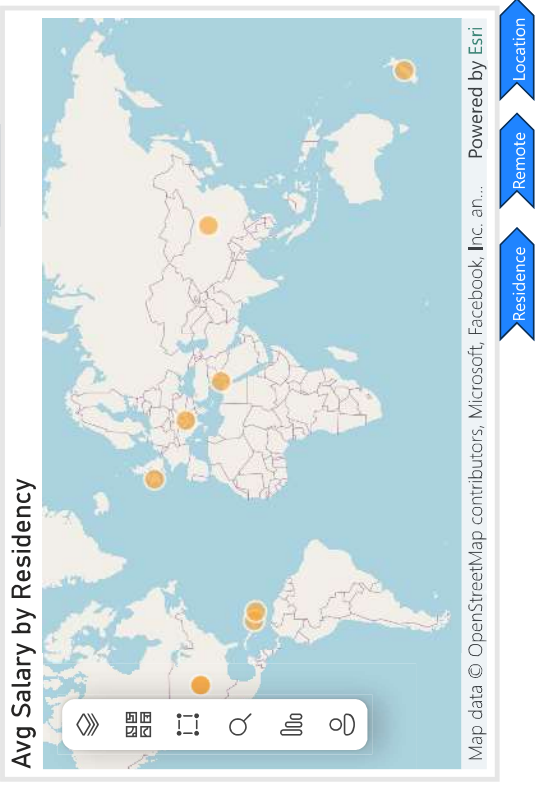
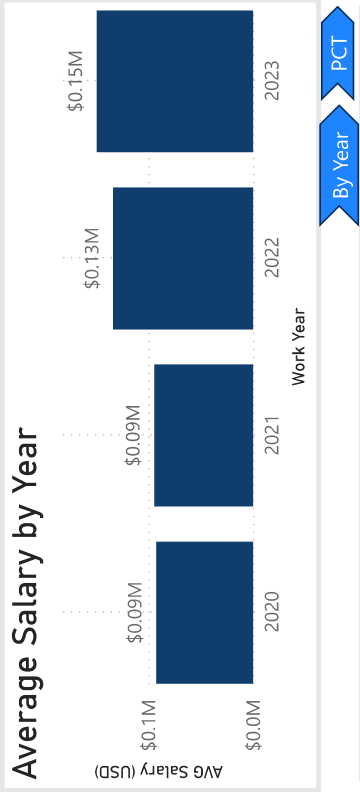
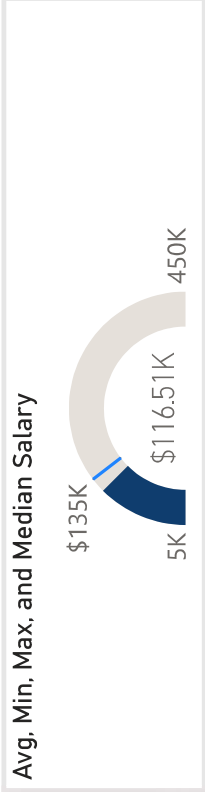
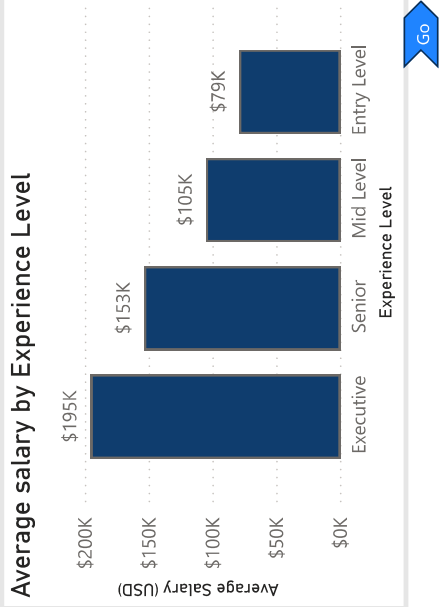
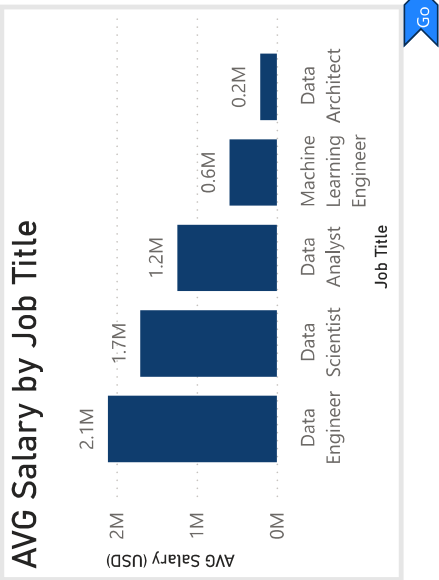
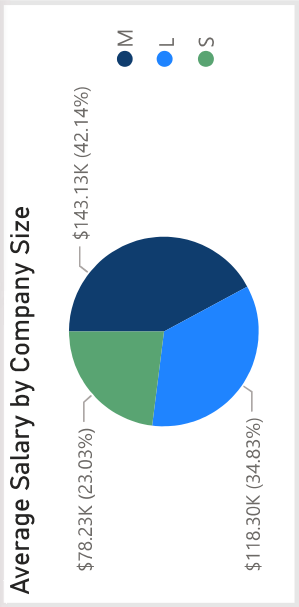
\$149K

Top 5 - Highest salary Job Titles



Find out... enlighten designs

Go



Choose Year to show

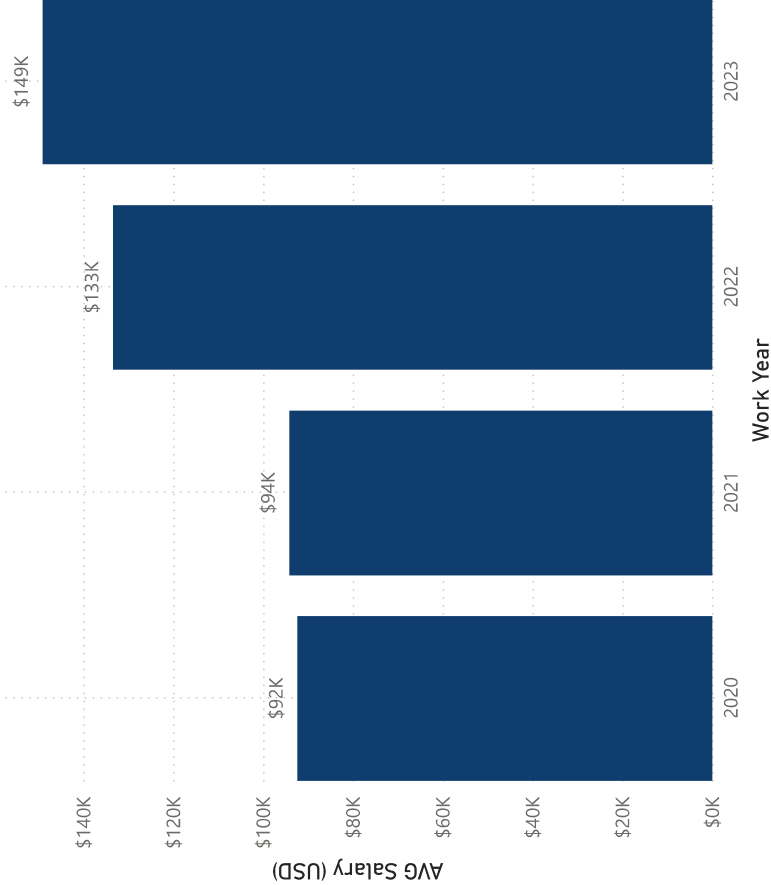
2020

2021

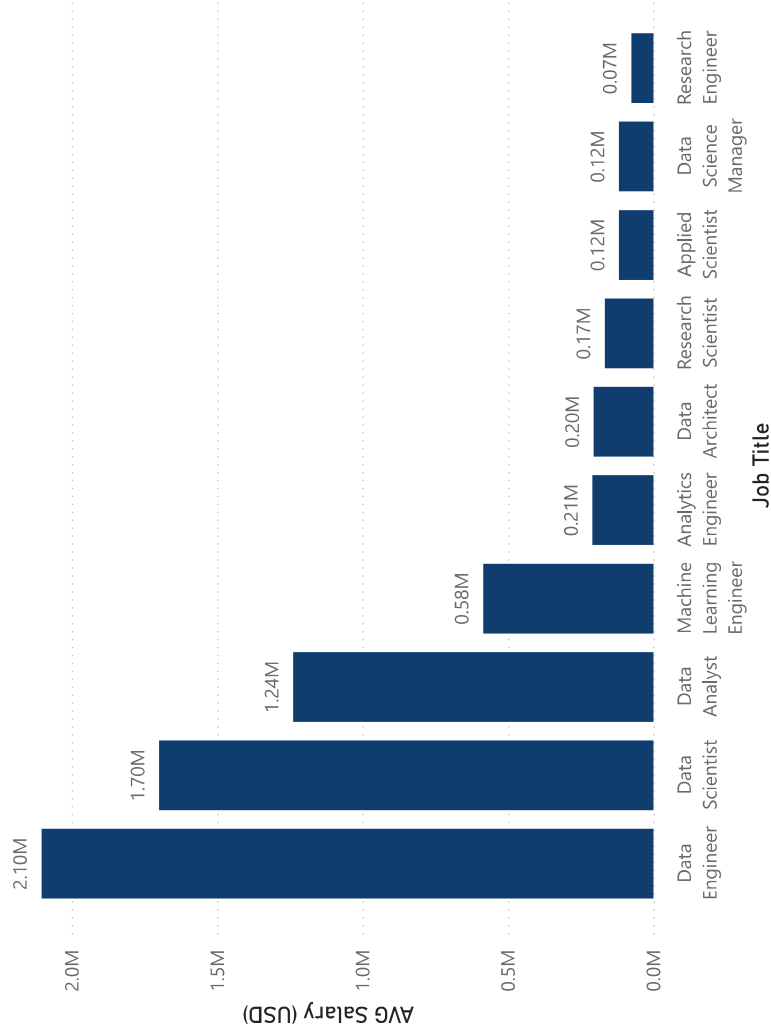
2022

2023

Average Salary by Year



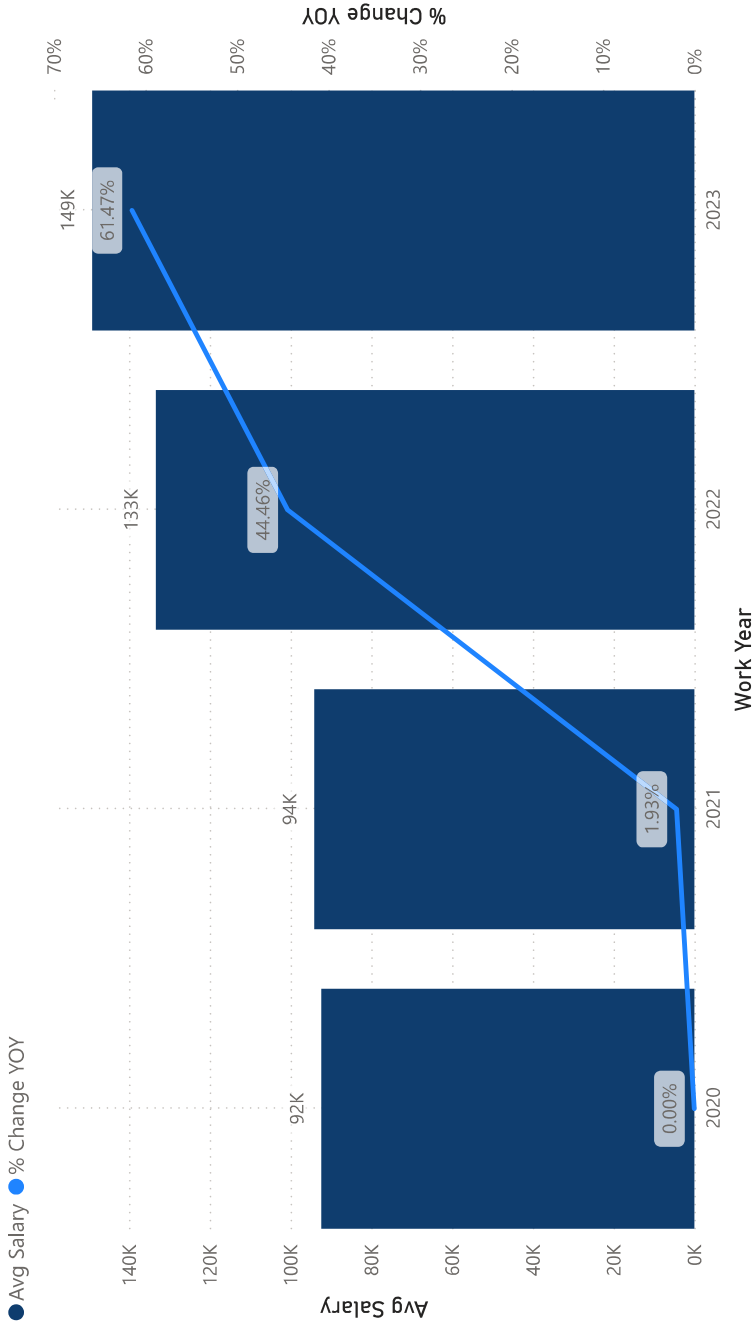
AVG Salary by Job Title (Top 10)



work_year	Avg Salary	% Change YOY2
2020	92,302.63	
2021	94,087.21	1.93%
2022	133,338.62	41.72%
2023	149,045.54	11.78%
Total	137,570.39	

Salary Change Over the Years

Average Salary by Work Year

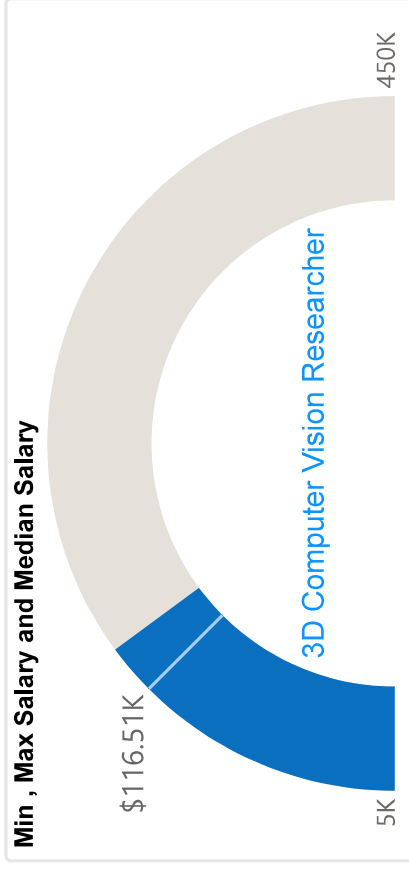


Salary per Job Title

Choose a Job Title

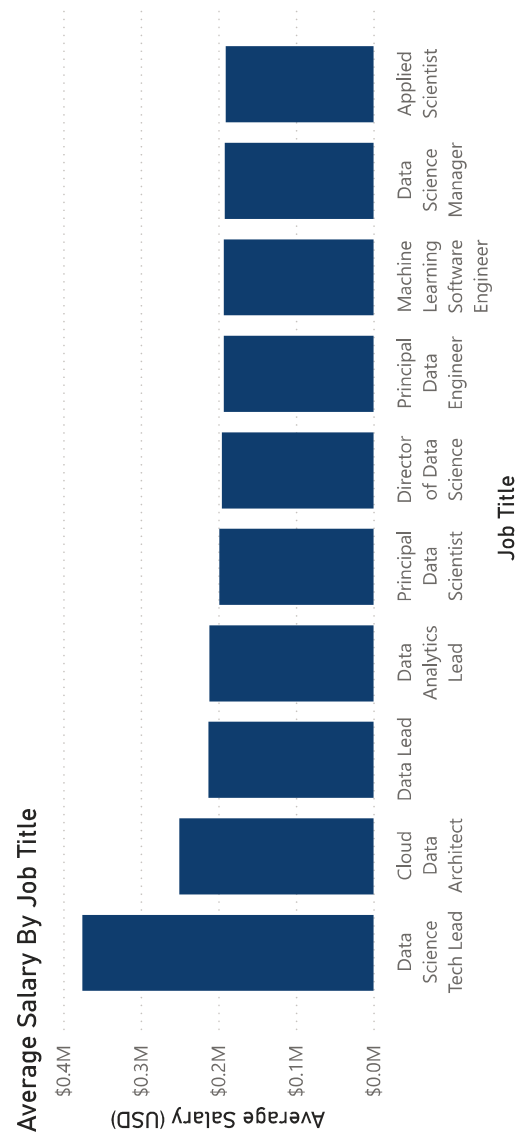
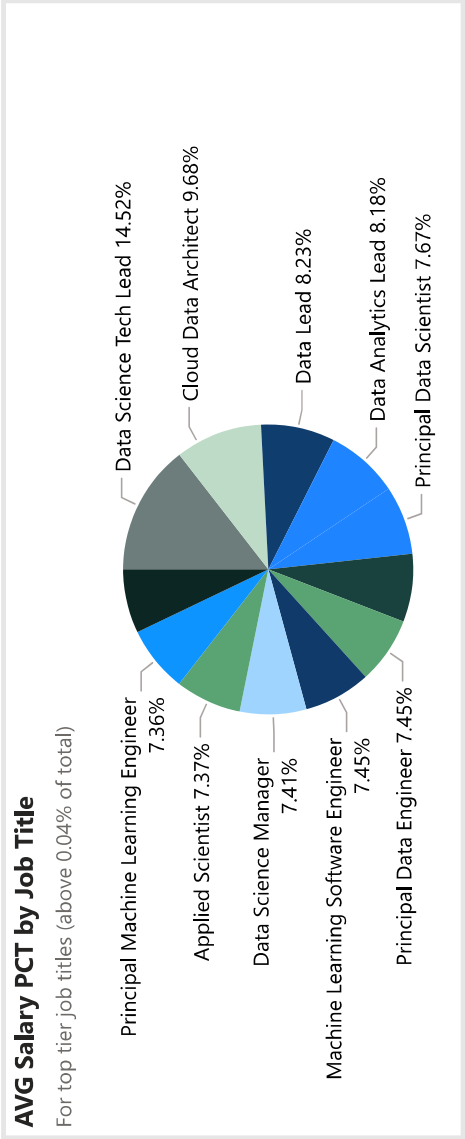
Select the job titles you are interesting to view

Deselect all	3D Computer Vision Researcher	AI Developer
AI Programmer	AI Scientist	Analytics Engineer
Applied Data Scientist	Applied Machine Learning Engineer	Applied Machine Learning Scientist



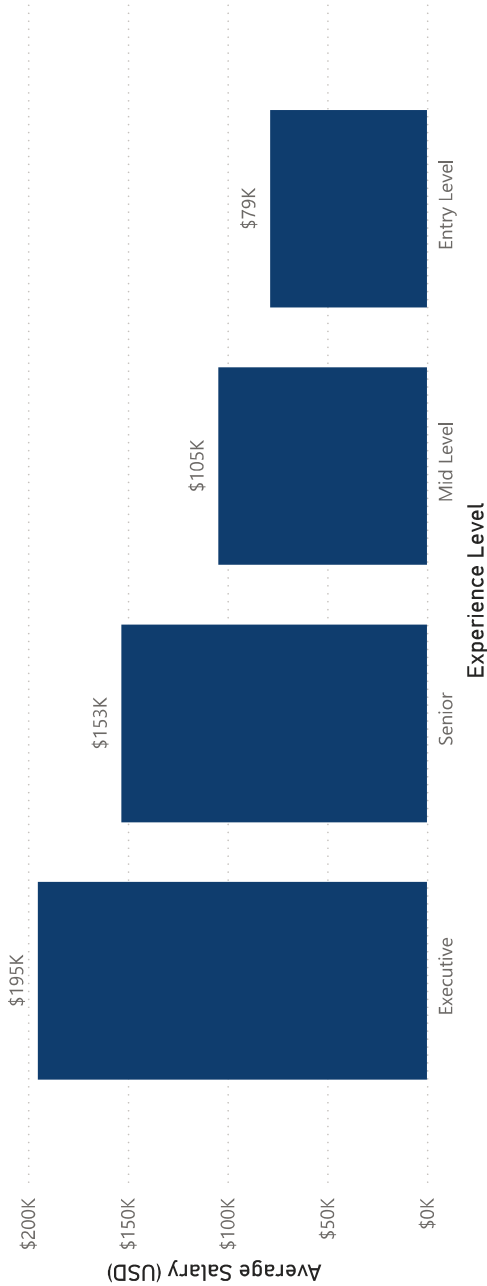
Salary per Job Title

job_title	AVG Salary By Title	PCT of Total Salaries
Power BI Developer	\$5,409	0.00%
Product Data Scientist	\$8,000	0.00%
Staff Data Analyst	\$15,000	0.00%
3D Computer Vision Researcher	\$21,352.25	0.00%
Autonomous Vehicle Technician	\$26,277.5	0.01%
Compliance Data Analyst	\$30,000	0.01%
Principal Data Architect	\$38,154	0.01%
Machine Learning Research Engineer	\$42,819.25	0.01%
Insight Analyst	\$46,786	0.01%
Data DevOps Engineer	\$53,654	0.01%
AI Programmer	\$55,000	0.01%
Product Data Analyst	\$56,497.2	0.01%
BI Data Engineer	\$60,000	0.01%
BI Data Analyst	\$60,440.1333	0.01%
Finance Data Analyst	\$61,896	0.01%
Software Data Engineer	\$62,510	0.01%
Business Data Analyst	\$66,065.4	0.01%
Marketing Data Engineer	\$66,970	0.01%



experience_level	Avg salary by Experience Level
Entry Level	\$78,546.28
Executive	\$194,930.93
Mid Level	\$104,525.94
Senior	\$153,051.07

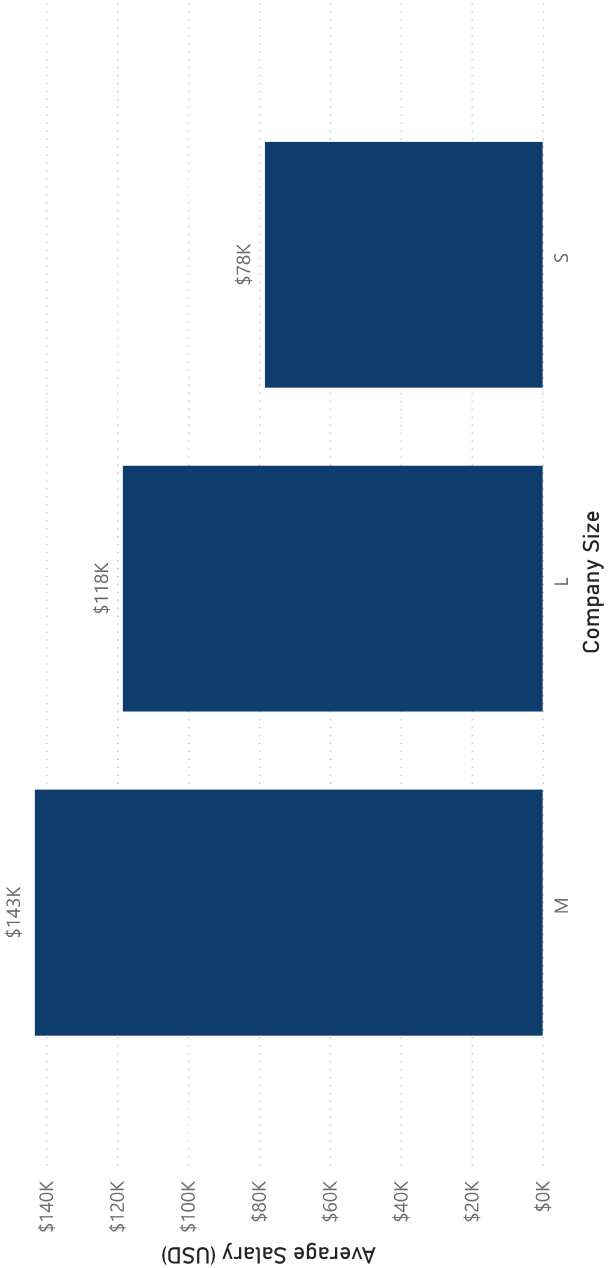
Average salary by Experience Level



- #EN (Entry-Level/Junior) has the lowest average salary (~\$79,000).
- #MI (Mid-Level/Intermediate) earns more than Entry-Level, around \$100,000.
- #SE (Senior-Level) earns significantly higher (~\$150,000).
- #EX (Executive/Director Level) earns the most (~\$190,000-200,000).
- #Salary Growth is Not Linear
- #The jump from Mid-Level (MI) '→' Senior (SE) is large.
- #The biggest salary increase happens at the Executive (EX) level.
- #Entry-Level Workers Earn Significantly Less
- #The gap between EN (Entry) and EX (Executive) is massive (~2.5x increase).
- #Entry-level workers earn ~40% of what Senior employees make.

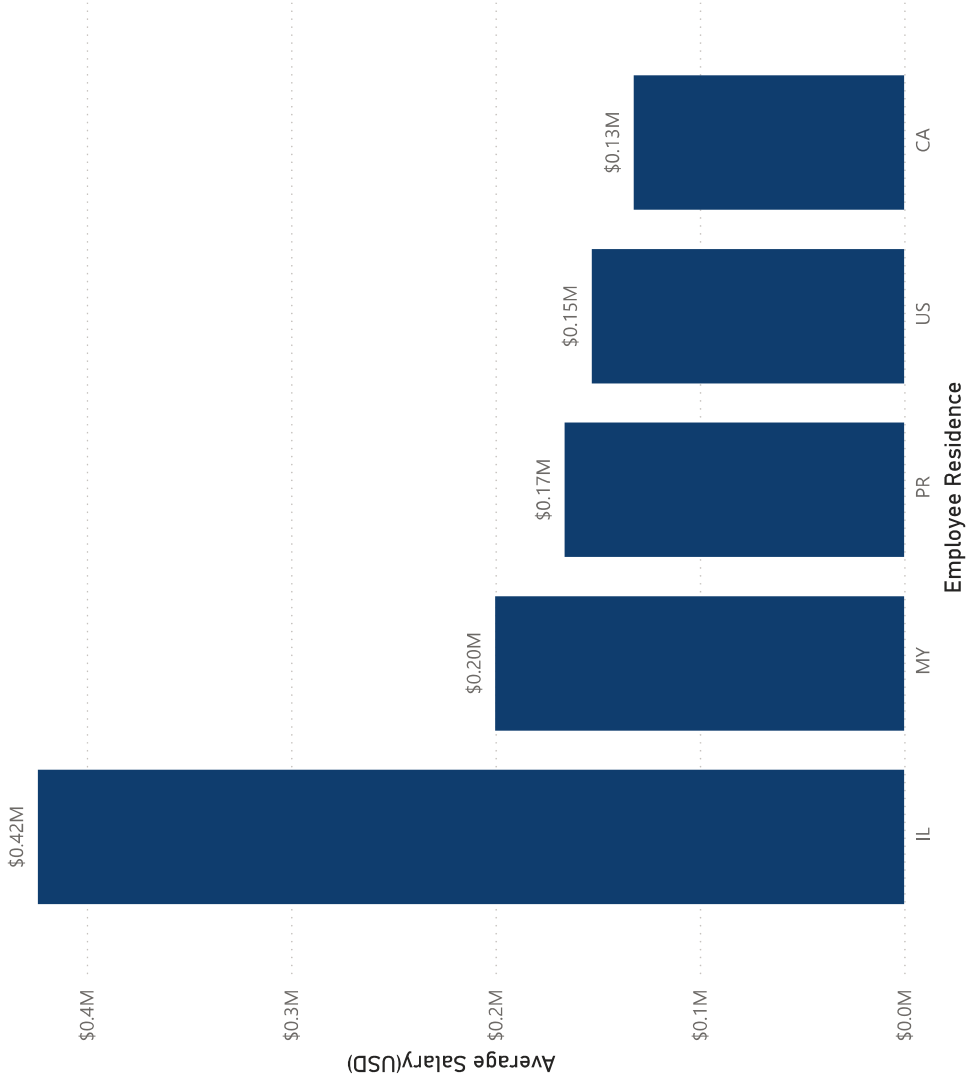
Avg Company Size by Salary			company_size
\$78,226.68			S
\$118,300.98			L
\$143,130.55			M

Average Salary by Company Size



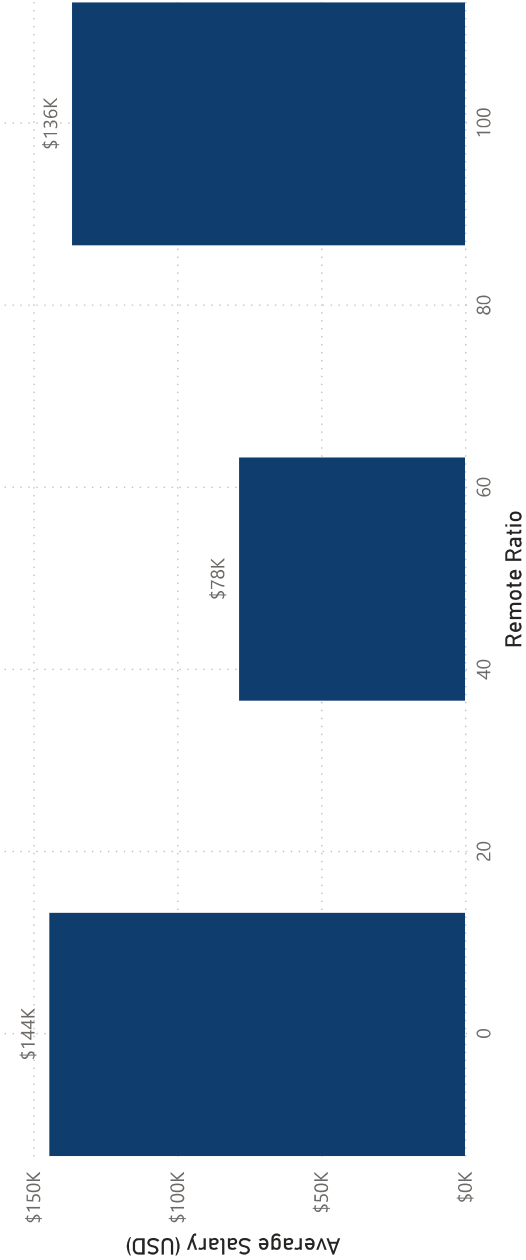
employee_residence	Avg Salary by Residency
AE	\$100,000.00
AM	\$50,000.00
AR	\$35,500.00
AS	\$32,777.50
AT	\$71,125.83
AU	\$77,980.55
BA	\$120,000.00
BE	\$71,491.80
BG	\$80,000.00
BO	\$52,500.00
BR	\$48,927.11
CA	\$132,222.91
CF	\$48,609.00
CH	\$100,682.00
CL	\$72,519.00
CN	\$125,404.00
CO	\$64,961.00
CR	\$20,000.00
CY	\$63,312.00
CZ	\$37,565.50
DE	\$94,772.25
DK	\$31,192.67
DO	\$110,000.00
DZ	\$100,000.00
EE	\$31,520.00
EG	\$22,800.00
ES	\$60,463.35
FI	\$69,030.00
FR	\$61,492.50

Average Salary by Employee Residency



remote_ratio	Avg Salary by Remote Ratio
0	\$144,316.20
50	\$78,400.69
100	\$136,481.45

Average of Avg Salary by Remote Ratio by remote_ratio



company_location	Avg Salary by Company Location
AE	\$100,000.00
AL	\$10,000.00
AM	\$50,000.00
AR	\$25,000.00
AS	\$29,351.00
AT	\$71,354.83
AU	\$80,033.43
BA	\$120,000.00
BE	\$76,864.75
BO	\$7,500.00
BR	\$40,579.20
BS	\$45,555.00
CA	\$131,917.69
CF	\$48,609.00
CH	\$81,722.00
CL	\$40,038.00
CN	\$100,000.00
CO	\$64,961.00
CR	\$50,000.00
CZ	\$35,200.00
DE	\$88,288.80
DK	\$45,558.00
DZ	\$100,000.00
EE	\$47,416.00
EG	\$22,800.00
ES	\$57,676.06
FI	\$68,792.67
FR	\$66,138.74
GB	\$86,890.05
GH	\$18,500.00
GR	\$51,792.50
HK	\$65,062.00

Average of Avg Salary by Company Location by company_location

