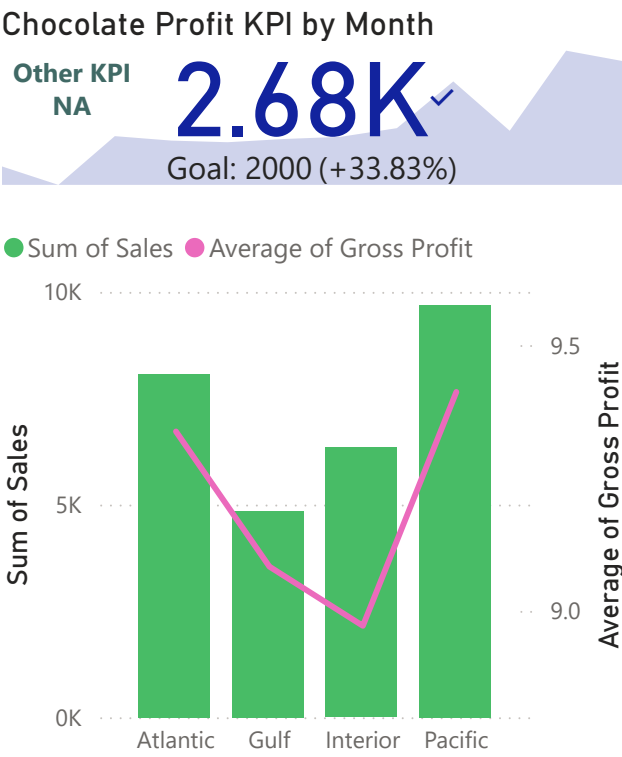
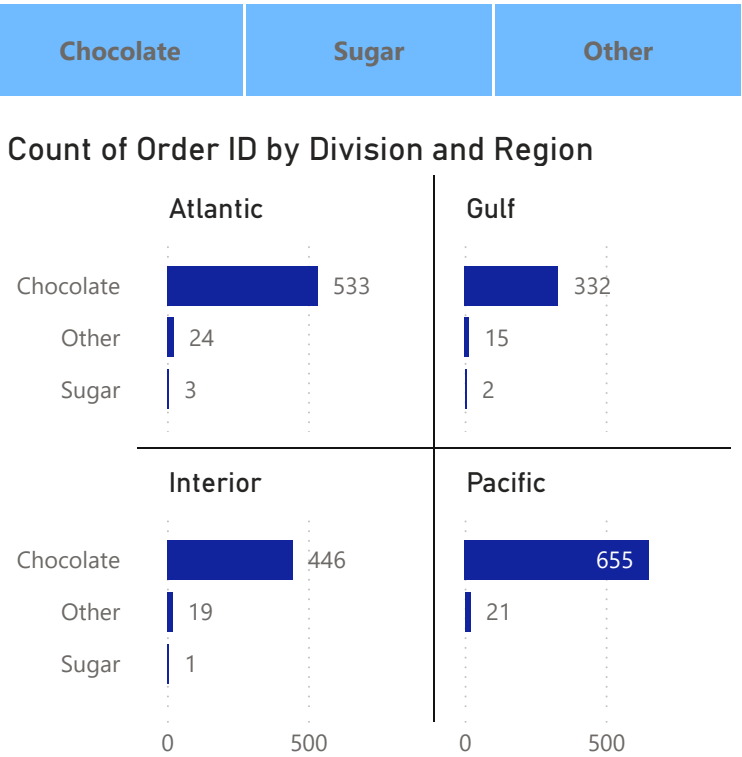
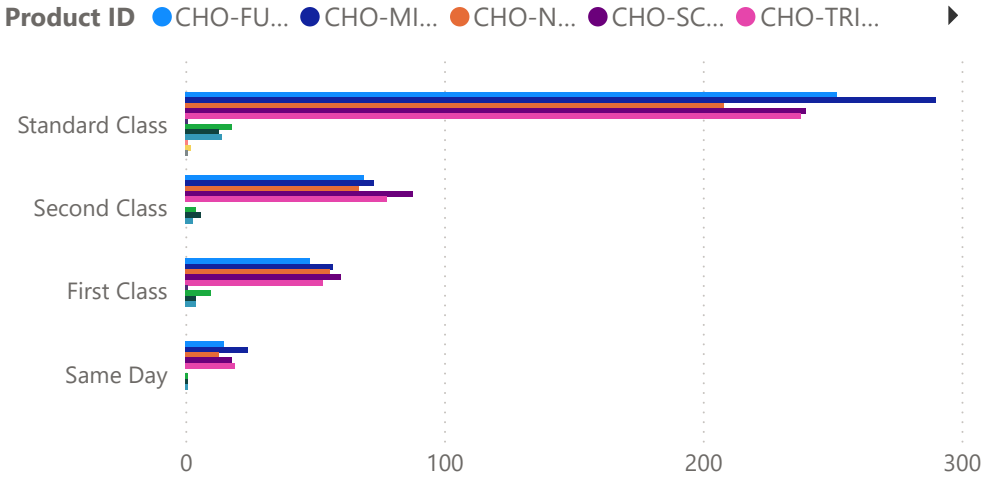
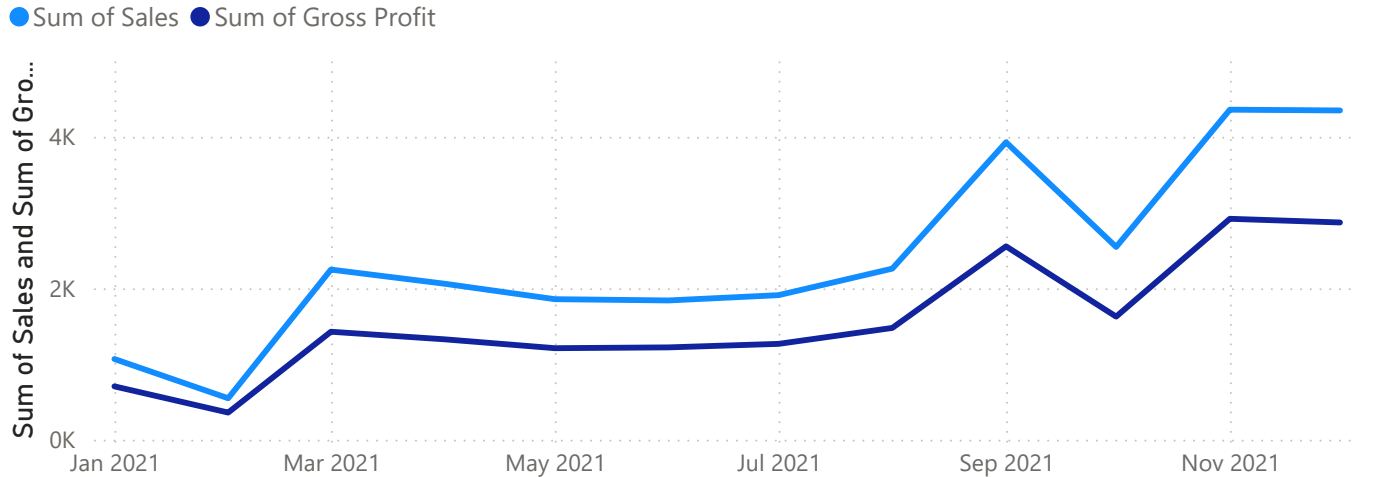


Count of Order ID by Ship Mode and Product ID



Sum of Sales and Sum of Gross Profit by Year and Month





State/Province	First Class	Same Day	Second Class	Standard Class	Total
+ Wyoming				1	1
+ Wisconsin	12	7	15	76	110
+ West Virginia		1		3	4
+ Washington	68	39	105	294	506
+ Virginia	50	5	43	126	224
+ Vermont			1	10	11
+ Utah	4	2	19	28	53
+ Texas	144	48	191	602	985
+ Tennessee	22	2	25	134	183
+ South Dakota	2		1	9	12
+ South Carolina	3	5	18	16	42
+ Saskatchewan				2	2
+ Rhode Island	18		21	17	56
+ Quebec	2	4	4	40	50
+ Prince Edward Island				10	10
+ Pennsylvania	109	16	91	371	587
+ Oregon	24		17	83	124
+ Ontario	4		12	42	58
+ Oklahoma	5	7	7	47	66
+ Ohio	93	52	94	230	469
+ Nova Scotia			2	4	6
+ North Dakota			5	2	7
+ North Carolina	38	14	42	155	249
+ Newfoundland and Labrador				6	6
+ New York	179	62	209	678	1128
+ New Mexico	1	1	9	26	37
+ New Jersey	14	1	24	91	130
+ New Hampshire	2		11	14	27
+ New Brunswick				8	8
+ Nevada	5	1	12	21	39
+ Nebraska	7	3	6	22	38
+ Montana	1	1		13	15
+ Missouri	8	2	28	28	66
+ Mississippi	3	4	7	39	53
+ Minnesota	10	4	13	62	89
Total	1548	547	1979	6120	10194