

Filter Panel

Outlet Location Type ▼

All ▼

Outlet Size ▼

All ▼

Item Type ▼

All ▼

\$1.20M

Total Sales



3.9

Avg Rating



\$140.99

Average Sales



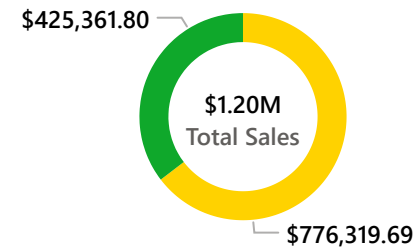
8523

No of Items

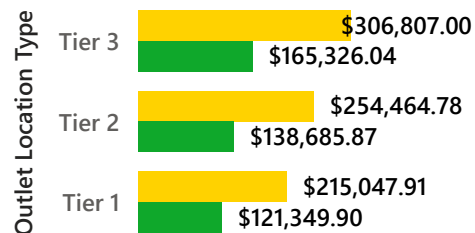


Fat Content

Low Fat Regular



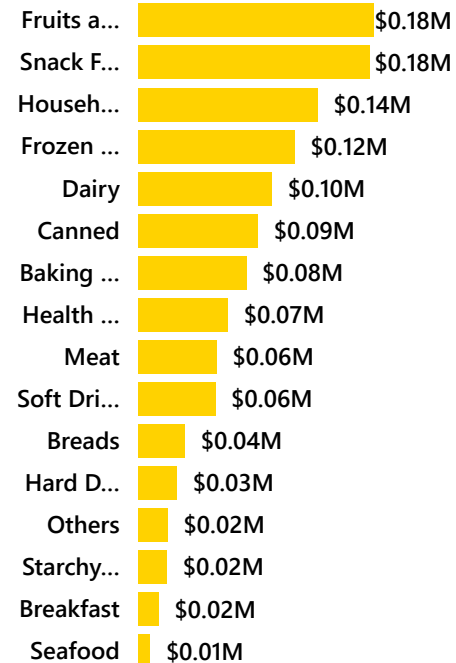
Low Fat Regular



\$0.0M \$0.2M \$0.4M

Total Sales

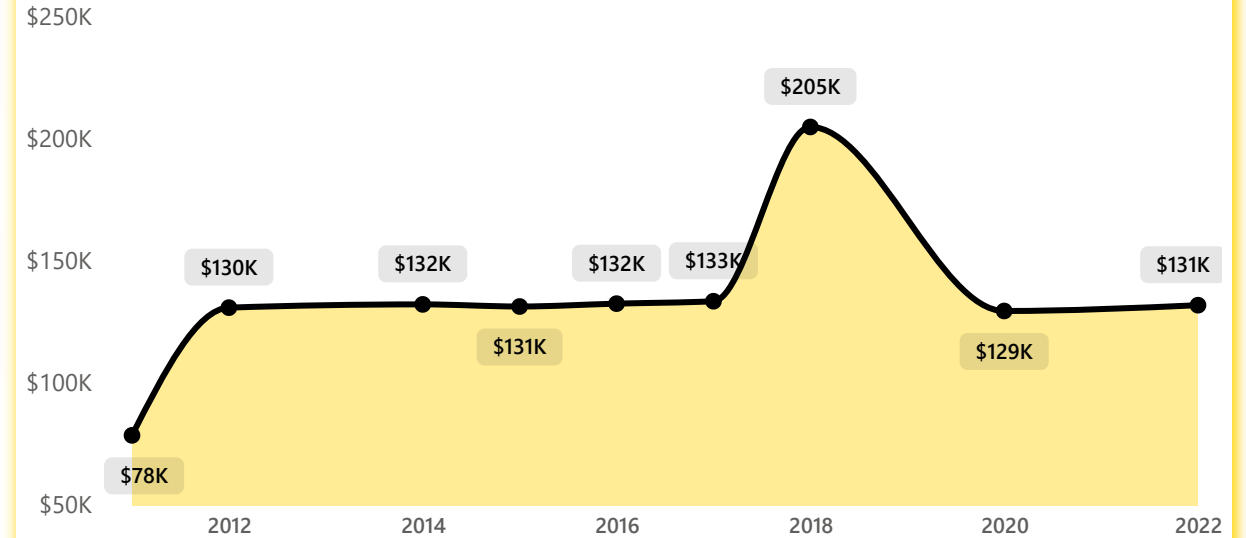
Total Sales by Item Type



\$0.0M \$0.1M \$0.2M

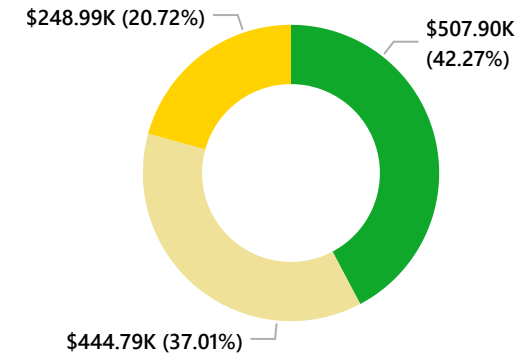
Total Sales

Total Sales by Outlet Establishment Year

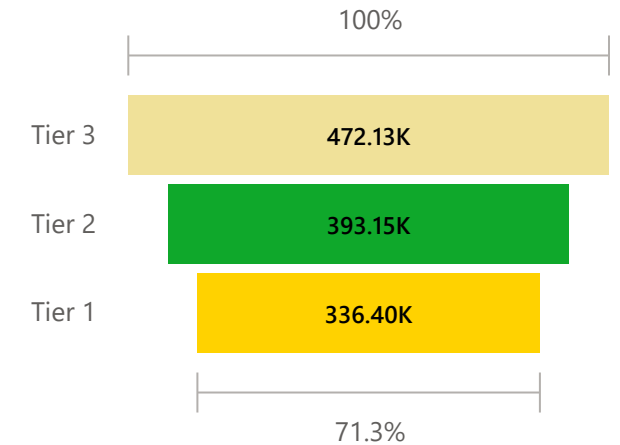


Total Sales by Outlet Size

Medium Small High



Sum of Sales by Outlet Location Type



Outlet Type	Total Sales	No of Items	Avg Rating	Average Sales	Sum of Item Visibility
Grocery Store	\$151.94K	1083	3.93	140.29	114
Supermarket Type1	\$787.55K	5577	3.92	141.21	339
Supermarket Type2	\$131.48K	928	3.93	141.68	57
Supermarket Type3	\$130.71K	935	3.91	139.80	55