

Credit Card Transaction Report

Revenue

55M

Total Interest

8M

Amount

45M

Count

656K

Card_Category	Sum of Revenue	Sum of Total_Trans_Amt	Sum of Interest_Earned
---------------	----------------	------------------------	------------------------

Blue	46139398	36957875	6495888
------	----------	----------	---------

Silver	5586332	4586746	812081
--------	---------	---------	--------

Gold	2454072	2024078	373784
------	---------	---------	--------

Platinum	1135608	953314	161629
----------	---------	--------	--------

Total	55315410	44522013	7843382
--------------	-----------------	-----------------	----------------

₹ 4

₹ 3

₹ 2

₹ 1

Week Start Date

All

F

M

Med

Low

High

Silver

Blue

Gold

Platinum

Revenue by Use Chip

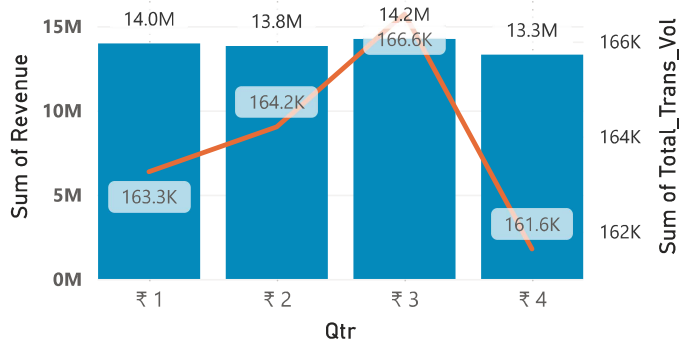
Swipe 35M

Chip 17M

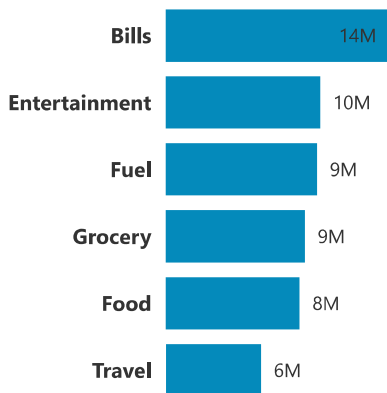
Online 3M

QTR Revenue and total trans count

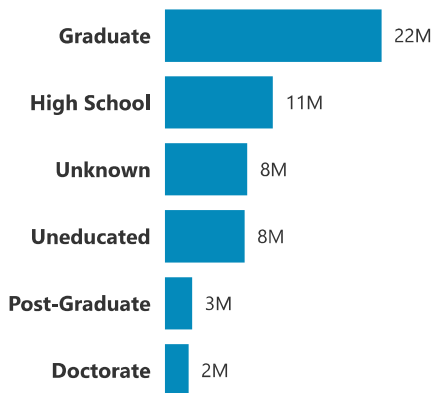
Sum of Revenue Sum of Total_Trans_Vol



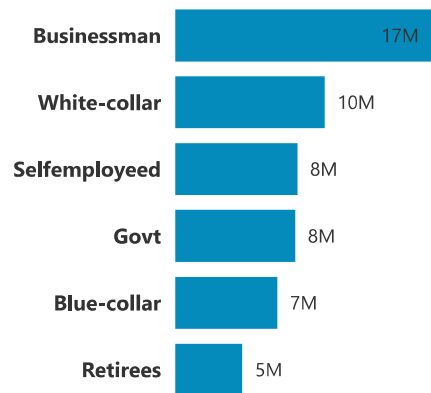
Revenue by Expenditure type



Revenue by Education Level



Revenue by Customer Job



Revenue by Card Category

