













Test Case

142918:Restoring password with valid e-mail

Show / Hide direct link 

Test Status: Ready to check

Edit Delete New sibling

Version 1				
Summary				
Restoring password with valid e-mail				
Preconditions				
User is registered on website, Authorization form page is opened.				
#	Step actions	Expected Results		
1	Click "Forget password" button.	Message "For restoring account please type e-mail of Yours account. Click "Continue" button to receive new password on the e-mail" is displayed.		
2	Insert valid e-mail, click "Continue" button.	In "e-mail" field is displayed inserted data, and at the next row is displayed a message "A new password was send to Your e-mail".		
3	Check valid e-mail inbox.	A mail from website with a new password is displayed in inbox.		
4	Open a mail with new password.	New password for website is displayed in the mail.		
5	Open authorization form. Insert "e-mail" field with valid e-mail, and "password" field use new password.	Inserted data is displayed in "e-mail" field. Inserted data in "password" field is displayed as black dots.		
6	Click "Login" button	"My account" page is displayed		

Create step