

Cucumber Report

16-Dec-2024, 7:09:12 pm

Start : Dec 16, 7:05:40.482 pm

End : Dec 16, 7:09:11.243 pm

Duration : 3 m 30.761 s

Features

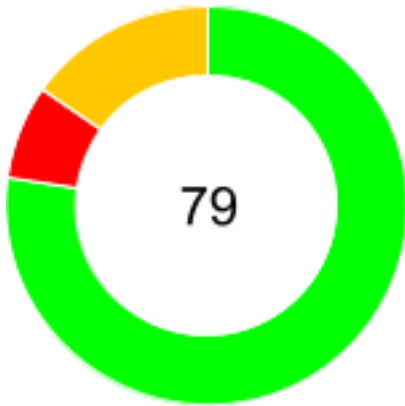
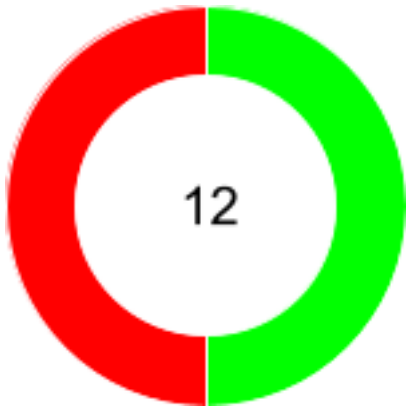
Scenarios

Steps

PASSED - 0
FAILED - 3
SKIPPED - 0

PASSED - 6
FAILED - 6
SKIPPED - 0

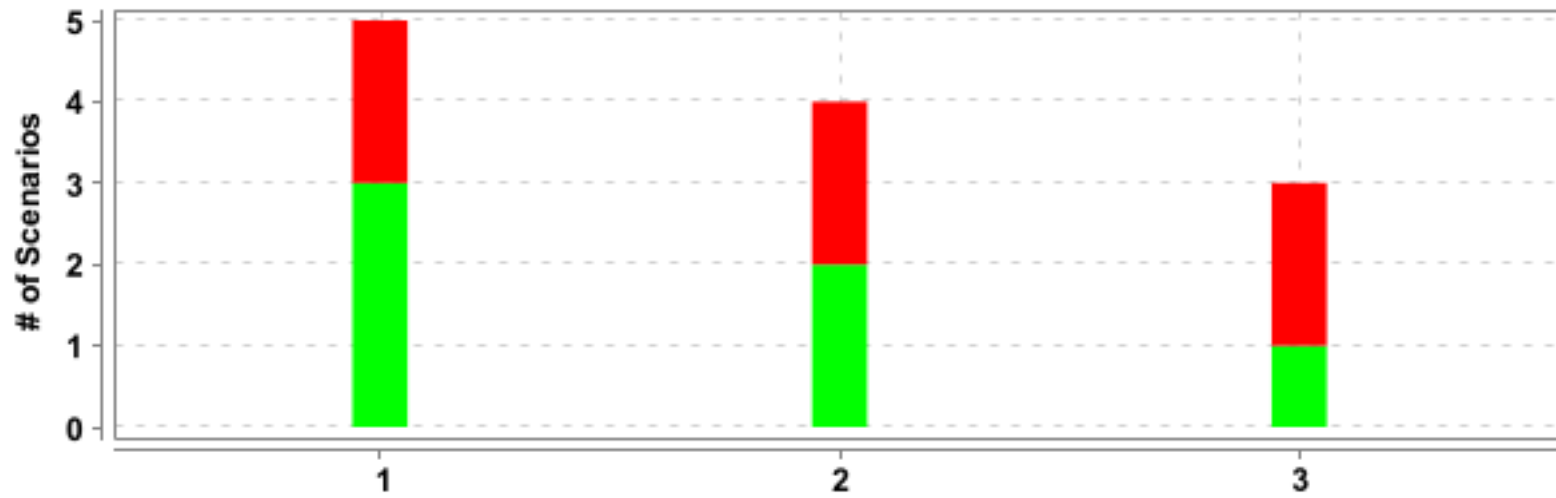
PASSED - 61
FAILED - 6
SKIPPED - 12



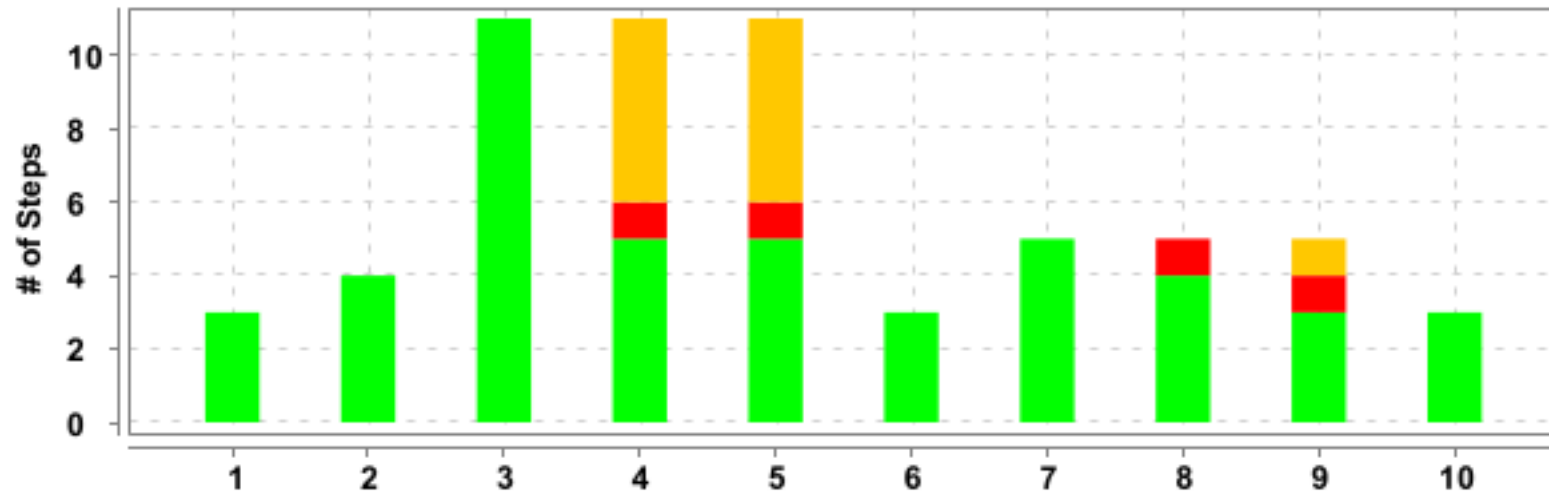
Feature		Scenario				Step			
Name	Duration	T	P	F	S	T	P	F	S
<u>Computer Page Functionality</u>	2 m 2.079 s	5	3	2	0	40	28	2	10
<u>Login Page Functionality</u>	47.237 s	4	2	2	0	18	15	2	1
<u>Register page functionality</u>	41.425 s	3	1	2	0	21	18	2	1

#	Feature Name	Scenario Name
1	<u>Computer Page Functionality</u>	<u>Verify that user should build their own computer and add it to the cart successfully</u>
2		<u>Verify that user should build their own computer and add it to the cart successfully</u>
3	<u>Login Page Functionality</u>	<u>Verify that user should log in successfully with valid credentials</u>
4		<u>Verify that user should log out successfully</u>
5	<u>Register page functionality</u>	<u>Verify that first name, last name, email, password, and confirm password fields are mandatory</u>
6		<u>Verify that user should create account successfully</u>

TAG	Scenario				Feature			
Name	T	P	F	S	T	P	F	S
@regression	12	6	6	0	3	0	3	0
@sanity	3	3	0	0	3	0	3	0
@smoke	3	2	1	0	3	0	3	0
@author_Tithi	1	1	0	0	1	0	1	0

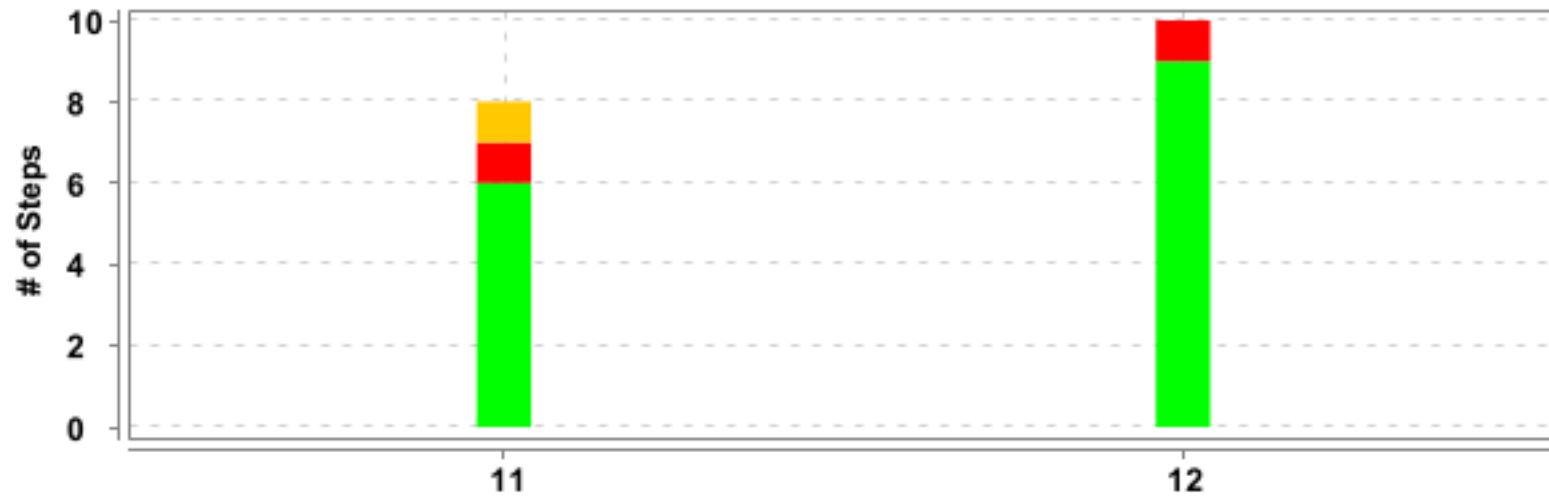


#	Feature Name	T	P	F	S	Duration
1	<u>Computer Page Functionality</u>	5	3	2	0	2 m 2.079 s
2	<u>Login Page Functionality</u>	4	2	2	0	47.237 s
3	<u>Register page functionality</u>	3	1	2	0	41.425 s



#	Feature Name	Scenario Name	T	P	F	S	Duration
1	<u>Computer Page Functionality</u>	<u>Verify user should navigate to computer page successfully</u>	3	3	0	0	7.861 s
2		<u>Verify user should navigate to desktops page successfully</u>	4	4	0	0	7.672 s
3		<u>Verify that user should build their own computer and add it to the cart successfully</u>	11	11	0	0	9.631 s
4		<u>Verify that user should build their own computer and add it to the cart successfully</u>	11	5	1	5	48.216 s
5		<u>Verify that user should build their own computer and add it to the cart successfully</u>	11	5	1	5	48.620 s
6	<u>Login Page Functionality</u>	<u>User should navigate to login page successfully</u>	3	3	0	0	6.515 s
7		<u>Verify the error message with invalid credentials</u>	5	5	0	0	6.822 s
8		<u>Verify that user should log in successfully with valid credentials</u>	5	4	1	0	7.243 s
9		<u>Verify that user should log out successfully</u>	5	3	1	1	26.642 s

#	Feature Name	Scenario Name	T	P	F	S	Duration
10	<u>Register page functionality</u>	<u>Verify user should navigate to register page successfully</u>	3	3	0	0	6.542 s

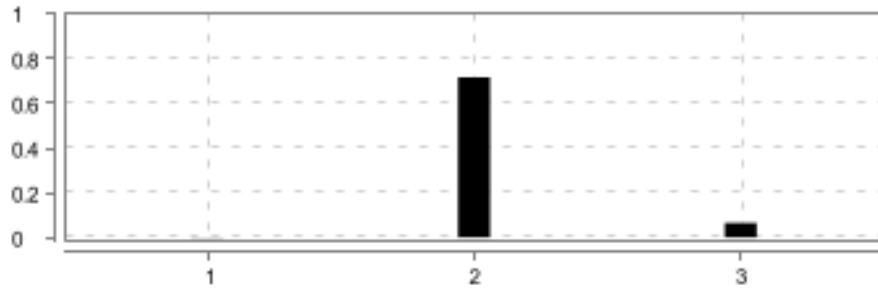



#	Feature Name	Scenario Name	T	P	F	S	Duration
11	<u>Register page functionality</u>	<u>Verify that first name, last name, email, password, and confirm password fields are mandatory</u>	8	6	1	1	7.010 s
12		<u>Verify that user should create account successfully</u>	10	9	1	0	27.864 s

Computer Page Functionality

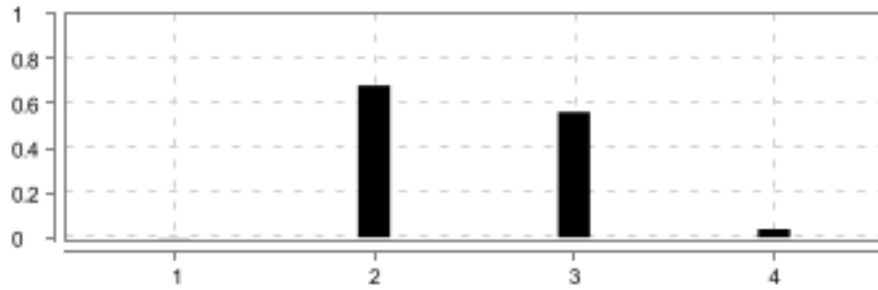

<div>FAILED</div> <div>DURATION - 2 m 2.079 s</div>		<div>Scenarios</div> <div>Total - 5</div> <div>Pass - 3</div> <div>Fail - 2</div> <div>Skip - 0</div>		<div><div></div><div>5</div></div>	<div>Steps</div> <div>Total - 40</div> <div>Pass - 28</div> <div>Fail - 2</div> <div>Skip - 10</div>		<div><div></div><div>40</div></div>
<div>/ 7:05:40.482 pm // 7:07:42.561 pm /</div>							

Verify user should navigate to computer page successfully

<div>PASSED</div> <div>DURATION - 7.861 s</div>	<div></div>	<div>Steps</div> <div>Total - 3</div> <div>Pass - 3</div> <div>Fail - 0</div> <div>Skip - 0</div>	<div></div>
<div>/ 7:05:40.485 pm // 7:05:48.346 pm /</div>			
<div>Computer Page Functionality</div>			
<div>@regression @sanity</div>			

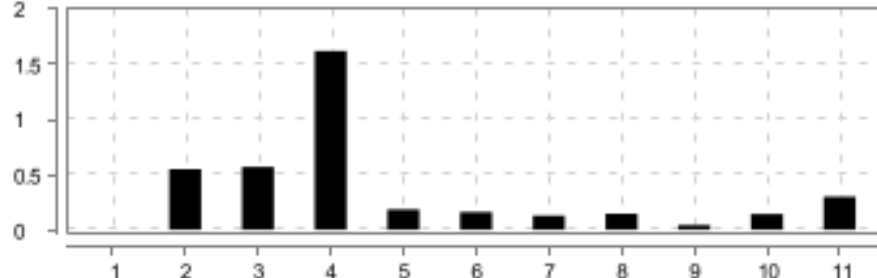

#	Step / Hook Details	Status	Duration
1	Given I am on the home page	PASSED	0.001 s
2	When I click on the COMPUTERS tab	PASSED	0.717 s
3	Then I should see the text Computer	PASSED	0.065 s

Verify user should navigate to desktops page successfully

<div>PASSED</div> <div>DURATION - 7.672 s</div>		<div></div>	<div>Steps</div> <div>Total - 4</div> <div>Pass - 4</div> <div>Fail - 0</div> <div>Skip - 0</div>	<div></div>
<div>/ 7:05:48.371 pm // 7:05:56.043 pm /</div>				
<div>Computer Page Functionality</div>				
<div>@smoke @regression</div>				

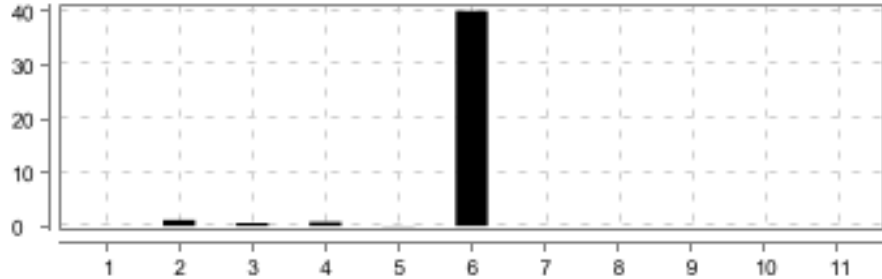

#	Step / Hook Details	Status	Duration
1	Given I am on the home page	PASSED	0.002 s
2	When I click on the COMPUTERS tab	PASSED	0.680 s
3	And I click on the Desktops link	PASSED	0.561 s
4	Then I should see the text Desktops	PASSED	0.037 s

Verify that user should build their own computer and add it to the cart successfully

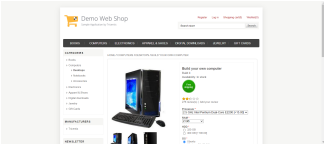
PASSED	DURATION - 9.631 s		<div>Steps</div> <div>Total - 11</div> <div>Pass - 11</div> <div>Fail - 0</div> <div>Skip - 0</div>	
/ 7:05:56.061 pm // 7:06:05.692 pm /				
Computer Page Functionality				
@regression				

#	Step / Hook Details	Status	Duration
1	Given I am on the home page	PASSED	0.001 s
2	When I click on the COMPUTERS tab	PASSED	0.550 s
3	And I click on the Desktops link	PASSED	0.571 s
4	And I click on the product name Build your own computer	PASSED	1.619 s
5	And I select processor "2.2 GHz Intel Pentium Dual-Core E2200"	PASSED	0.185 s
6	And I select RAM "2 GB"	PASSED	0.161 s
7	And I select HDD "320 GB"	PASSED	0.127 s
8	And I select OS "Windows 7 [+50.00]"	PASSED	0.146 s
9	And I select Software "Microsoft Office [+50.00]"	PASSED	0.043 s
10	And I click on ADD TO CART button	PASSED	0.144 s
11	Then I should see the message The product has been added to your shopping cart	PASSED	0.299 s

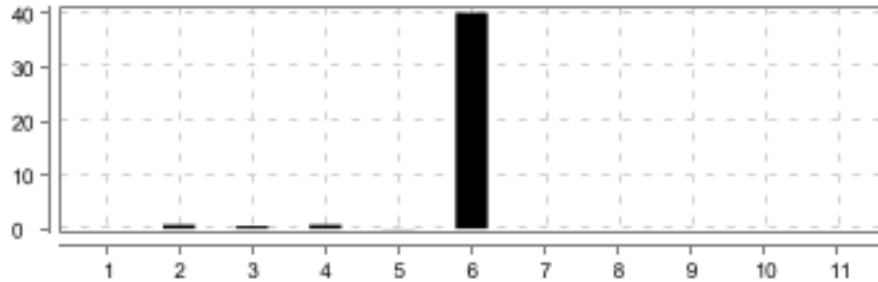
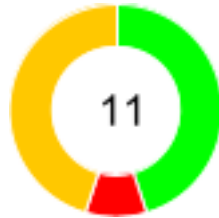
Verify that user should build their own computer and add it to the cart successfully

<div>FAILED</div> <div>DURATION - 48.216 s</div>		<div></div>	<div>Steps</div> <div>Total - 11</div> <div>Pass - 5</div> <div>Fail - 1</div> <div>Skip - 5</div>	<div></div>
/ 7:06:05.707 pm // 7:06:53.923 pm /				
Computer Page Functionality				
@regression				


#	Step / Hook Details	Status	Duration
1	Given I am on the home page	PASSED	0.001 s
2	When I click on the COMPUTERS tab	PASSED	1.073 s
3	And I click on the Desktops link	PASSED	0.551 s
4	And I click on the product name Build your own computer	PASSED	0.762 s
5	And I select processor "2.5 GHz Intel Pentium Dual-Core E2200 [+15.00]"	PASSED	0.080 s
6	And I select RAM "4GB [+20.00]" org.openqa.selenium.NoSuchElementException: Cannot locate option with text: 4GB [+20.00] For documentation on this error, please visit: https://www.selenium.dev/documentation/webdriver/troubleshooting/errors#no-such-element-exception Build info: version: '4.26.0', revision: '8ccf0219d7' System info: os.name: 'Windows 11', os.arch: 'amd64', os.version: '10.0', java.version: '17.0.8' Driver info: driver.version: unknown at org.openqa.selenium.support.ui.Select.selectByVisibleText(Select.java:153) at com.tricentis.demowebshop.utility.Utility.selectByVisibleTextFromDropDown(Utility.java:145) at com.tricentis.demowebshop.pages.BuildYourOwnComputerPage.selectRam(BuildYourOwnComputerPage.java:65) at com.tricentis.demowebshop.steps.ComputerSteps.iSelectRAM(ComputerSteps.java:46) at ?.I select RAM "4GB [+20.00]"(file:///C:/Users/tithi/IdeaProjects/demo-webshop-tricentis-cucumber-week-15/src/test/resources/features/computer.feature:26) * Not displayable characters are replaced by '?'. 	FAILED	40.106 s
7	And I select HDD "400 GB"	SKIPPED	0.001 s
8	And I select OS "Windows 10 [+60.00]"	SKIPPED	0.000 s
9	And I select Software "Acrobat Reader [+10.00]"	SKIPPED	0.000 s
10	And I click on ADD TO CART button	SKIPPED	0.001 s
11	Then I should see the message The product has been added to your shopping cart	SKIPPED	0.000 s
	AFTER - com.tricentis.demowebshop.steps.Hooks.tearDown(io.cucumber.java.Scenario)	PASSED	0.587 s
	Verify that user should build their own computer and add it to the cart successfully		

#	Step / Hook Details	Status	Duration
			


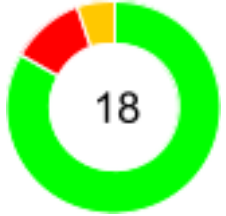
Verify that user should build their own computer and add it to the cart successfully

<div>FAILED</div> <div>DURATION - 48.620 s</div>		<div></div>	<div>Steps</div> <div>Total - 11</div> <div>Pass - 5</div> <div>Fail - 1</div> <div>Skip - 5</div>	<div></div>
<div>/ 7:06:53.941 pm // 7:07:42.561 pm /</div>				
<div>Computer Page Functionality</div>				
<div>@regression</div>				

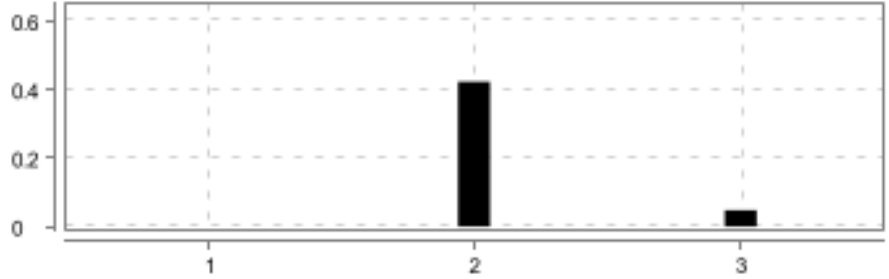

#	Step / Hook Details	Status	Duration
1	Given I am on the home page	PASSED	0.000 s
2	When I click on the COMPUTERS tab	PASSED	0.710 s
3	And I click on the Desktops link	PASSED	0.505 s
4	And I click on the product name Build your own computer	PASSED	0.732 s
5	And I select processor "2.5 GHz Intel Pentium Dual-Core E2200 [+15.00]"	PASSED	0.082 s
6	And I select RAM "8GB [+\$60.00]" org.openqa.selenium.NoSuchElementException: Cannot locate option with text: 8GB [+\$60.00] For documentation on this error, please visit: https://www.selenium.dev/documentation/webdriver/troubleshooting/errors#no-such-element-exception Build info: version: '4.26.0', revision: '8ccf0219d7' System info: os.name: 'Windows 11', os.arch: 'amd64', os.version: '10.0', java.version: '17.0.8' Driver info: driver.version: unknown at org.openqa.selenium.support.ui.Select.selectByVisibleText(Select.java:153) at com.tricentis.demowebshop.utility.Utility.selectByVisibleTextFromDropDown(Utility.java:145) at com.tricentis.demowebshop.pages.BuildYourOwnComputerPage.selectRam(BuildYourOwnComputerPage.java:65) at com.tricentis.demowebshop.steps.ComputerSteps.iSelectRAM(ComputerSteps.java:46) at ?.I select RAM "8GB [+\$60.00]"(file:///C:/Users/tithi/IdeaProjects/demo-webshop-tricentis-cucumber-week-15/src/test/resources/features/computer.feature:26) * Not displayable characters are replaced by '?'. 	FAILED	40.140 s
7	And I select HDD "320 GB"	SKIPPED	0.000 s
8	And I select OS "Ubuntu"	SKIPPED	0.001 s
9	And I select Software "Total Commander [+\$5.00]"	SKIPPED	0.000 s

#	Step / Hook Details	Status	Duration
10	And I click on ADD TO CART button	SKIPPED	0.000 s
11	Then I should see the message The product has been added to your shopping cart	SKIPPED	0.000 s
	AFTER - com.tricentis.demowebshop.steps.Hooks.tearDown(io.cucumber.java.Scenario)	PASSED	0.536 s
	Verify that user should build their own computer and add it to the cart successfully		
			

Login Page Functionality

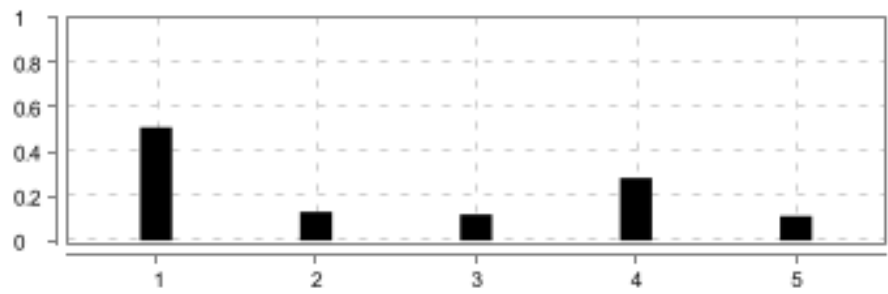

FAILED	DURATION - 47.237 s	Scenarios		Steps	
/ 7:07:42.574 pm // 7:08:29.811 pm /		Total - 4	4	Total - 18	18
		Pass - 2		Pass - 15	
		Fail - 2		Fail - 2	
		Skip - 0		Skip - 1	

User should navigate to login page successfully

PASSED	DURATION - 6.515 s		Steps Total - 3 Pass - 3 Fail - 0 Skip - 0	
/ 7:07:42.574 pm // 7:07:49.089 pm /				
Login Page Functionality				
@author_Tithi @regression @sanity				

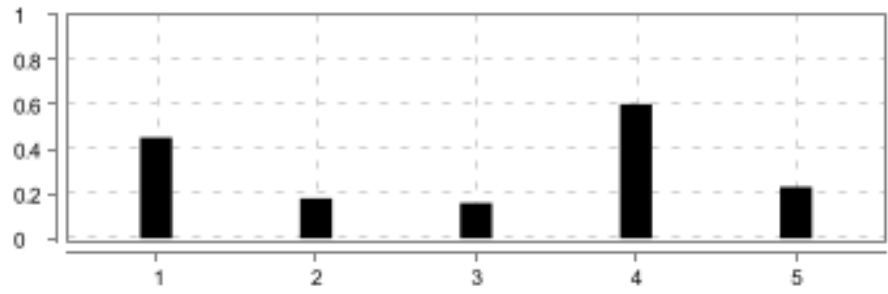

#	Step / Hook Details	Status	Duration
1	Given I am on the home page	PASSED	0.000 s
2	When I click on the login link	PASSED	0.423 s
3	Then I should see the message "Welcome, Please Sign In!"	PASSED	0.048 s

Verify the error message with invalid credentials

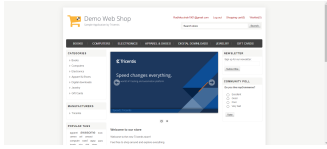
<div>PASSED</div> <div>DURATION - 6.822 s</div>	<div></div>	<div>Steps</div> <div>Total - 5</div> <div>Pass - 5</div> <div>Fail - 0</div> <div>Skip - 0</div>	<div></div>
<div>/ 7:07:49.094 pm // 7:07:55.916 pm /</div>			
<div>Login Page Functionality</div>			
<div>@smoke @regression</div>			

#	Step / Hook Details	Status	Duration
1	Given I am on the login page	PASSED	0.509 s
2	When I enter an invalid EmailId "kasa@gmail.com"	PASSED	0.129 s
3	And I enter an invalid Password "k123457"	PASSED	0.117 s
4	And I click on the login button	PASSED	0.282 s
5	Then I should see the error message "Login was unsuccessful. Please correct the errors and try again.No customer account found "	PASSED	0.110 s

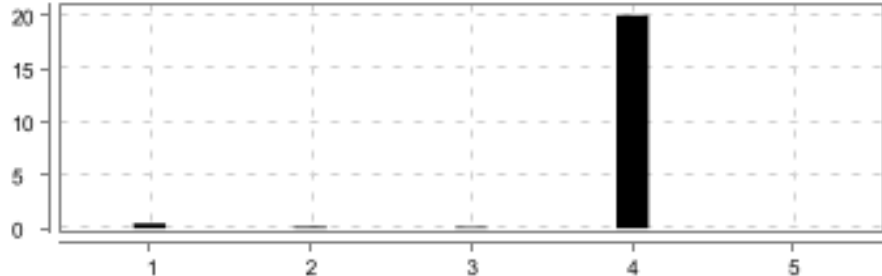
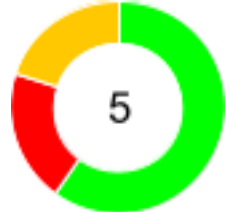
Verify that user should log in successfully with valid credentials

<div>FAILED</div> <div>DURATION - 7.243 s</div>	<div></div>	<div>Steps</div> <div>Total - 5</div> <div>Pass - 4</div> <div>Fail - 1</div> <div>Skip - 0</div>	<div></div>
<div>/ 7:07:55.921 pm // 7:08:03.164 pm /</div>			
<div>Login Page Functionality</div>			
<div>@regression</div>			

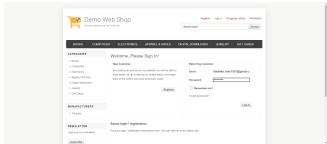
#	Step / Hook Details	Status	Duration
1	Given I am on the login page	PASSED	0.452 s
2	When I enter a valid EmailId "Radhika.shah1901@gmail.com"	PASSED	0.179 s
3	And I enter a valid password "Radhika123"	PASSED	0.158 s
4	And I click on the login button	PASSED	0.601 s
5	Then I should see the "LogOut" link displayed	FAILED	0.230 s
	java.lang.AssertionError: Logout link is not displayed expected [Logout] but found [true] at org.testng.Assert.fail(Assert.java:111)		

#	Step / Hook Details	Status	Duration
	<pre> at org.testng.Assert.failNotEquals(Assert.java:1578) at org.testng.Assert.assertEqualsImpl(Assert.java:150) at org.testng.Assert.assertEquals(Assert.java:132) at com.tricentis.demowebshop.steps.LoginSteps.iShouldSeeTheLinkDisplayed(LoginSteps.java:67) at ?.I should see the "LogOut" link displayed(file:///C:/Users/tithi/IdeaProjects/demo-webshop-tricentis-cucumber-week-15/src/test/resources/features/login.feature:26) * Not displayable characters are replaced by '?'. </pre>		
	AFTER - com.tricentis.demowebshop.steps.Hooks.tearDown(io.cucumber.java.Scenario)	PASSED	0.380 s
	Verify that user should log in successfully with valid credentials		
			


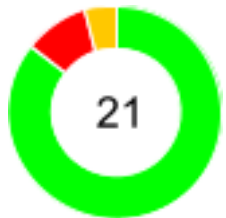
Verify that user should log out successfully

<div>FAILED</div> <div>DURATION - 26.642 s</div>			<div>Steps</div> <div>Total - 5</div> <div>Pass - 3</div> <div>Fail - 1</div> <div>Skip - 1</div>	
/ 7:08:03.169 pm // 7:08:29.811 pm /				
Login Page Functionality				
@regression				

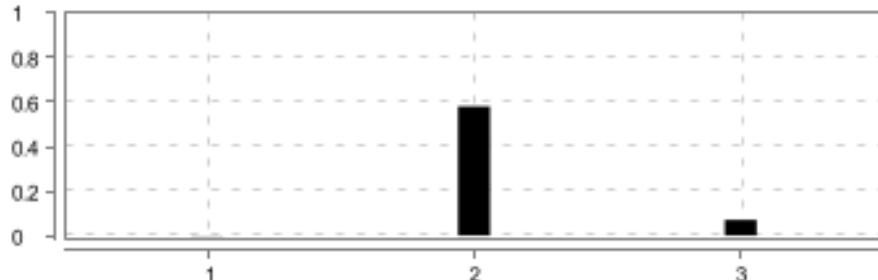

#	Step / Hook Details	Status	Duration
1	Given I click on the login link	PASSED	0.463 s
2	When I enter a valid EmailId "Radhika.shah1901@gmail.com"	PASSED	0.162 s
3	And I enter a valid password "Radhika123"	PASSED	0.130 s
4	When I click on the logout link	FAILED	20.051 s
	<pre> org.openqa.selenium.NoSuchElementException: no such element: Unable to locate element: {"method":"xpath","selector":"//a[normalize-space()='Log out']"} (Session info: chrome=131.0.6778.140) For documentation on this error, please visit: https://www.selenium.dev/documentation/webdriver/troubleshooting/errors#no-such-element-exception Build info: version: '4.26.0', revision: '8ccf0219d7' System info: os.name: 'Windows 11', os.arch: 'amd64', os.version: '10.0', java.version: '17.0.8' Driver info: org.openqa.selenium.chrome.ChromeDriver Command: [61d4650613fb8097e13b24ef50b57d69, findElement {using=xpath, value=//a[normalize-space()='Log out']}] Capabilities {acceptInsecureCerts: false, browserName: chrome, browserVersion: 131.0.6778.140, chrome: {chromedriverVersion: 131.0.6778.108 (3b014839fbc..., userDataDir: C:\Users\tithi\AppData\Loca...}, fedcm:accounts: true, goog:chromeOptions: {debuggerAddress: localhost:61722}, </pre>		

#	Step / Hook Details	Status	Duration
	<p>networkConnectionEnabled: false, pageLoadStrategy: normal, platformName: windows, proxy: Proxy(), se:cdp: ws://localhost:61722/devtoo..., se:cdpVersion: 131.0.6778.140, setWindowRect: true, strictFileInteractability: false, timeouts: {implicit: 0, pageLoad: 300000, script: 30000}, unhandledPromptBehavior: dismiss and notify, webauthn:extension:credBlob: true, webauthn:extension:largeBlob: true, webauthn:extension:minPinLength: true, webauthn:extension:prf: true, webauthn:virtualAuthenticators: true} Session ID: 61d4650613fb8097e13b24ef50b57d69</p> <p>at java.base/jdk.internal.reflect.NativeConstructorAccessorImpl.newInstance0(Native Method) at java.base/jdk.internal.reflect.NativeConstructorAccessorImpl.newInstance(NativeConstructorAccessorImpl.java:77) at java.base/jdk.internal.reflect.DelegatingConstructorAccessorImpl.newInstance(DelegatingConstructorAccessorImpl.java:45) at java.base/java.lang.reflect.Constructor.newInstanceWithCaller(Constructor.java:499) at java.base/java.lang.reflect.Constructor.newInstance(Constructor.java:480) at org.openqa.selenium.remote.ErrorCodec.decode(ErrorCodec.java:167) at org.openqa.selenium.remote.codec.w3c.W3CHttpResponseCodec.decode(W3CHttpResponseCodec.java:138) at org.openqa.selenium.remote.codec.w3c.W3CHttpResponseCodec.decode(W3CHttpResponseCodec.java:50) at org.openqa.selenium.remote.HttpCommandExecutor.execute(HttpCommandExecutor.java:190) at org.openqa.selenium.remote.service.DriverCommandExecutor.invokeExecute(DriverCommandExecutor.java:216) at org.openqa.selenium.remote.service.DriverCommandExecutor.execute(DriverCommandExecutor.java:174) at org.openqa.selenium.remote.RemoteWebDriver.execute(RemoteWebDriver.java:545) at org.openqa.selenium.remote.ElementLocation\$ElementFinder\$2.findElement(ElementLocation.java:165) at org.openqa.selenium.remote.ElementLocation.findElement(ElementLocation.java:59) at org.openqa.selenium.remote.RemoteWebDriver.findElement(RemoteWebDriver.java:368) at org.openqa.selenium.remote.RemoteWebDriver.findElement(RemoteWebDriver.java:362) at org.openqa.selenium.support.pagefactory.DefaultElementLocator.findElement(DefaultElementLocator.java:68) at org.openqa.selenium.support.pagefactory.internal.LocatingElementHandler.invoke(LocatingElementHandler.java:38) at jdk.proxy2/jdk.proxy2.\$Proxy29.getText(Unknown Source) at com.tricentis.demowebshop.pages.HomePage.clickOnLogOutLink(HomePage.java:73) at com.tricentis.demowebshop.steps.LoginSteps.iClickOnTheLogoutLink(LoginSteps.java:78) at ?.I click on the logout link(file:///C:/Users/tithi/IdeaProjects/demo-webshop-tricentis-cucumber-week-15/src/test/resources/features/login.feature:32) * Not displayable characters are replaced by '?'. </p>		
5	Then I should see the login link displayed	SKIPPED	0.000 s
	AFTER - com.tricentis.demowebshop.steps.Hooks.tearDown(io.cucumber.java.Scenario)	PASSED	0.491 s
	Verify that user should log out successfully		
			

Register page functionality

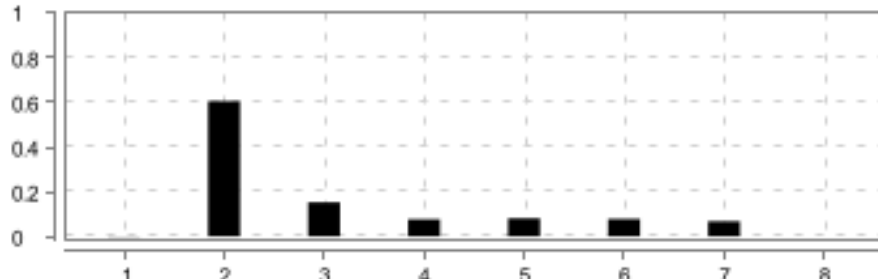
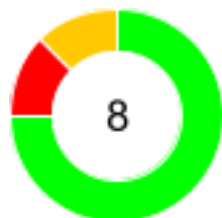
FAILED	DURATION - 41.425 s	Scenarios Total - 3 Pass - 1 Fail - 2 Skip - 0		Steps Total - 21 Pass - 18 Fail - 2 Skip - 1	
/ 7:08:29.818 pm // 7:09:11.243 pm /					

Verify user should navigate to register page successfully

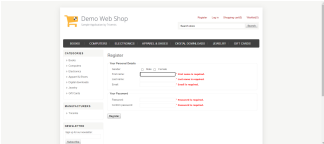
<div>PASSED</div> <div>DURATION - 6.542 s</div>	<div></div>	<div>Steps</div> <div>Total - 3</div> <div>Pass - 3</div> <div>Fail - 0</div> <div>Skip - 0</div>	<div></div>
<div>/ 7:08:29.818 pm // 7:08:36.360 pm /</div>			
<div>Register page functionality</div>			
<div>@regression @sanity</div>			

#	Step / Hook Details	Status	Duration
1	Given I am on the home page	PASSED	0.001 s
2	When I click on the Register link	PASSED	0.581 s
3	Then I should see the text Register	PASSED	0.071 s

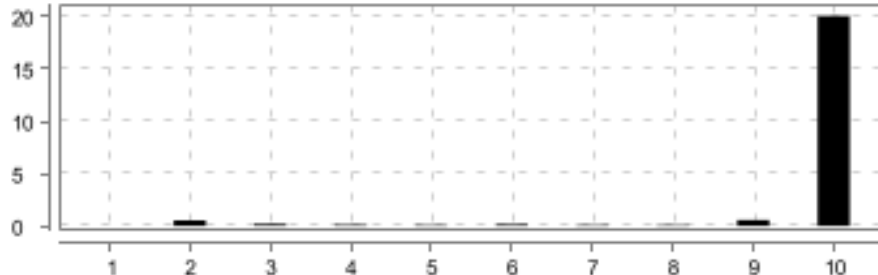

Verify that first name, last name, email, password, and confirm password fields are mandatory

<div>FAILED</div> <div>DURATION - 7.010 s</div>		<div></div> <div><div>Steps</div><div>Total - 8</div><div>Pass - 6</div><div>Fail - 1</div><div>Skip - 1</div></div> <div></div>
<div>/ 7:08:36.364 pm // 7:08:43.374 pm /</div>		
<div>Register page functionality</div>		
<div>@smoke @regression</div>		

#	Step / Hook Details	Status	Duration
1	Given I am on the home page	PASSED	0.002 s
2	When I click on the Register link	PASSED	0.605 s

#	Step / Hook Details	Status	Duration
3	And I click on register button	PASSED	0.153 s
4	Then I should see the error message First name is required.	PASSED	0.076 s
5	And I should see the error message Last name is required.	PASSED	0.081 s
6	And I should see the error message Email is required.	PASSED	0.078 s
7	And I should see the error message password is required. java.lang.AssertionError: Password is required expected [password is required.] but found [Password is required.] at org.testng.Assert.fail(Assert.java:111) at org.testng.Assert.failNotEquals(Assert.java:1578) at org.testng.Assert.assertEqualsImpl(Assert.java:150) at org.testng.Assert.assertEquals(Assert.java:132) at org.testng.Assert.assertEquals(Assert.java:656) at com.tricentis.demowebshop.steps.RegisterSteps.iShouldSeeTheErrorMessagePasswordIsRequired(RegisterSteps.java:49) at ?.I should see the error message password is required.(file:///C:/Users/tithi/IdeaProjects/demo-webshop-tricentis-cucumber-week-15/src/test/resources/features/register.feature:21) * Not displayable characters are replaced by '?'. 	FAILED	0.068 s
8	And I should see the error message confirm password is required.	SKIPPED	0.000 s
	AFTER - com.tricentis.demowebshop.steps.Hooks.tearDown(io.cucumber.java.Scenario)	PASSED	0.368 s
	Verify that first name, last name, email, password, and confirm password fields are mandatory 		

Verify that user should create account successfully

FAILED		DURATION - 27.864 s	
/ 7:08:43.379 pm // 7:09:11.243 pm /			
Register page functionality			
@regression			
		<div>Steps</div> <div>Total - 10</div> <div>Pass - 9</div> <div>Fail - 1</div> <div>Skip - 0</div>	
			

#	Step / Hook Details	Status	Duration
1	Given I am on the home page	PASSED	0.001 s

#	Step / Hook Details	Status	Duration
2	When I click on the Register link	PASSED	0.534 s
3	And I select the gender female	PASSED	0.188 s
4	And I enter the first name "Tithi"	PASSED	0.119 s
5	And I enter the last name "Shah"	PASSED	0.084 s
6	And I enter the email "Radhika.shah1901@gmail.com"	PASSED	0.148 s
7	And I enter the password "Radhika123"	PASSED	0.102 s
8	And I enter the confirm password "Radhika123"	PASSED	0.103 s
9	And I click on register button	PASSED	0.553 s
10	Then I should see the message Your registration completed	FAILED	20.053 s
<p>org.openqa.selenium.NoSuchElementException: no such element: Unable to locate element: {"method":"css selector","selector":".result"} (Session info: chrome=131.0.6778.140) For documentation on this error, please visit: https://www.selenium.dev/documentation/webdriver/troubleshooting/errors#no-such-element-exception Build info: version: '4.26.0', revision: '8ccf0219d7' System info: os.name: 'Windows 11', os.arch: 'amd64', os.version: '10.0', java.version: '17.0.8' Driver info: org.openqa.selenium.chrome.ChromeDriver Command: [cd74c1b9cf06f1e60a7cd3784a442bd7, findElement {using=css selector, value=.result}] Capabilities {acceptInsecureCerts: false, browserName: chrome, browserVersion: 131.0.6778.140, chrome: {chromedriverVersion: 131.0.6778.108 (3b014839fbc..., userDataDir: C:\Users\tithi\AppData\Loca...}, fedcm:accounts: true, goog:chromeOptions: {debuggerAddress: localhost:61814}, networkConnectionEnabled: false, pageLoadStrategy: normal, platformName: windows, proxy: Proxy(), se.cdp: ws://localhost:61814/devtoo..., se.cdpVersion: 131.0.6778.140, setWindowRect: true, strictFileInteractability: false, timeouts: {implicit: 0, pageLoad: 300000, script: 30000}, unhandledPromptBehavior: dismiss and notify, webauthn:extension:credBlob: true, webauthn:extension:largeBlob: true, webauthn:extension:minPinLength: true, webauthn:extension:prf: true, webauthn:virtualAuthenticators: true} Session ID: cd74c1b9cf06f1e60a7cd3784a442bd7</p> <p>at java.base/jdk.internal.reflect.NativeConstructorAccessorImpl.newInstance0(Native Method) at java.base/jdk.internal.reflect.NativeConstructorAccessorImpl.newInstance(NativeConstructorAccessorImpl.java:77) at java.base/jdk.internal.reflect.DelegatingConstructorAccessorImpl.newInstance(DelegatingConstructorAccessorImpl.java:45) at java.base/java.lang.reflect.Constructor.newInstanceWithCaller(Constructor.java:499) at java.base/java.lang.reflect.Constructor.newInstance(Constructor.java:480) at org.openqa.selenium.remote.ErrorCodec.decode(ErrorCodec.java:167) at org.openqa.selenium.remote.codec.w3c.W3CHttpResponseCodec.decode(W3CHttpResponseCodec.java:138) at org.openqa.selenium.remote.codec.w3c.W3CHttpResponseCodec.decode(W3CHttpResponseCodec.java:50) at org.openqa.selenium.remote.HttpCommandExecutor.execute(HttpCommandExecutor.java:190) at org.openqa.selenium.remote.service.DriverCommandExecutor.invokeExecute(DriverCommandExecutor.java:216) at org.openqa.selenium.remote.service.DriverCommandExecutor.execute(DriverCommandExecutor.java:174) at org.openqa.selenium.remote.RemoteWebDriver.execute(RemoteWebDriver.java:545) at org.openqa.selenium.remote.ElementLocation\$ElementFinder\$2.findElement(ElementLocation.java:165) at org.openqa.selenium.remote.ElementLocation.findElement(ElementLocation.java:59) at org.openqa.selenium.remote.RemoteWebDriver.findElement(RemoteWebDriver.java:368) at org.openqa.selenium.remote.RemoteWebDriver.findElement(RemoteWebDriver.java:362) at org.openqa.selenium.support.pagefactory.DefaultElementLocator.findElement(DefaultElementLocator.java:68) at org.openqa.selenium.support.pagefactory.internal.LocatingElementHandler.invoke(LocatingElementHandler.java:38) at jdk.proxy2/jdk.proxy2.\$Proxy29.getText(Unknown Source)</p>			

#	Step / Hook Details	Status	Duration
	<pre>at com.tricentis.demowebshop.utility.Utility.getTextFromElement(Utility.java:61) at com.tricentis.demowebshop.pages.RegisterPage.getYourRegCompletedText(RegisterPage.java:165) at com.tricentis.demowebshop.steps.RegisterSteps.iShouldSeeTheMessageYourRegistrationCompleted(RegisterSteps.java:90) at ?.I should see the message Your registration completed(file:///C:/Users/tithi/IdeaProjects/demo-webshop-tricentis-cucumber-week-15/src/ test/resources/features/register.feature:34) * Not displayable characters are replaced by '?'. </pre>		
	AFTER - com.tricentis.demowebshop.steps.Hooks.tearDown(io.cucumber.java.Scenario)	PASSED	0.401 s
	Verify that user should create account successfully		
	