

# Credit Card Transaction Report

Q4

Q3

Q2

Q1

Week\_Start\_Date

All

Revenue

56.5M

Transaction Amount

46M

Interest

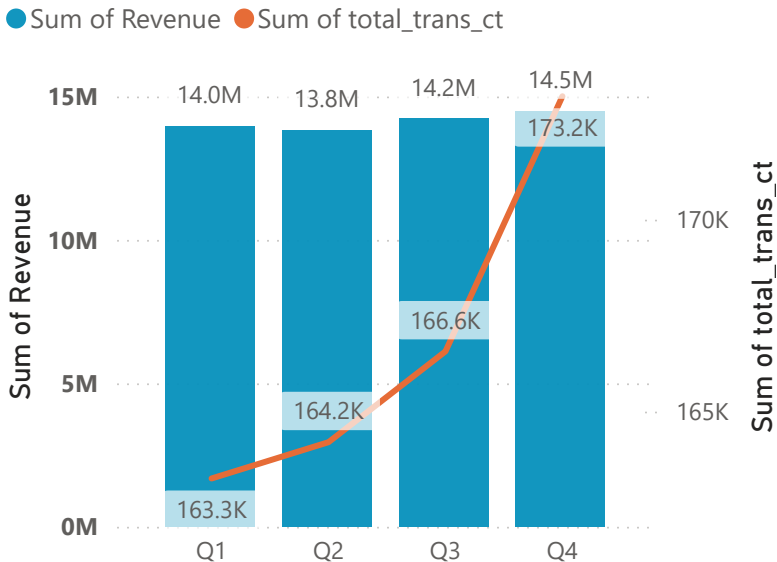
8M

Transaction Count

667K

card_category	Sum of Revenue	Sum of total_trans_amt	Sum of interest_earned
Blue	47188611.6	37840749	6614173
Silver	5659109.0	4647596	821923
Gold	2533682.2	2091362	384755
Platinum	1135608.1	953314	161629
Total	56517010.8	45533021	7982480

QTR Revenue and total trans count



Silver

Low

Gold

Med

Blue

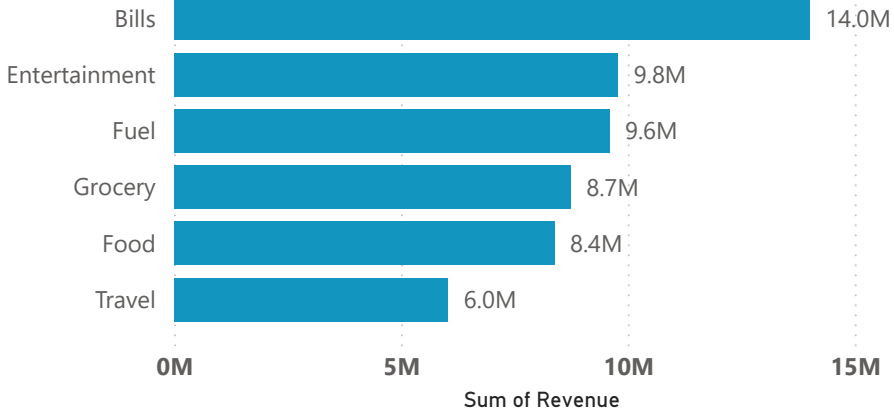
High

Platinum

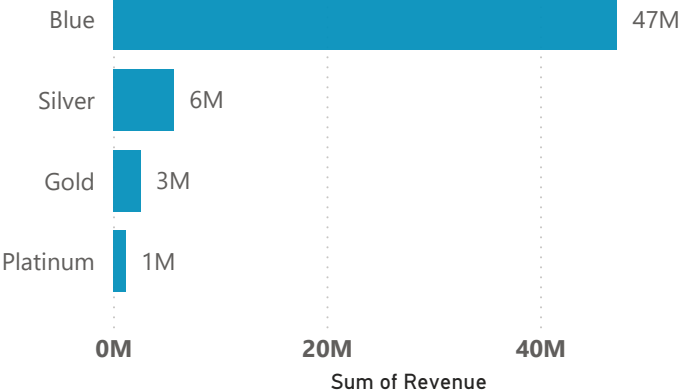
F

M

Revenue by Expenditure Type



Revenue by Card Category



Revenue by Card Use

