

City

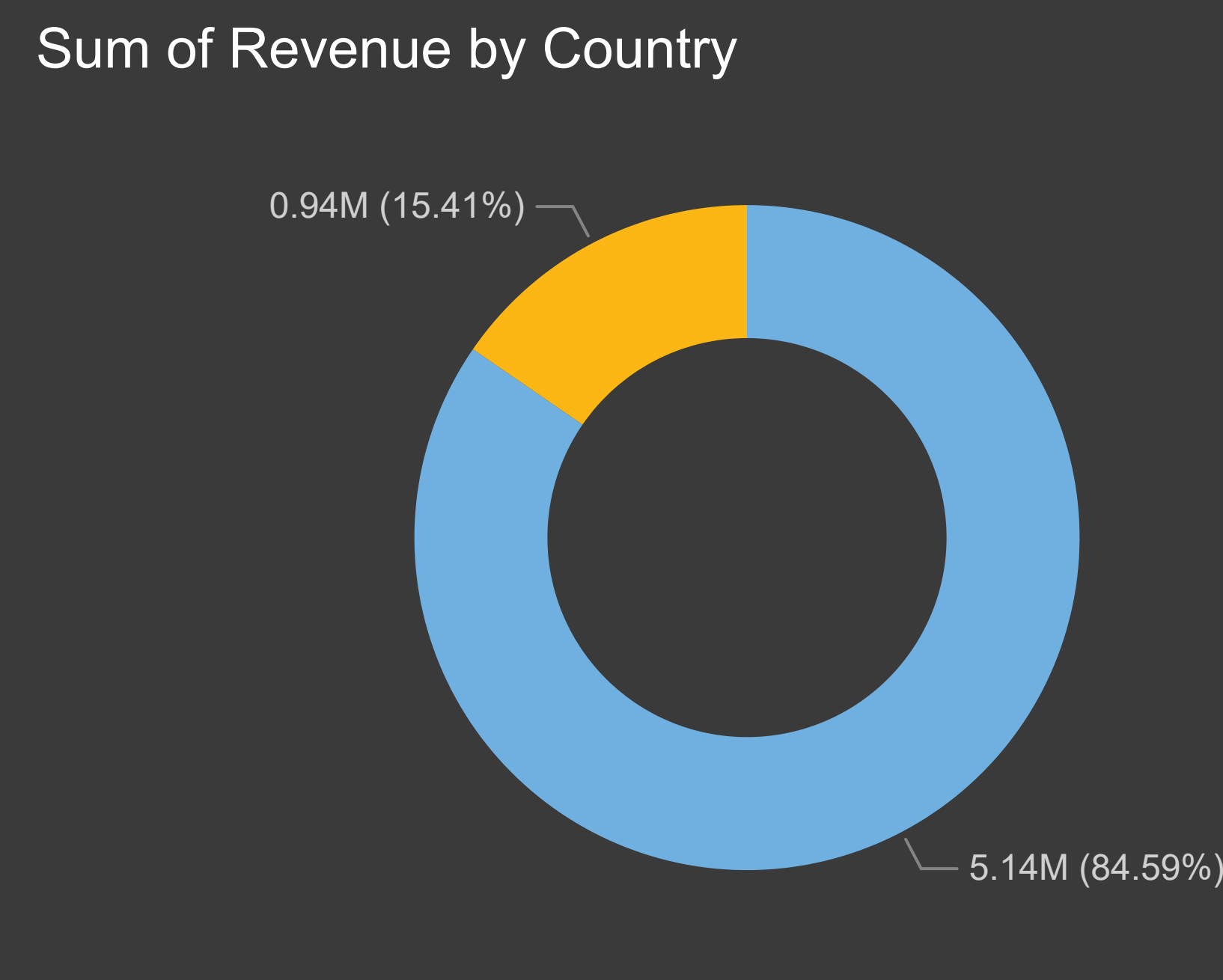
All

Total Revenue

752...

Total Units

2M



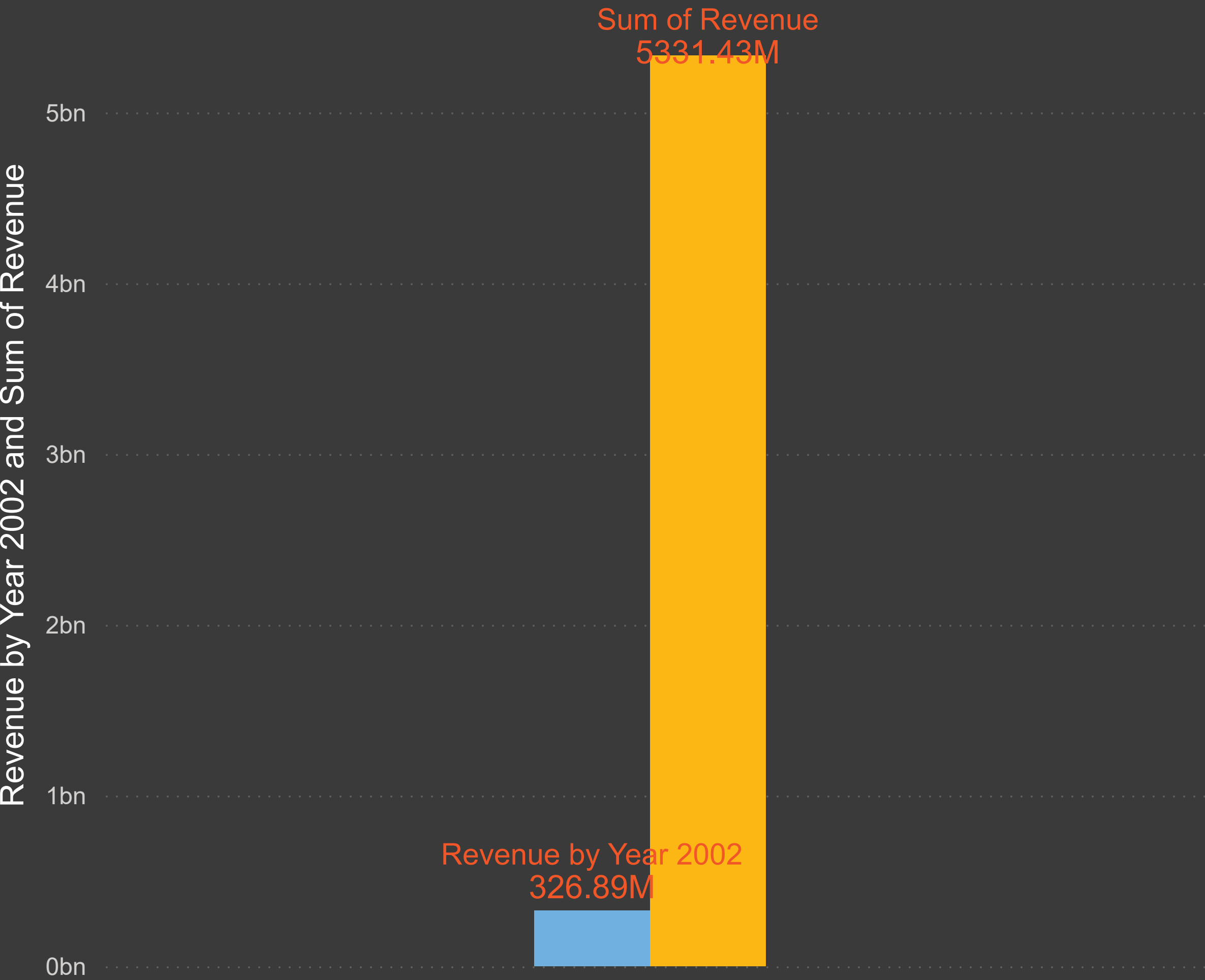
Category

All

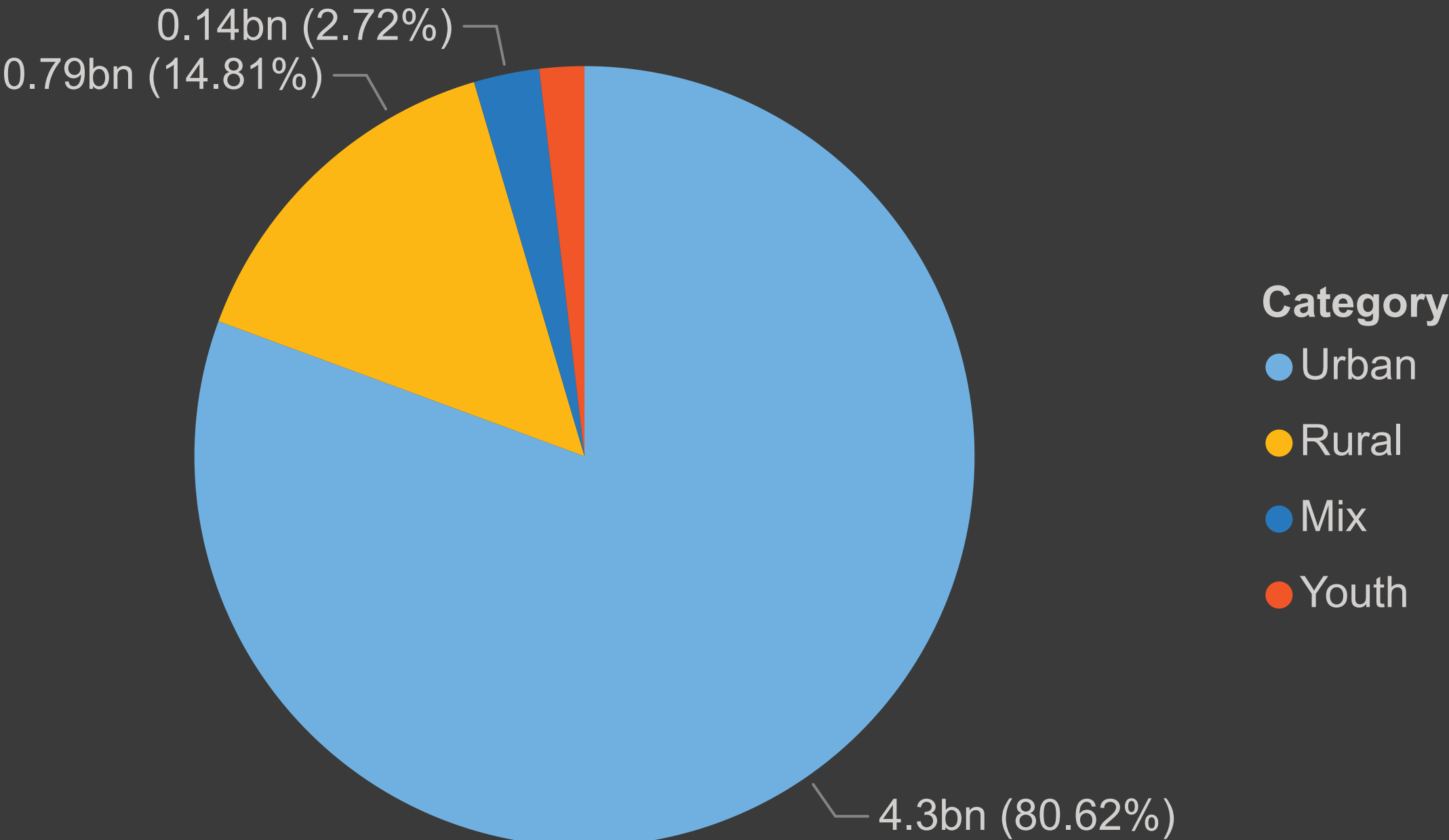
▼

Revenue by Year 2002 and Sum of Revenue

● Revenue by Year 2002 ● Sum of Revenue



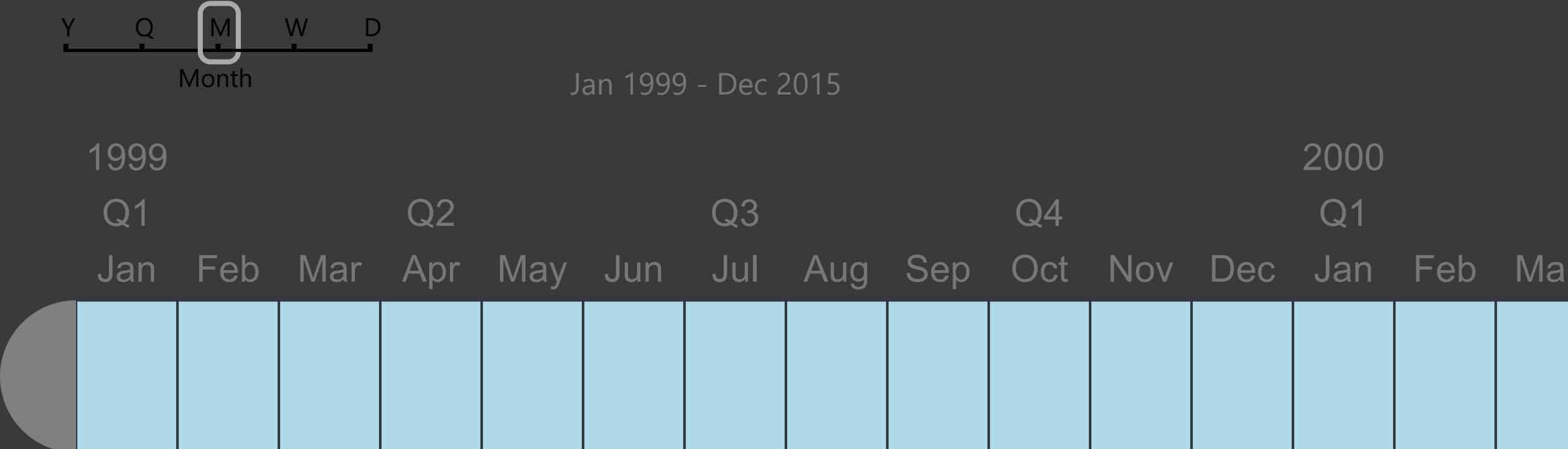
Revenue by Year and Category by Category



YTD Revenue

Month Name	1999	2000	2001
December	5,331,434,897.22	5,331,434,897.22	5,331,434,897.22
November	5,331,434,897.22	5,331,434,897.22	5,331,434,897.22
October	5,331,434,897.22	5,331,434,897.22	5,331,434,897.22
September	5,331,434,897.22	5,331,434,897.22	5,331,434,897.22
August	5,331,434,897.22	5,331,434,897.22	5,331,434,897.22
July	5,331,434,897.22	5,331,434,897.22	5,331,434,897.22
June	5,331,434,897.22	5,331,434,897.22	5,331,434,897.22
May	5,331,434,897.22	5,331,434,897.22	5,331,434,897.22
April	5,331,434,897.22	5,331,434,897.22	5,331,434,897.22
March	5,331,434,897.22	5,331,434,897.22	5,331,434,897.22
February	5,331,434,897.22	5,331,434,897.22	5,331,434,897.22
January	5,331,434,897.22	5,331,434,897.22	5,331,434,897.22
Total	5,331,434,897.22	5,331,434,897.22	5,331,434,897.22

Date



Sales comparison by previous Month

Month Name	1999	2000	2001
January	5,331,434,897.22	5,331,434,897.22	5,331,434,897.22
February	5,331,434,897.22	5,331,434,897.22	5,331,434,897.22
March	5,331,434,897.22	5,331,434,897.22	5,331,434,897.22
April	5,331,434,897.22	5,331,434,897.22	5,331,434,897.22
May	5,331,434,897.22	5,331,434,897.22	5,331,434,897.22
June	5,331,434,897.22	5,331,434,897.22	5,331,434,897.22
July	5,331,434,897.22	5,331,434,897.22	5,331,434,897.22
August	5,331,434,897.22	5,331,434,897.22	5,331,434,897.22
September	5,331,434,897.22	5,331,434,897.22	5,331,434,897.22
October	5,331,434,897.22	5,331,434,897.22	5,331,434,897.22
November	5,331,434,897.22	5,331,434,897.22	5,331,434,897.22
December	5,331,434,897.22	5,331,434,897.22	5,331,434,897.22
Total	5,331,434,897.22	5,331,434,897.22	5,331,434,897.22

