



Overall



Vehicle Type



Revenue



Cancellation



Ratings

Date

01-07-2024



30-07-2024



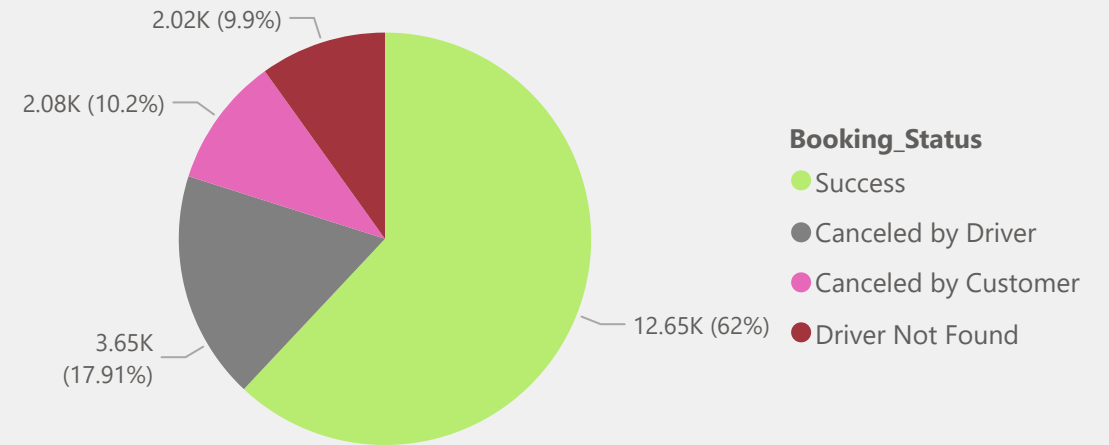
Total Bookings

20407

Total Booking Value

7M

Booking Status Breakdown



Ride Volume Over Time





Overall



Vehicle Type



Revenue



Cancellation



Ratings

01-07-2024



30-07-2024



Vehicle Type	Total Booking Value	Success Booking Value	Avg. Distance Travelled	Total Distance Travelled
 Prime Sedan	1.67M	1.06M	24.28	45K
 Prime SUV	1.58M	962.25K	25.07	45K
 Prime Plus	1.54M	934.88K	24.68	41K
 Mini	1.57M	973.65K	25.02	45K
 Auto	1.59M	992.78K	10.00	18K
 Bike	1.58M	985.07K	25.70	48K
 E-Bike	1.62M	994.76K	25.16	47K

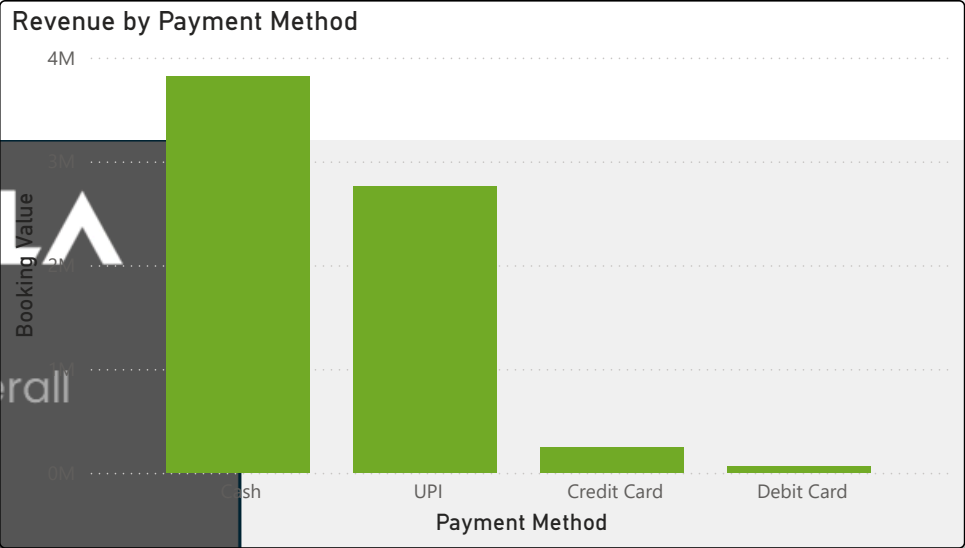
Overall

Vehicle Type

Revenue

Cancellation

Ratings

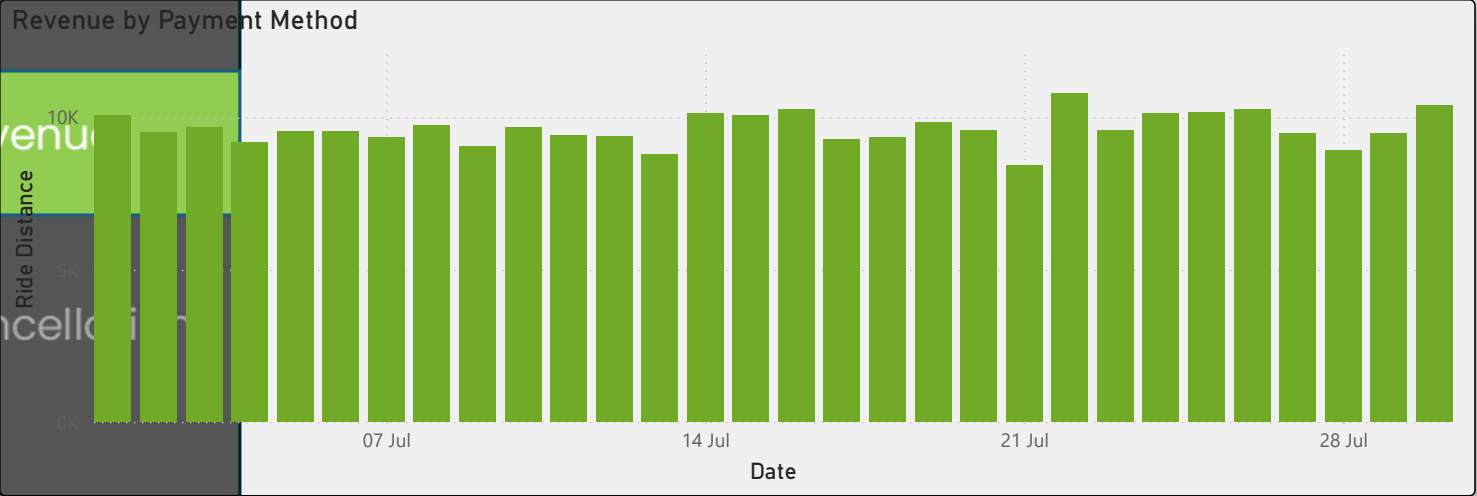


Date

01-07-2024

30-07-2024

Customer_ID	Sum of Booking_Value
CID185837	3313
CID307511	3242
CID353074	3269
CID749265	3429
CID836942	3757
Total	17010





Overall



Vehicle Type



Revenue



Cancellation



Ratings

Date

01-07-2024

30-07-2024

Total Bookings

20407

Succeeded Bookings

12652

Cancelled Bookings

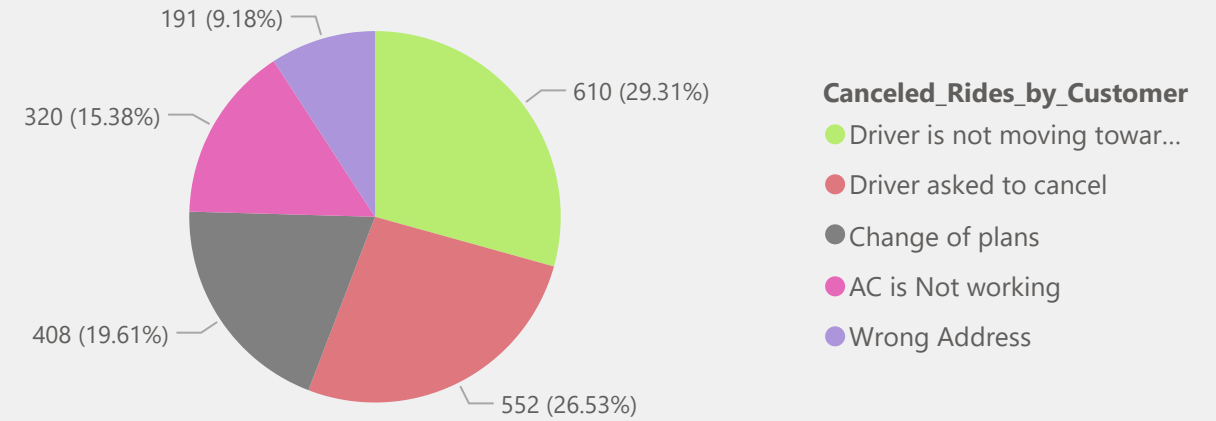
5735

Cancellation Rate

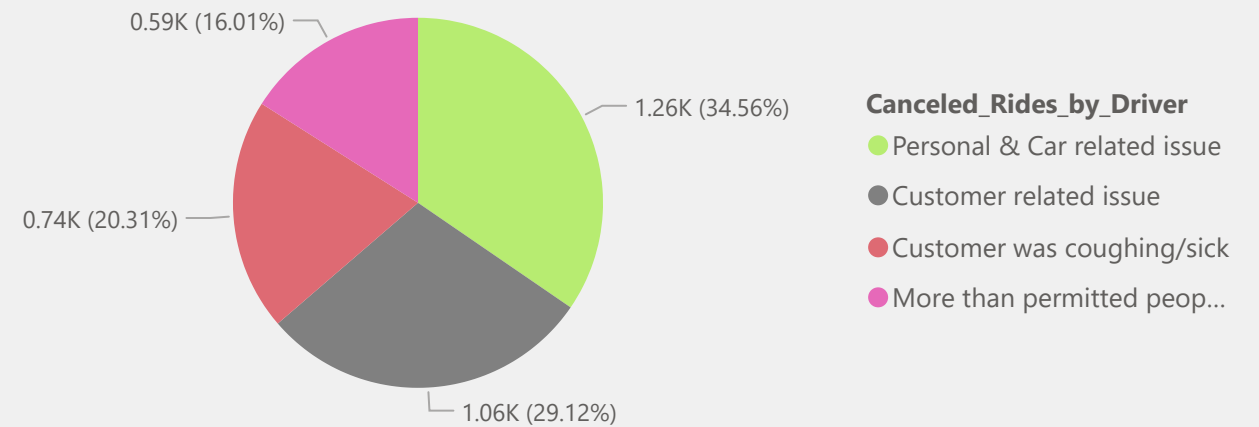
28.10

CanceledPercentatge

Cancelel Rides by Customers



Cancelel Rides by Drivers





Overall



Vehicle Type



Revenue



Cancellation



Ratings

Date

01-07-2024

30-07-2024

Driver Ratings

Prime Sedan	Prime SUV	Prime Plus	Mini	Auto	Bike	E-Bike
4.00	4.00	4.01	3.99	3.99	3.99	4.00

Customers Ratings

Prime Sedan	Prime SUV	Prime Plus	Mini	Auto	Bike	E-Bike
3.99	3.98	4.00	4.02	4.00	3.98	3.98