

# Electric Vehicle (EV) Sales and Adoption Analysis

Data from Jan to Dec 2023 | Interactive by Region, Brand, and Date

## FILTERS

Date

2/24/2023



11/1/2023



## Brand

☒ BMW

☐ BYD

☐ Ford

☐ Hyundai

☐ Kia

☐ Nissan

☐ Tesla

## Region

☒ Africa


☐ Asia

☐ Europe

☐ North America

☐ Oceania

☐ South America



54M

Total Revenue




2391

Total Units Sold

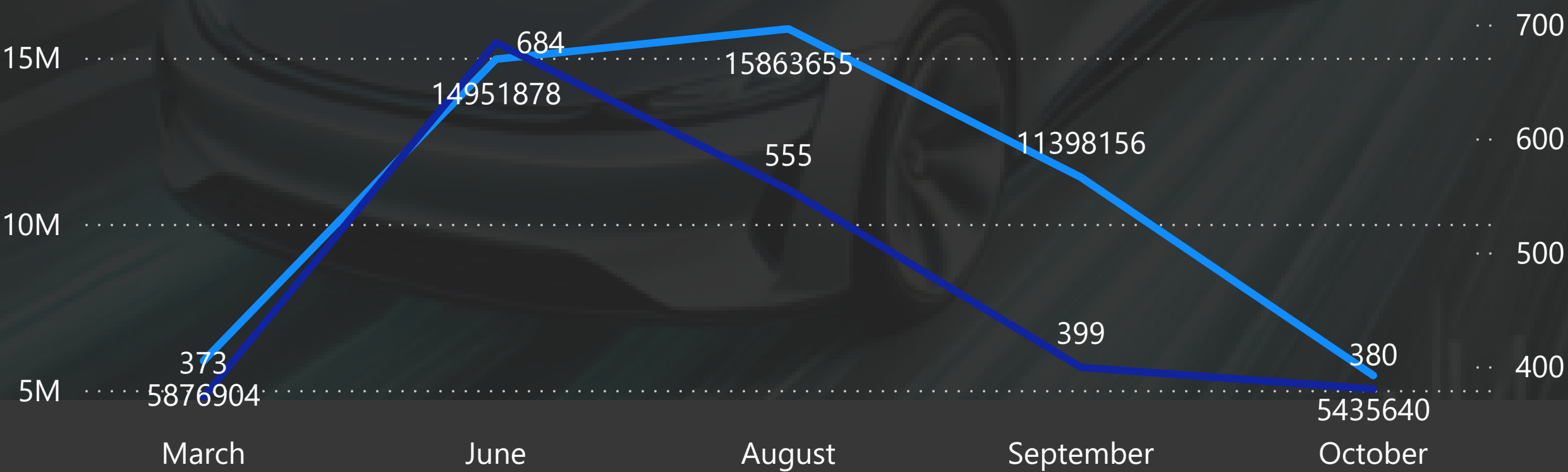
## Vehicle Sales by Customer Segment

Fast\_Charging\_Option ● No ● Yes



## Total Revenue and Units Sold per Month

● Sum of Revenue ● Sum of Units\_Sold



## Sales Distribution by Customer Type

