

HUMAN RESOURCES ANALYSIS REPORT



Female
588



Male
882

588

Total Employee

87

Attrition

14.80%

Attrition Rate

7 Years

Year_Spent

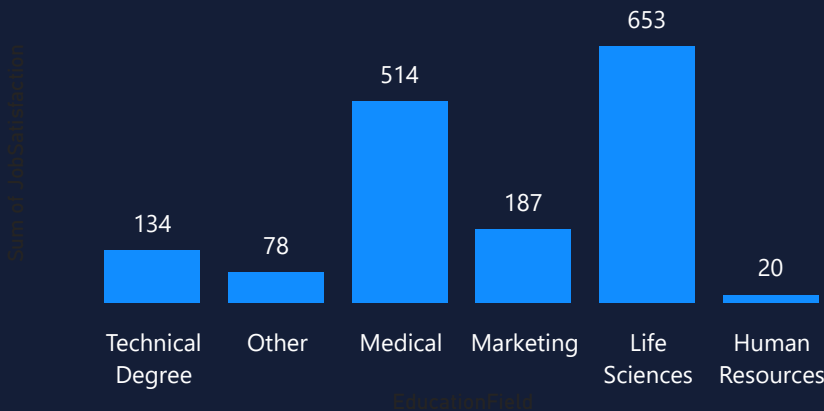
\$6.68K

Average_Salary

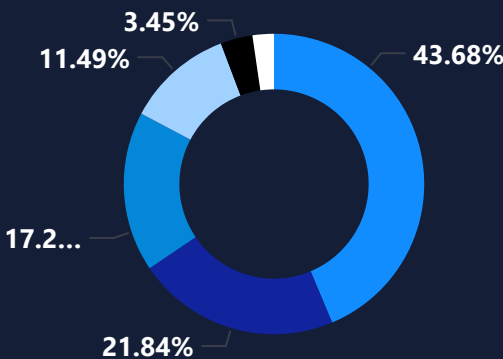
37

Average Age

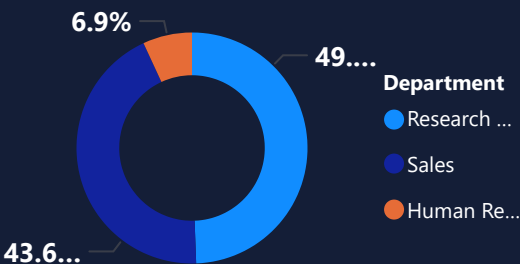
Sum of JobSatisfaction by EducationField



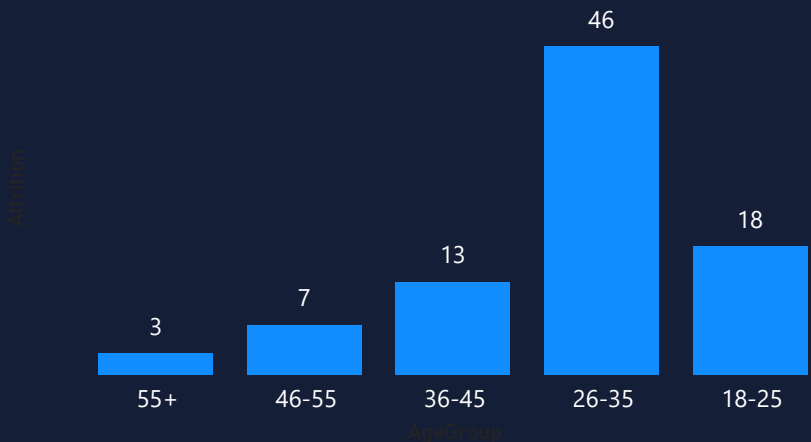
Attrition by EducationField



Attrition by Department



Attrition by AgeGroup



EmpID	Year Spent	OverTime	Monthly Income	Job Involvement	Job Level
RM110	0 Years	No	2871	3	1
RM1154	0 Years	Yes	1569	3	1
RM1203	0 Years	No	3306	3	1
RM1256	0 Years	Yes	8564	3	3
RM1312	0 Years	No	1514	3	1
RM1372	0 Years	No	5380	2	2
RM172	0 Years	No	2325	1	1
RM302	0 Years	No	1200	2	1
RM353	0 Years	No	12504	3	3

OverTime

No

Yes

Sum of MonthlyIncome by JobRole



Sum of MonthlyIncome