

D

C

B

A

D

C

B

A

6

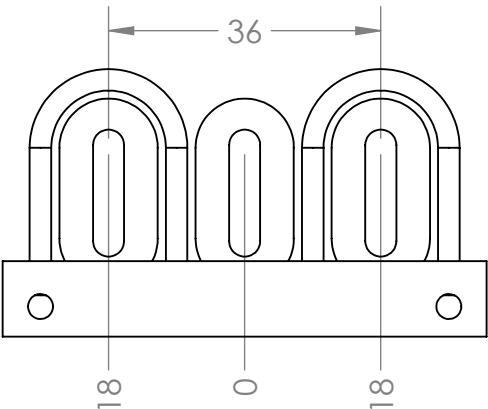
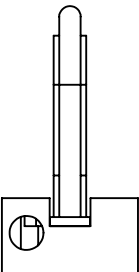
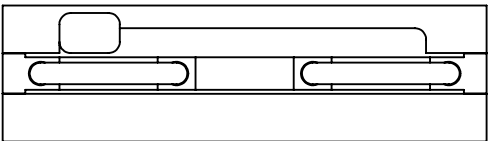
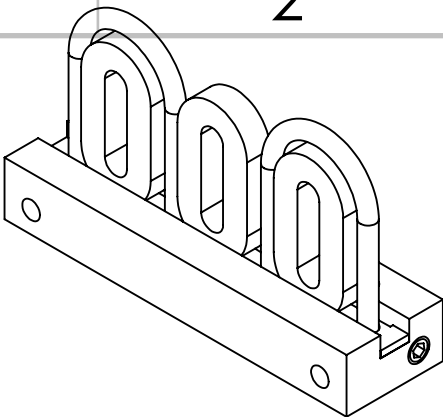
5

4

3

2

1



| | | | | | | | | | | | |
|---|--|------|--|-----------|--|------------------------------------|--|----------------------|--|-----------------------------------|--|
| UNLESS OTHERWISE SPECIFIED: DIMENSIONS ARE IN MILLIMETERS SURFACE FINISH: TOLERANCES: LINEAR: ANGULAR: | | | | FINISH: | | DEBURR AND BREAK SHARP EDGES | | DO NOT SCALE DRAWING | | REVISION | |
| | | | | | | | | | | | |
| | | NAME | | SIGNATURE | | DATE | | TITLE: | | DWG NO. forcer_assembly | |
| DRAWN | | | | | | | | | | | |
| CHK'D | | | | | | | | | | | |
| APPV'D | | | | | | | | | | | |
| MFG | | | | | | | | | | | |
| Q.A | | | | | | | | MATERIAL: | | SCALE:1:1 | |
| | | | | | | | | | | | |
| | | | | | | | | | | | |
| | | | | | | | | WEIGHT: | | SHEET 1 OF 1 | |

6

5

4

3

2

1