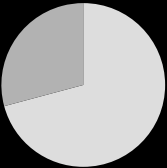


Big Fashion Sales Dashboard

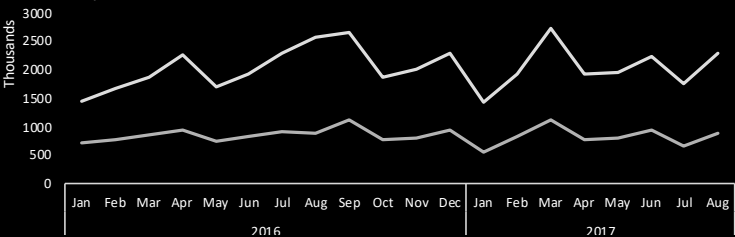
Fashions Direct Next Look All Chains

Next Look
\$16,820,984
29%

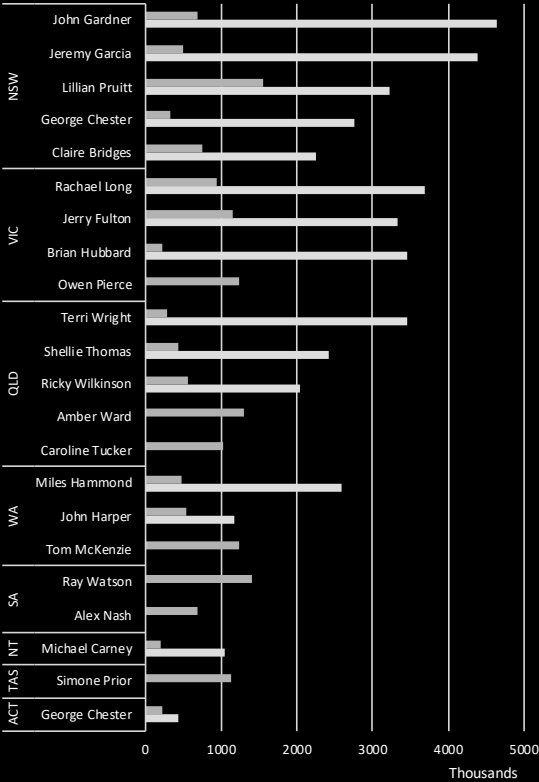


Fashions Direct
\$40,844,767
71%

Sales by Chain



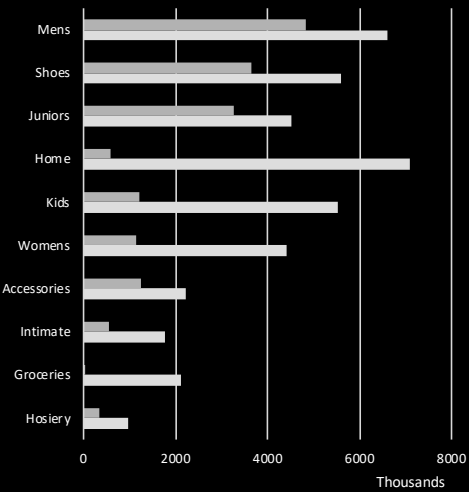
Sales by Manager



Sales Total and Trends by State

Sate	All Chains	All Chains Trend	Next Look	Fashion Direct
ACT	\$ 639,172			
NSW	\$ 21,060,623			
NT	\$ 1,245,460			
QLD	\$ 11,484,786			
SA	\$ 2,108,606			
TAS	\$ 1,124,208			
VIC	\$ 14,020,581			
WA	\$ 5,982,315			

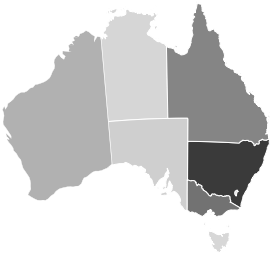
Sales by Category



- ACT
- NSW
- NT
- QLD
- SA
- TAS
- VIC
- WA

Category

- Accessories
- Groceries
- Home
- Hosiery
- Intimate
- Juniors
- Kids
- Mens
- Shoes
- Womens



Total
2106062253
6391715

Powered by Bing
© Australian Bureau of Statistics