

```

graph LR
    A[Total Employees Analysis] --> B[Salary Analysis]
    B --> C[Performance Analysis]
  
```

The diagram illustrates a three-step process flow. It begins with a dark blue arrow pointing right, labeled "Total Employees Analysis". This is followed by a light blue arrow pointing right, labeled "Salary Analysis". The final step is another light blue arrow pointing right, labeled "Performance Analysis".

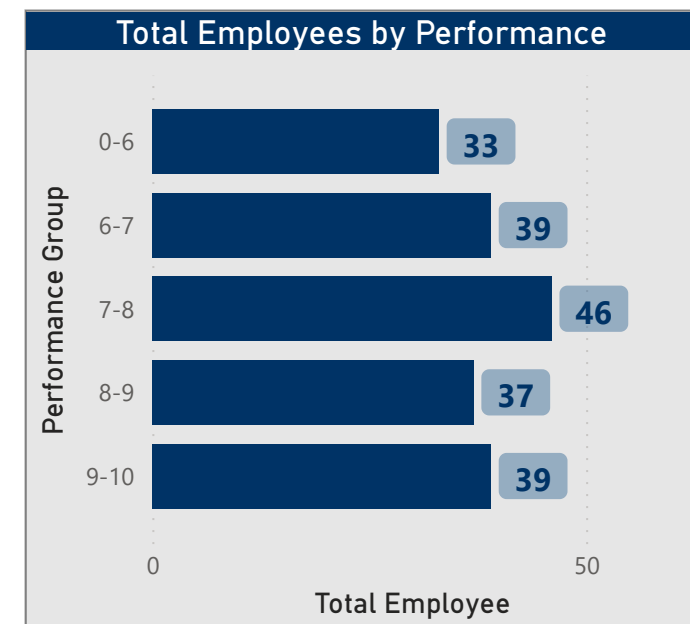
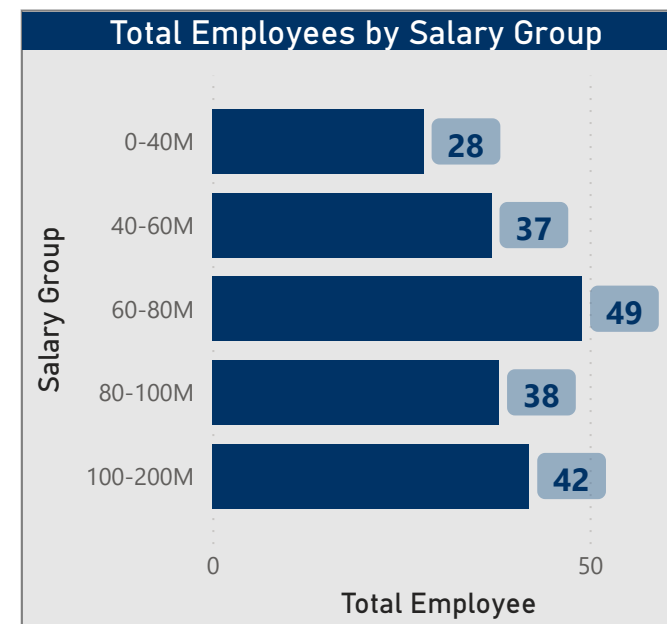
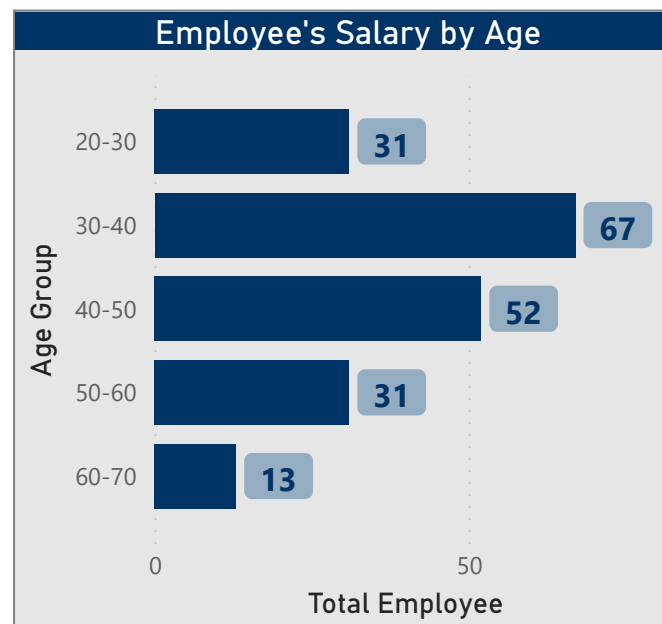
Employees



Age Average

Average Salary

Average Performance



Employee's name	Department	Position	State	Gender	Age	Average Salary		Average Performance
Adell Saada	Software Engineering	Engineer II	Texas, Estados Unidos	Female	31	<div><div></div></div>	\$88.650	9,9
Alexandra Kirill	Production	Technician II	Texas, Estados Unidos	Female	47	<div><div></div></div>	\$78.153	8,4
Allison Lydon	Software Engineering	Engineer I	California, Estados Unidos	Female	42	<div><div></div></div>	\$88.200	7,9
Amy Dunn	Admin Offices	Manager	Texas, Estados Unidos	Female	43	<div><div></div></div>	\$68.400	7,4
Amy Foster-Baker	Admin Offices	Manager	Texas, Estados Unidos	Female	48	<div><div></div></div>	\$62.910	9,4
Anita Shepard	Information Technology	Engineer I	Texas, Estados Unidos	Female	36	<div><div></div></div>	\$83.520	8,2
Ann Daniele	Information Technology	Engineer II	Texas, Estados Unidos	Female	65	<div><div></div></div>	\$97.380	8,8
April Evensen	Production	Technician I	California, Estados Unidos	Female	28	<div><div></div></div>	\$32.400	8,3
Ashley Rose	Production	Technician II	Texas, Estados Unidos	Female	43	<div><div></div></div>	\$61.200	5,3
Barbara Gaul	Admin Offices	Administrative II	California, Estados Unidos	Female	54	<div><div></div></div>	\$54.500	6,9
Barbara Sutwell	Production	Technician II	California, Estados Unidos	Female	49	<div><div></div></div>	\$74.430	9,0
Bianca Roehrich	Information Technology	Engineer II	Massachusetts, Estados Unidos	Female	44	<div><div></div></div>	\$105.300	7,9
Bonalyn Boutwell	Admin Offices	Manager	California, Estados Unidos	Female	50	<div><div></div></div>	\$63.100	9,1
Total							\$74.722	7,6



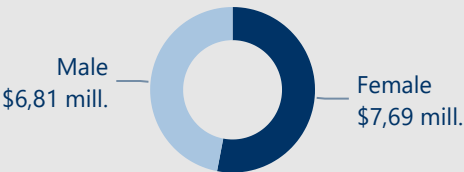


SKU-DON HUMAN RESOURCE REPORT

- Total Employees Analysis
- Salary Analysis
- Performance Analysis

194

Employees

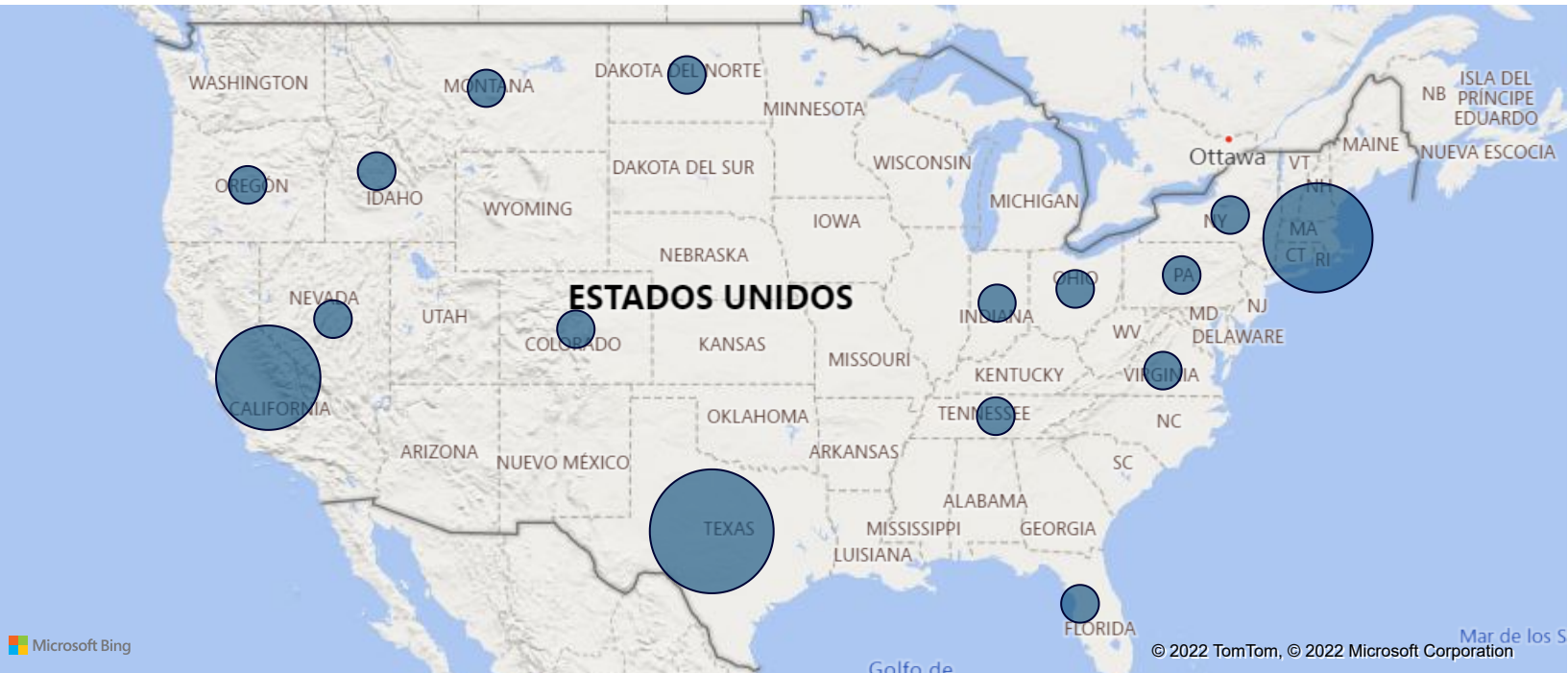


\$14 mill.

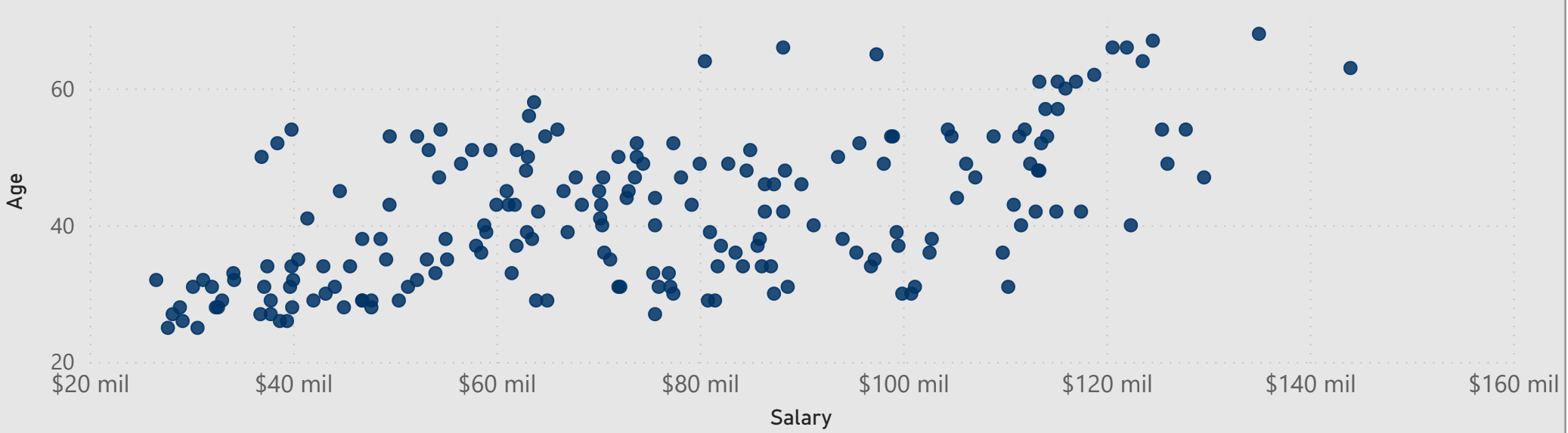
Total Salary

\$75 mil

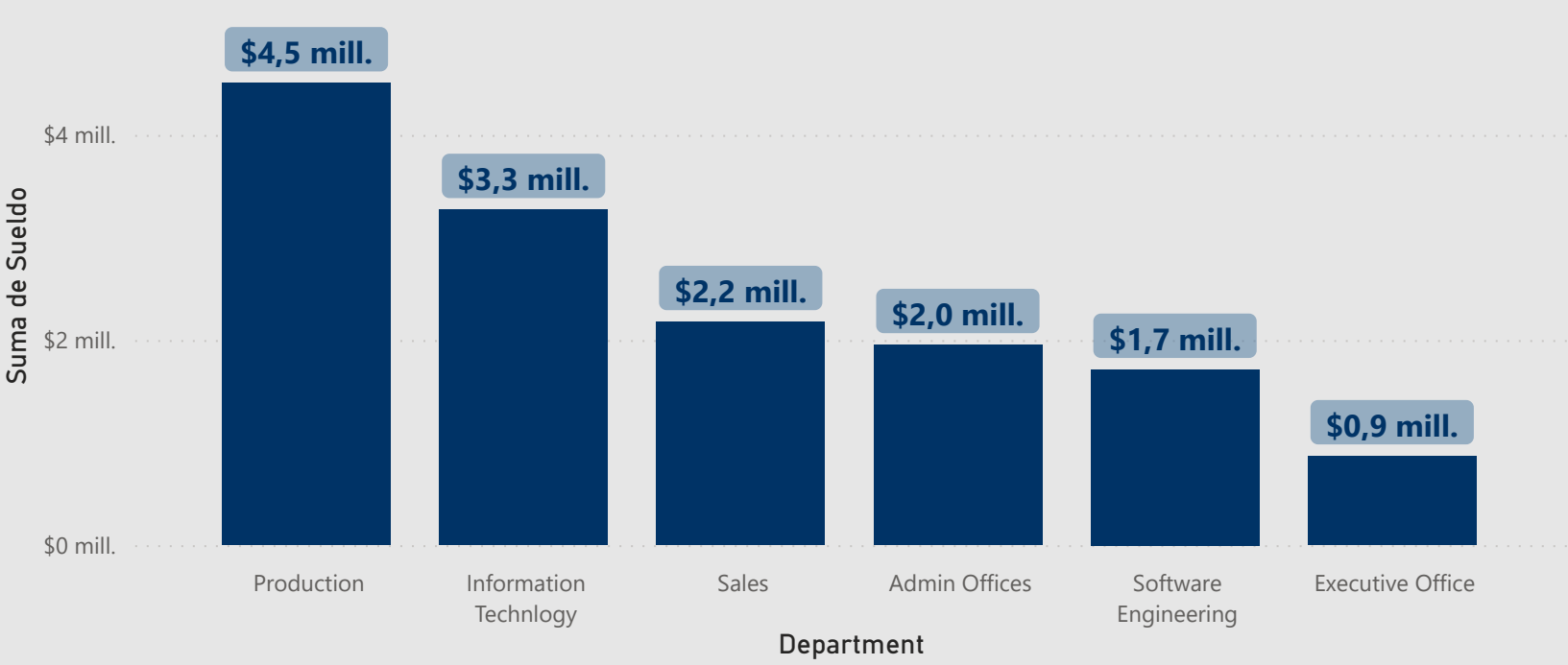
Average Salary



Employee Salary Analysis By Age



Total Salary per Department



Employee's name	Department	Position	State	Gender	Age	Average Salary	Average Performance
Adell Saada	Software Engineering	Engineer II	Texas, Estados Unidos	Female	31	\$88.650	9,9
Alexandra Kirill	Production	Technician II	Texas, Estados Unidos	Female	47	\$78.153	8,4
Allison Lydon	Software Engineering	Engineer I	California, Estados Unidos	Female	42	\$88.200	7,9
Amy Dunn	Admin Offices	Manager	Texas, Estados Unidos	Female	43	\$68.400	7,4
Amy Foster-Baker	Admin Offices	Manager	Texas, Estados Unidos	Female	48	\$62.910	9,4
Anita Shepard	Information Technology	Engineer I	Texas, Estados Unidos	Female	36	\$83.520	8,2
Ann Daniele	Information Technology	Engineer II	Texas, Estados Unidos	Female	65	\$97.380	8,8
April Evensen	Production	Technician I	California, Estados Unidos	Female	28	\$32.400	8,3
Ashley Rose	Production	Technician II	Texas, Estados Unidos	Female	43	\$61.200	5,3
Barbara Gaul	Admin Offices	Administrative II	California, Estados Unidos	Female	54	\$54.500	6,9
Barbara Sutwell	Production	Technician II	California, Estados Unidos	Female	49	\$74.430	9,0
Bianca Roehrich	Information Technology	Engineer II	Massachusetts, Estados Unidos	Female	44	\$105.300	7,9
Bonalyn Boutwell	Admin Offices	Manager	California, Estados Unidos	Female	50	\$63.100	9,1
Total						\$74.722	7,6

