

BANK LOAN REPORT | SUMMARY



Summary

Overview

Details

STATE

All

GRADE

All

PURPOSE

All

Total Loan Applications

38.6K

MTD

4.3K

MoM

6.9%

Total Funded Amount

\$435.8M

MTD

\$54.0M

MoM

13.0%

Total Amount Received

\$473.1M

MTD

\$58.1M

MoM

15.8%

Average Interest Rate

12.0%

MTD

12.4%

MoM

3.5%

Average Interest Rate

13.3%

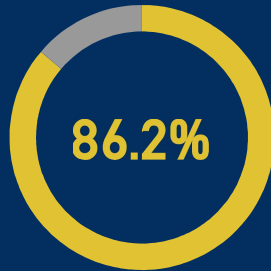
MTD

13.7%

MoM

2.7%

GOOD LOAN ISSUED



Good Loan Application

33K

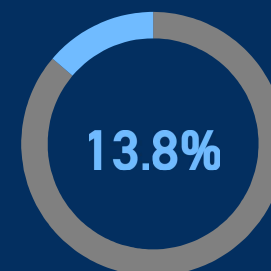
Good Loan Funded Amount

\$370.2M

Good Loan Recieved Amount

\$435.8M

BAD LOAN ISSUED



Bad Loan Application

5K

Bad Loan Funded Amount

\$65.5M

Bad Loan Recieved Amount

\$37.3M

LOAN STATUS

Loan_Status	Total Loan Applications	Total Funded Amount	Total amount Recieved	MTD Loan Funded	Average Interest Rate	Average Dtl
Current	1098	\$18,866,500	\$24,199,914	\$3,946,625	15.10%	14.72%
Charged Off	5333	\$65,532,225	\$37,284,763	\$8,732,775	13.88%	14.00%
Fully Paid	32145	\$351,358,350	\$411,586,256	\$41,302,025	11.64%	13.17%
Grand Total	38576	\$435,757,075	\$473,070,933	\$53,981,425	12.05%	13.33%



Summary

Overview

Details

SELECT MEASURE

Total Loan Applic... ▾

STATE

All ▾

GRADE

All ▾

GOOD vs BAD

All ▾

BANK LOAN REPORT | OVERVIEW

Total Loan Applications

38.6K

MTD

4.3K

MoM

6.9%

Total Funded Amount

\$435.8M

MTD

\$54.0M

MoM

13.0%

Total Amount Received

\$473.1M

MTD

\$58.1M

MoM

15.8%

Average Interest Rate

12.0%

MTD

12.4%

MoM

3.5%

Average Interest Rate

13.3%

MTD

13.7%

MoM

2.7%

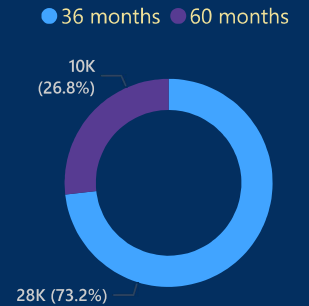
Total Loan Applications by Month



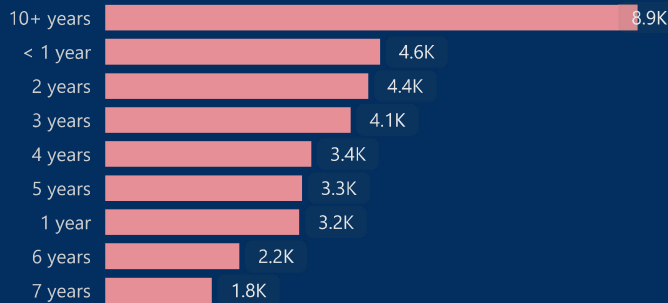
Total Loan Applications by State



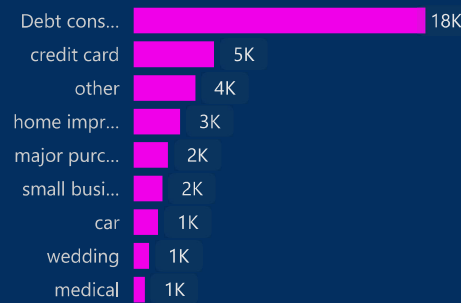
Total Loan Applications by Term




Total Loan Applications by Employee Length



Total Loan Applications by Purpose



Total Loan Applications by Home Ownership



BANK LOAN REPORT | DETAILS



Total Loan Applications

38.6K

MTD

4.3K

MoM

6.9%

Total Funded Amount

\$435.8M

MTD

\$54.0M

MoM

13.0%

Total Amount Received

\$473.1M

MTD

\$58.1M

MoM

15.8%

Average Interest Rate

12.0%

MTD

12.4%

MoM

3.5%

Average Interest Rate

13.3%

MTD

13.7%

MoM

2.7%

Summary

Overview

Details

STATE

All

GRADE

All

GOOD vs BAD

All

id	Purpose	Home Ownership	Grade	Sub Grade	Issue Date	Funded Amount	Int. Rate	Installment	Amount Recieved
989285	Debt consolidation	RENT	G	G1	Monday, October 11, 2021	\$35,000	0.23	981.45	\$58,564
812976	Debt consolidation	MORTGAGE	G	G2	Wednesday, August 11, 2021	\$35,000	0.22	976.24	\$58,480
972576	credit card	MORTGAGE	F	F5	Monday, October 11, 2021	\$35,000	0.22	973.64	\$57,835
874599	Debt consolidation	MORTGAGE	G	G3	Saturday, September 11, 2021	\$35,000	0.23	983.66	\$56,849
768930	small business	MORTGAGE	F	F3	Friday, June 11, 2021	\$35,000	0.21	946.68	\$56,663
674448	Debt consolidation	MORTGAGE	G	G2	Thursday, February 11, 2021	\$35,000	0.20	936.66	\$56,199
914211	Debt consolidation	MORTGAGE	F	F1	Monday, October 11, 2021	\$35,000	0.21	944.71	\$55,907
772157	small business	RENT	G	G1	Friday, June 11, 2021	\$35,000	0.22	968.86	\$55,769
1057770	Debt consolidation	MORTGAGE	E	E5	Saturday, December 11, 2021	\$35,000	0.20	933.14	\$55,139
833224	Debt consolidation	MORTGAGE	F	F2	Wednesday, August 11, 2021	\$35,000	0.21	939.41	\$55,106
698163	home improvement	MORTGAGE	G	G2	Thursday, March 11, 2021	\$35,000	0.20	936.66	\$54,774
762870	Debt consolidation	OWN	E	E4	Tuesday, May 11, 2021	\$35,000	0.19	913.52	\$54,746
768153	home improvement	MORTGAGE	F	F2	Friday, June 11, 2021	\$35,000	0.21	939.41	\$54,715
1057239	Debt consolidation	RENT	E	E3	Saturday, December 11, 2021	\$35,000	0.19	916.03	\$54,427
1034299	credit card	MORTGAGE	E	E3	Saturday, December 11, 2021	\$35,000	0.19	916.03	\$54,287
1008529	Debt consolidation	MORTGAGE	E	E5	Thursday, November 11, 2021	\$35,000	0.20	933.14	\$54,182
733401	credit card	RENT	G	G4	Sunday, April 11, 2021	\$35,000	0.21	951.21	\$54,132