

Sales Report

Selezione a data:

01/09/2013



01/12/2014



118,73 Mi

Soma de Sales

1,13 Mi

Soma de Units Sold

9,21 Mi

Soma de Discounts

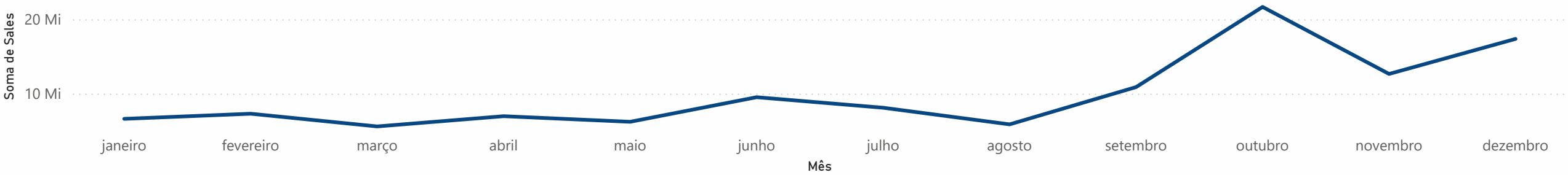
127,93 Mi

Soma de Gross Sales

101,83 Mi

Soma de COGS

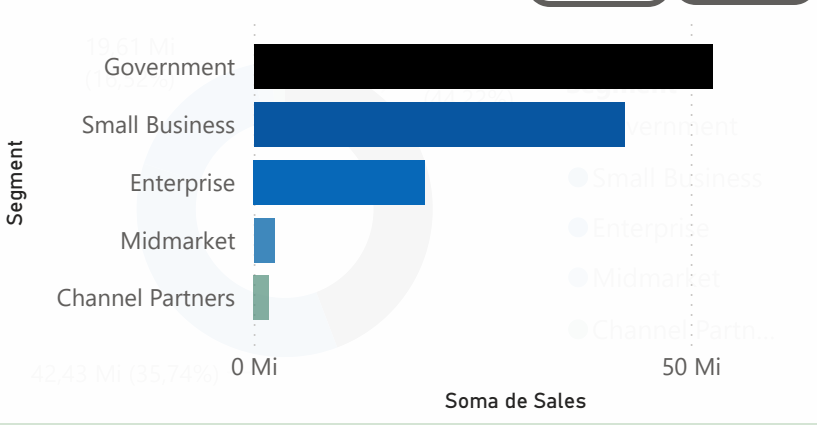
Soma de Sales por Mês



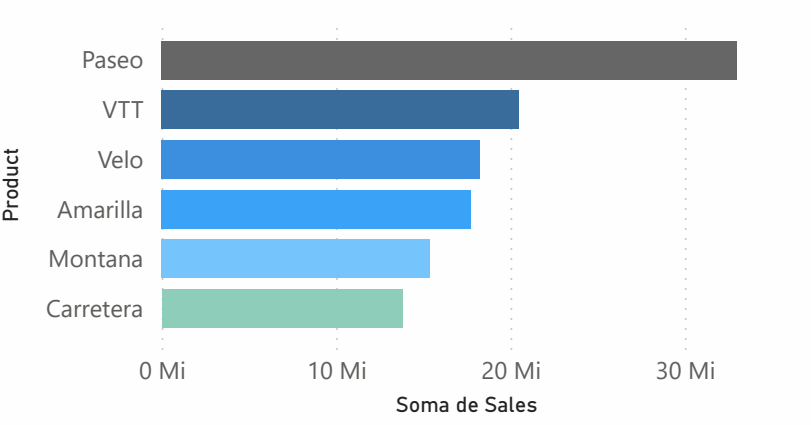
Sales X Segment

Bar Chart

Pie Chart



Sales X Product



Sales X Country

Treemap

Map Cart



Formação Power BI Analyst
Desafio de Projeto

Próxima
Página

Report De Lucro Detalhado

2013

2014

Ano 2014 Country

Soma de Profit
13.015.237,75

2014
13.015.237,75

Canada
2.725.557,11

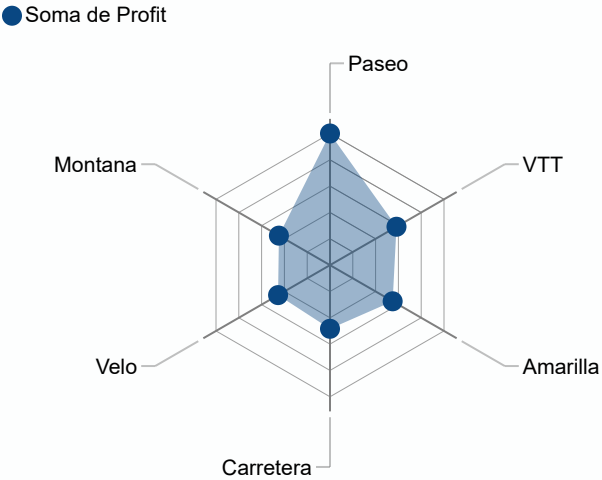
France
2.969.688,61

Germany
2.562.169,35


Mexico
2.314.852,85

United States of Ameri...
2.442.969,84

Soma de Profit por Product



Soma de Profit por Segment



Soma de Profit por Trimestre

