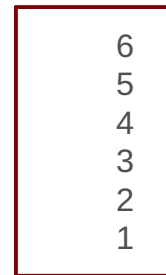


J1  
95501-6669



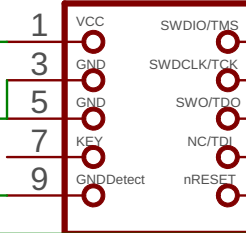
6	VCC	1
5	SWDIO	2
4	RESET	3
3	SWCLK	4
2	GND	5
1	SWO	6

# TAG-CONNECT Pinout

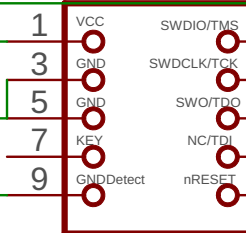


J2

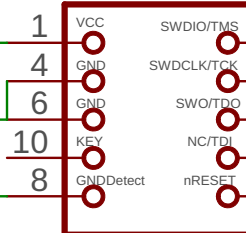
## JTAG1



## JTAG2



## JTAG3



RJ12 connector is reverse mount so pin numbering needs to be reversed