

# TOM WILLEMS

Cognitive Neuroscientist | Data Scientist, PhD

✉ tom.willems@unibe.ch

☎ +41-76-488-69-59

✉ Stadtbachstrasse 38, 3012 Bern

📍 University of Bern, Switzerland

🌐 www.unibe.ch

🐦 @tomwillems

🔗 tom-willems-8a422a137

🆔 0000-0001-9872-0724



## EXPERIENCE

### Post-Doc

Henke Lab, University of Bern

📅 01/2024 - present

📍 Bern, CH

- Focus: brain metabolites that contribute to memory and forgetting

### Short Research Stay

Inria Research Centre

📅 03/2024 - 05/2024

📍 Paris-Saclay, FR

- Models and Inference for Neuroimaging Data (MIND) Group, Prof. Bertrand Thirion
- Focus: across-subject fMRI decoding using self-supervised contrastive learning

### PhD

Henke Lab, University of Bern

📅 10/2018 - 12/2023

📍 Bern, CH

- Grade: insigni cum laude
- Cognitive Neuroscience of Memory and Consciousness
- Focus: memory, natural forgetting, accessibility of memories

### Research Internship

Donders Centre for Cognition

📅 02/2018 - 05/2018

📍 Nijmegen, NL

- Artificial Intelligence Department, Prof. Marcel van Gerven
- Focus: data collection (eye-tracking) and multivariate analysis (decoding of presented patterns)

### Master of Science: Neuroscience

University of Bonn

📅 10/2015 - 02/2018

📍 Bonn, DE

- Grade: insigni cum laude
- Focus: cognitive and clinical neuroscience
- Master Thesis: Effects of social anxiety traits on social decision-making: a behavioural and fMRI-study

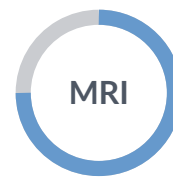
## STRENGTHS

Data Analysis

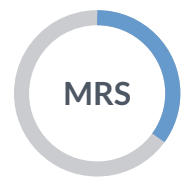
Writing

Study Design

## NEURO-METHODS



(functional) MRI at 7T

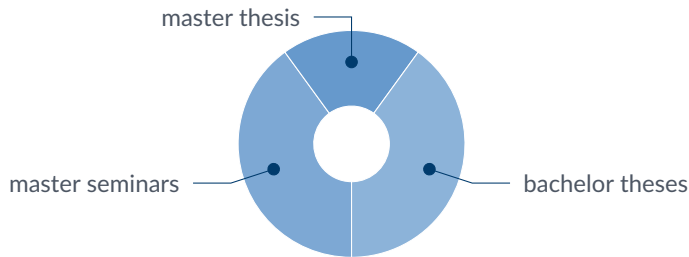


MR Spectroscopy

## RESEARCH

- I am currently involved in a research project that utilizes both functional magnetic resonance imaging as well as magnetic resonance spectroscopy (fMRI and MRS) to investigate human memory. As part of this work, I am receiving training in the application of MRS from Prof. Roland Kreis.
- During my PhD, I used fMRI with a field strength of 7T to investigate human memory and forgetting with high spatial resolution (Piredda et al., 2023; Willems & Henke, 2021). Our findings suggest that early forgetting may reflect a failure of conscious access rather than a loss of the memory itself. The results of this project are currently available as a preprint and accepted for publication at eLife (Willems, Zervas, Rabe, Federspiel, & Henke, 2025).
- For my master thesis, I contributed to data collection and analysis for two fMRI studies investigating social avoidance and guilt (Gädeke et al., 2025; Schultz et al., 2019).

## TEACHING / MENTORING



### Teaching:

- 5 seminars for master level psychology students, on topics such as the hippocampal role in memory processing, neurogenesis in the adult hippocampus, and language and semantics.

### Mentoring:

- 4 bachelor thesis
- 1 master thesis

## REFERENCES

### Prof. Katharina Henke

@ Institute of Psychology

✉ [katharina.henke@unibe.ch](mailto:katharina.henke@unibe.ch)

University of Bern, Fabrikstrasse 8, 3012 Bern, Switzerland

### Prof. Bertrand Thirion

@ Head of science (délégué scientifique) Inria Saclay

✉ [bertrand.thirion@inria.fr](mailto:bertrand.thirion@inria.fr)

Neurospin, CEA Saclay, 91191 Gif sur Yvette, France

### Prof. Roland Kreis

@ Magnetic Resonance in Medicine Group

✉ [roland.kreis@insel.ch](mailto:roland.kreis@insel.ch)

Clinical Neuroscience Bern, Freiburgstrasse 3, 3010 Bern

## LANGUAGES

### English

full professional  
work proficiency



### German

native



### French

limited work proficiency



## PUBLICATIONS

- Gädeke, M., Willems, T., Ahmed, O. S., Weber, B., Hurlemann, R., & Schultz, J. (2025, March). Contributions of insula and superior temporal sulcus to interpersonal guilt and responsibility in social decisions. doi:10.7554/elife.105391.1
- Willems, T., Zervas, K., Rabe, F., Feder-spiel, A., & Henke, K. (2025, June). Neural Traces of Forgotten Memories Persist in Humans and are Behaviorally Relevant. doi:10.1101/2025.06.02.656652
- Piredda, G. F., Caneschi, S., Hilbert, T., Bonanno, G., Joseph, A., Egger, K., ... Rado-jewski, P. (2023). Submillimeter T1 atlas for subject-specific abnormality detection at 7T. *Magnetic Resonance in Med*, 89(4), 1601–1616. doi:10.1002/mrm.29540
- Willems, T., & Henke, K. (2021). Imaging human engrams using 7 Tesla magnetic resonance imaging. *Hippocampus*, 31(12), 1257–1270. doi:10.1002/hipo.23391
- Schultz, J., Willems, T., Gädeke, M., Chakkour, G., Franke, A., Weber, B., & Hurlemann, R. (2019). A human subcortical network underlying social avoidance revealed by risky economic choices. *eLife*, 8, e45249. doi:10.7554/eLife.45249