

HOSPITAL EMERGENCY ROOM DASHBOARD

MONTHLY VIEW

Abr 2024

Month & Year

Abr 2024



Monthly View

Consolidated View

No. of Patients

469



Avg. Wait Time

35.0 Min



Patient Satisfaction Score

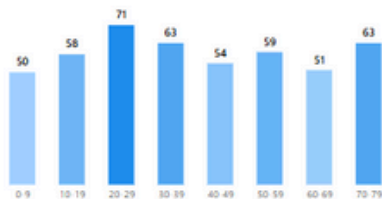
4,63



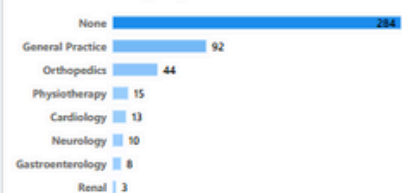
Patient Admission Status

Admission Status	Patients	% of Total
Not Admitted	252	53,73%
Admitted	217	46,27%

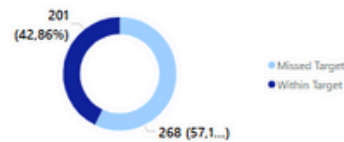
No. of Patients by Age Group



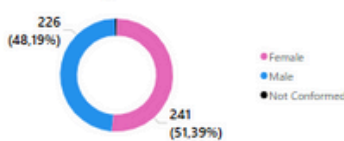
No. of Patients by Department Referral



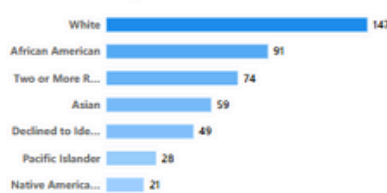
% of Patients Seen Within 30 Min



No. of Patients by Gender



No. of Patients by Race



No. of Patients By Day & Hour

	lun.	mar.	mié.	jue.	vie.	sáb.	dom.
00-02	3	10	2	6	1	5	5
02-04	6	4	4	4	8	7	3
04-06	11	7	7	10	2	4	7
06-08	3	9	5	9	3	3	3
08-10	5	6	6	6	6	11	4
10-12	7	6	4	3	7	4	4
12-14	5	8	5	3	4	5	6
14-16	8	7	7	7	3	4	5
16-18	6	6	5	3	6	5	7
18-20	8	4	4	2	6	6	3
20-22	7	9	3	7	6	3	6
22-00	7	6	7	7	6	7	10

HOSPITAL EMERGENCY ROOM DASHBOARD

CONSOLIDATED VIEW



Monthly View

Consolidated View

No. of Patients

9216



Avg. Wait Time

35.3 Min



Patient Satisfaction Score

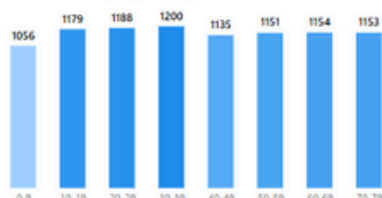
4,99



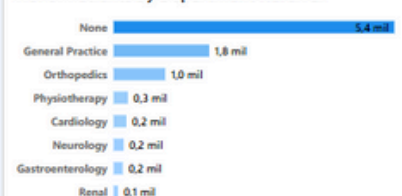
Patient Admission Status

Admission Status	Patients	% of Total
Admitted	4612	50,04%
Not Admitted	4604	49,96%

No. of Patients by Age Group



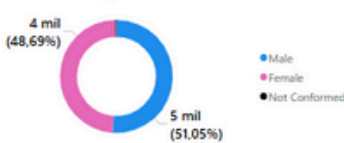
No. of Patients by Department Referral



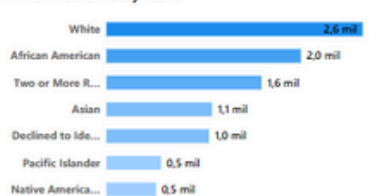
% of Patients Seen Within 30 Min



No. of Patients by Gender



No. of Patients by Race



No. of Patients By Day & Hour

	lun.	mar.	mié.	jue.	vie.	sáb.	dom.
00-02	114	107	102	106	113	118	118
02-04	111	107	104	100	113	128	98
04-06	125	122	104	104	98	114	110
06-08	84	123	111	124	127	102	119
08-10	116	112	107	113	102	124	100
10-12	107	106	98	111	122	109	99
12-14	115	107	117	105	107	123	102
14-16	99	94	117	111	102	110	129
16-18	104	116	102	121	98	99	97
18-20	123	84	94	105	124	113	110
20-22	110	105	97	116	89	110	121
22-00	106	122	107	116	115	127	115