

---

## On this page

---

### ▼ Contents

Typography

Images

Tables

Figures

➤ Forms

➤ Components

## Contents

## Typography

[Documentation](#)

# Display 1

Display 2

Display 3

Display 4

Display 5

Display 6

**Heading 1**

**Heading 2**

**Heading 3**

**Heading 4**

**Heading 5**

**Heading 6**

This is a lead paragraph. It stands out from regular paragraphs.

You can use the mark tag to highlight text.

~~This line of text is meant to be treated as deleted text.~~

~~This line of text is meant to be treated as no longer accurate.~~

This line of text is meant to be treated as an addition to the document.

This line of text will render as underlined.

This line of text is meant to be treated as fine print.

**This line rendered as bold text.**

*This line rendered as italicized text.*

A well-known quote, contained in a blockquote element.

— Someone famous in *Source Title*

This is a list.

It appears completely unstyled.

Structurally, it's still a list.

However, this style only applies to immediate child elements.

Nested lists:

- are unaffected by this style
- will still show a bullet
- and have appropriate left margin

This may still come in handy in some situations.

This is a list item. And another one. But they're displayed inline.

## Images

[Documentation](#)



Responsive image



200x200

## Tables

[Documentation](#)

#	First	Last	Handle
1	Mark	Otto	@mdo
2	Jacob	Thornton	@fat
3	Larry the Bird		@twitter

#	First	Last	Handle
1	Mark	Otto	@mdo
2	Jacob	Thornton	@fat
3	Larry the Bird		@twitter


Class	Heading	Heading
Default	Cell	Cell
Primary	Cell	Cell
Secondary	Cell	Cell
Success	Cell	Cell
Danger	Cell	Cell

Class	Heading	Heading
Warning	Cell	Cell
Info	Cell	Cell
Light	Cell	Cell
Dark	Cell	Cell

#	First	Last	Handle
1	Mark	Otto	@mdo
2	Jacob	Thornton	@fat
3	Larry the Bird		@twitter

## Figures

[Documentation](#)



A caption for the above image.

# Forms

## Overview

[Documentation](#)

Email address

We'll never share your email with anyone else.

Password

☐ Check me out

## Radios buttons

- ☐ Default radio
- ☐ Another radio

Upload

Choose File

No file chosen

☒ Checked switch checkbox input

Example range

Submit

## Disabled forms

[Documentation](#)

Disabled input

Disabled input

Disabled select menu

Disabled select

☐ Can't check this



## Disabled radios buttons

- ☐ Disabled radio
- ☐ Another radio

Upload

Choose File	No file chosen
-------------	----------------

☒ Disabled checked switch checkbox input

Disabled range

## Sizing

[Documentation](#)

Choose File	No file chosen
-------------	----------------

Choose File

No file chosen

## Input group

[Documentation](#)

@

Username

Recipient's username

@example.com

Your vanity URL

https://example.com/users/

\$

.00

With textarea

## Floating labels

[Documentation](#)

## Validation

[Documentation](#)

First name

Looks good!

Last name

Looks good!

Username

Please choose a username.

City

Please provide a valid city.

State

Please select a valid state.

Zip

Please provide a valid zip.

☐ Agree to terms and conditions

You must agree before submitting.

## Components

### Accordion

[Documentation](#)

## Accordion Item #1

**This is the first item's accordion body.** It is hidden by default, until the collapse plugin adds the appropriate classes that we use to style each element. These classes control the overall appearance, as well as the showing and hiding via CSS transitions. You can modify any of this with custom CSS or overriding our default variables. It's also worth noting that just about any HTML can go within the `.accordion-body`, though the transition does limit overflow.

## Accordion Item #2

## Accordion Item #3

## Alerts

[Documentation](#)

A simple primary alert with [an example link](#). Give it a click if you like.

A simple secondary alert with [an example link](#). Give it a click if you like.

A simple success alert with [an example link](#). Give it a click if you like.

A simple danger alert with [an example link](#). Give it a click if you like.

A simple warning alert with **an example link**. Give it a click if you like.

A simple info alert with **an example link**. Give it a click if you like.

A simple light alert with **an example link**. Give it a click if you like.

A simple dark alert with **an example link**. Give it a click if you like.

## Well done!

Aww yeah, you successfully read this important alert message. This example text is going to run a bit longer so that you can see how spacing within an alert works with this kind of content.

Whenever you need to, be sure to use margin utilities to keep things nice and tidy.

## Badge

[Documentation](#)

Example heading **New**

Example heading **New**

Example heading **New**

Example heading **New**

Example heading **New**

Example heading **New**

Example heading **New**

Example heading **New**

Primary Secondary Success Danger Warning Info Light Dark

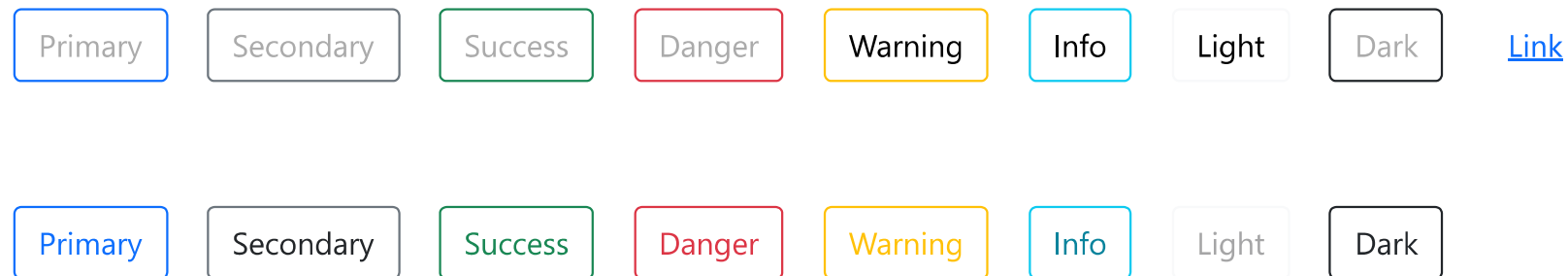
## Breadcrumb

[Documentation](#)

[Home](#) / [Library](#) / Data

## Buttons

[Documentation](#)



Small button

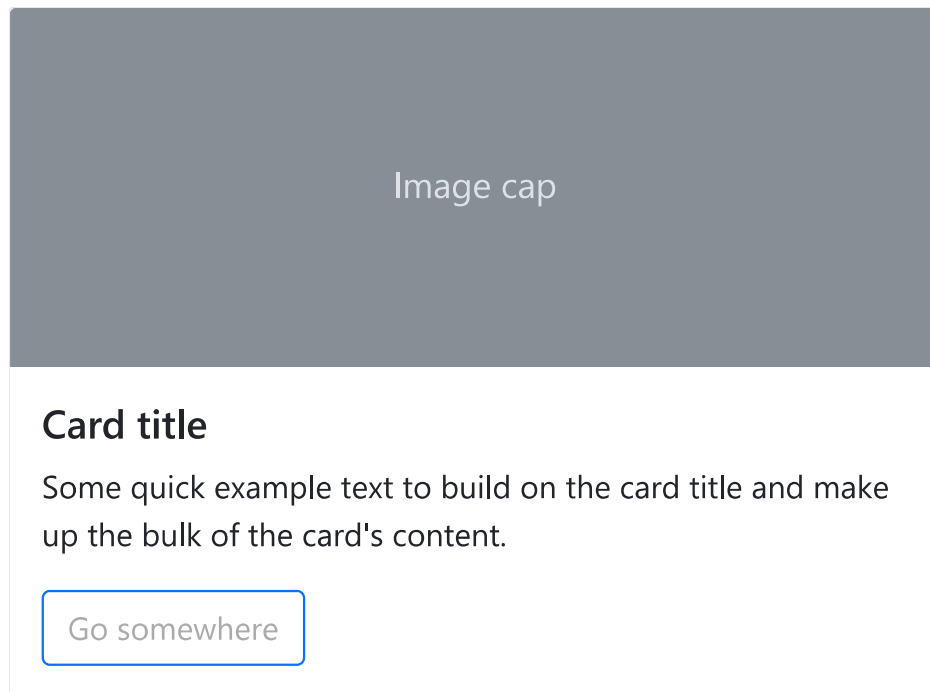
Standard button

Large button

## Button group

[Documentation](#)

## Card

[Documentation](#)

Featured

### Card title

Some quick example text to build on the card title and make up the bulk of the card's content.

[Go somewhere](#)

2 days ago

### Card title

Some quick example text to build on the card title and make up the bulk of the card's content.

An item

A second item

A third item

[Card link](#) [Another link](#)



Image

### Card title

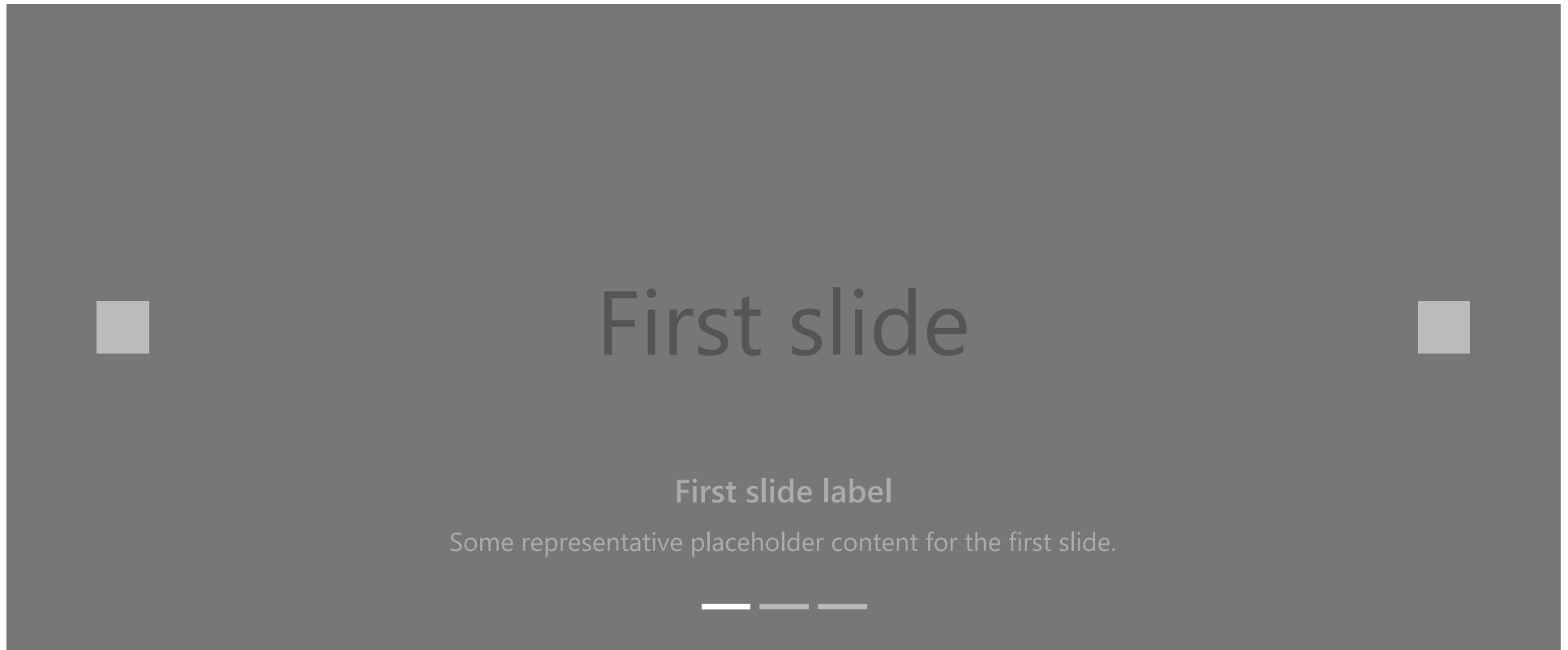
This is a wider card with supporting text below as a natural lead-in to additional content. This content is a little bit longer.

Last updated 3 mins ago

## Carousel

[Documentation](#)





## Dropdowns

[Documentation](#)

Dropdown button

Dropdown button

Dropdown button

Primary

Secondary

Success

Info ▼

Warning ▼

Danger

Dropend button

Dropup button

Dropstart button

End-aligned menu

## List group

[Documentation](#)

A disabled item

A second item

A third item

A fourth item

And a fifth one

An item

A second item

A third item

A fourth item

And a fifth one

A simple default list group item

A simple primary list group item

A simple secondary list group item

A simple success list group item

A simple danger list group item

A simple warning list group item

A simple info list group item

A simple light list group item

A simple dark list group item

## Modal

[Documentation](#)

Launch demo modal

Launch static backdrop modal

Vertically centered scrollable modal

Full screen

## Navs

[Documentation](#)

Active   Link   Link   Disabled

Home   Profile   Contact



**This is some placeholder content the Home tab's associated content.** Clicking another tab will toggle the visibility of this one for the next. The tab JavaScript swaps classes to control the content visibility and styling. You can use it with tabs, pills, and any other `.nav-` powered navigation.

Active   Link   Link   Disabled


## Navbar

[Documentation](#)

## Pagination

[Documentation](#)

## Popovers

[Documentation](#)

## Progress

[Documentation](#)

0%

25%

50%

75%

100%

# Scrollspy

[Documentation](#)

Navbar

First Second Dropdown ▾

## First heading

This is some placeholder content for the scrollspy page. Note that as you scroll down the page, the appropriate navigation link is highlighted. It's repeated throughout the component example. We keep adding some more example copy here to emphasize the scrolling and highlighting.

## Second heading

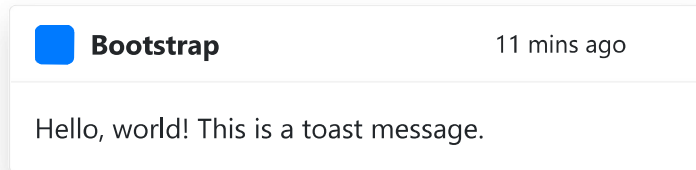
This is some placeholder content for the scrollspy page. Note that as you scroll down the page, the appropriate navigation link is highlighted. It's repeated throughout the component example. We keep adding some more example copy here to emphasize the

# Spinners

[Documentation](#)

## Toasts

[Documentation](#)



## Tooltips

[Documentation](#)

