

Bike Shop Overall Performance

\$24.9M

Total Revenue

\$10M

Total Profit

84K

Quantity Sold

41.97%

Profit Margin

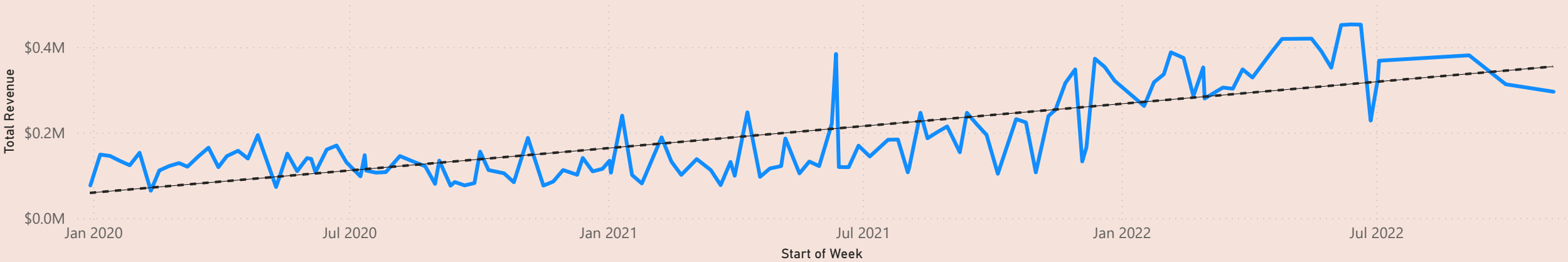
\$1K

Average Order Value

17,416

Total Customers

Weekly Revenue



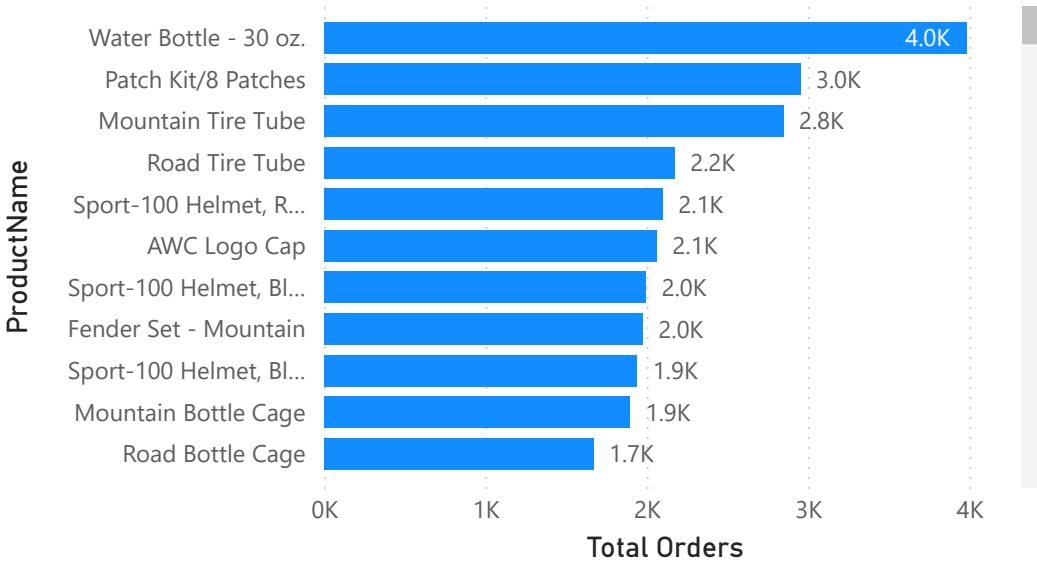
Period-Over-Period Performance

Year	Total Orders	Total Profit	Previous Year Profit	YoY% Profit Change	Total Revenue	Previous Year Revenue	YoY% Revenue Change	YTD Profit	YTD Revenue
<div><div></div>2020</div>	2,630	\$2,601,602			\$6,404,933.6			\$2,601,602	\$6,404,934
January	184	\$235,814			\$585,312.6			\$235,814	\$585,313
February	165	\$212,187			\$532,226.2			\$448,001	\$1,117,539
March	198	\$259,085			\$643,436.1			\$707,085	\$1,760,975
April	204	\$263,031			\$653,364.0			\$970,117	\$2,414,339
May	206	\$266,276			\$659,325.9			\$1,236,392	\$3,073,665
Total	25,164	\$10,457,715	\$3,853,582	171.38%	\$24,914,586.8	\$9,357,801	166.24%	\$3,889,029	\$9,185,449

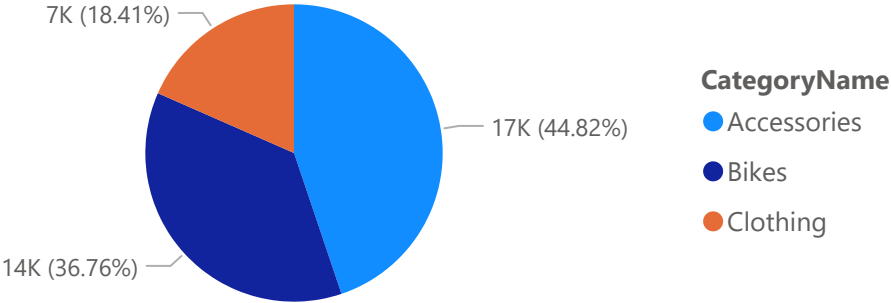
Select Product Metrics

Total Orders	Total Profit	Total Returns	Total Revenue
--------------	--------------	---------------	---------------

Total Orders by ProductName



Total Orders by CategoryName



Total Orders by Country

